Non-accelerated filer

# UNITED STATES SECURITIES AND EXCHANGE COMMISSION

	Washington	, D.C. 20549
	FORM	И 10-K
x ANNUAL REPORT	Γ PURSUANT TO SECTION 13 O	R 15(d) OF THE SECURITIES EXCHANGE ACT OF
	For the fiscal year en	led December 31, 2016
	(	OR .
☐ TRANSITION REI ACT OF 1934	PORT PURSUANT TO SECTION	13 OR 15(d) OF THE SECURITIES EXCHANGE
	For the transition period fro	mto
	Commission Fil	e Number 1-8174
		NCORPORATED as specified in its charter)
De	laware	95-0693330
	ner jurisdiction of n or organization)	(I.R.S. Employer Identification No.)
	venue, Carson, California cipal executive offices)	90745-6209 (Zip code)
	Registrant's telephone number, i	ncluding area code: (310) 513-7200
	Securities registered pursua	nt to Section 12(b) of the Act:
	of each class 01 par value per share	Name of each exchange on which registered  New York Stock Exchange
	-	nt to Section 12(g) of the Act:
		one of class)
Indicate by check mark if the regis	trant is a well-known seasoned issuer, as de	Fined in Rule 405 of the Securities Act. Yes $\Box$ No x
Indicate by check mark if the regis	trant is not required to file reports pursuant	o Section 13 or Section 15(d) of the Act. Yes $\square$ No x
	r for such shorter period that the registrant v	to be filed by Section 13 or 15(d) of the Securities Exchange Act of 1934 was required to file such reports), and (2) has been subject to such filing
be submitted and posted pursuant		posted on its corporate Web site, if any, every Interactive Data File required to this chapter) during the preceding 12 months (or for such shorter period that the
	istrant's knowledge, in definitive proxy or i	of Regulation S-K (§229.405 of this chapter) is not contained herein, and will aformation statements incorporated by reference in Part III of this Form 10-K o
		celerated filer, a non-accelerated filer or a smaller reporting company. See the ng company" in Rule 12b-2 of the Exchange Act.
Large accelerated filer $\Box$		Accelerated filer x

Smaller reporting company

The aggregate market value of the voting and non-voting common equity held by non-affiliates computed by reference to the price of which the common equity was last sold, or the average bid and asked price of such common equity, as of the last business day of the registrant's most recently completed second fiscal quarter ended July 2, 2016 was \$219 million.
The number of shares of common stock outstanding on February 21, 2017 was 11,195,101.

Indicate by check mark whether the registrant is a shell company (as defined in Rule 12b-2 of the Exchange Act). Yes  $\Box$  No x

# DOCUMENTS INCORPORATED BY REFERENCE

The	following	documents	are incor	norated	by reference:
THE	ionowing	documents	are micor	poraicu	Dy reference.

(a) Proxy Statement for the 2017 Annual Meeting of Shareholders (the "2017 Proxy Statement"), incorporated partially in Part III hereof.

**Signatures** 

# DUCOMMUN INCORPORATED AND SUBSIDIARIES

		Page
	PART I	
	Forward-Looking Statements and Risk Factors	<u>3</u>
Item 1.	<u>Business</u>	<u>4</u>
Item 1A.	Risk Factors	<u>9</u>
Item 1B.	Unresolved Staff Comments	<u>19</u>
Item 2.	<u>Properties</u>	<u>19</u>
Item 3.	<u>Legal Proceedings</u>	<u>19</u>
Item 4.	Mine Safety Disclosures	<u>19</u>
	PART II	
Item 5.	Market for the Registrant's Common Equity, Related Stockholder Matters and Issuer Purchases of Equity Securities	<u>20</u>
Item 6.	Selected Financial Data	<u>22</u>
Item 7.	Management's Discussion and Analysis of Financial Condition and Results of Operations	<u>23</u>
Item 7A.	Quantitative and Qualitative Disclosures About Market Risk	<u>43</u>
Item 8.	Financial Statements and Supplementary Data	<u>43</u>
Item 9.	Changes in and Disagreements With Accountants on Accounting and Financial Disclosures	<u>43</u>
Item 9A.	Controls and Procedures	<u>43</u>
Item 9B.	Other Information	<u>45</u>
	PART III	
Item 10.	Directors, Executive Officers and Corporate Governance	<u>46</u>
Item 11.	Executive Compensation	<u>46</u>
Item 12.	Security Ownership of Certain Beneficial Owners and Management and Related Stockholder Matters	<u>46</u>
Item 13.	Certain Relationships and Related Transactions, and Director Independence	<u>47</u>
Item 14.	Principal Accountant Fees and Services	<u>47</u>
	PART IV	
Item 15.	Exhibits and Financial Statement Schedules	<u>48</u>
Item 16.	Form 10-K Summary	<u>86</u>

<u>86</u>

#### FORWARD-LOOKING STATEMENTS AND RISK FACTORS

This Annual Report on Form 10-K ("Form 10-K") contains forward-looking statements within the meaning of Section 27A of the Securities Act of 1933, Section 21E of the Securities Exchange Act of 1934 and the Private Securities Litigation Reform Act of 1995. Forward-looking statements may be preceded by, followed by or include the words "believe," "expect," "anticipate," "intend," "plan," "estimate" or similar expressions. These statements are based on the beliefs and assumptions of our management. Generally, forward-looking statements include information concerning our possible or assumed future actions, events or results of operations. Forward-looking statements specifically include, without limitation, the information in this Form 10-K regarding: future sales, earnings, cash flow, uses of cash and other measures of financial performance, projections or expectations for future operations, our plans with respect to completed acquisitions, future acquisitions and dispositions and expected business opportunities that may be available to us.

Although we believe that the expectations reflected in the forward-looking statements are based on reasonable assumptions, these forward-looking statements are subject to numerous factors, risks and uncertainties that could cause actual outcomes and results to be materially different from those projected. We cannot guarantee future results, performance or achievements. Moreover, neither we nor any other person assumes responsibility for the accuracy and completeness of the forward-looking statements. All written and oral forward-looking statements made in connection with this Form 10-K that are attributable to us or persons acting on our behalf are expressly qualified in their entirety by "Risk Factors" contained within Part I, Item 1A of this Form 10-K and other cautionary statements included herein. We are under no duty to update any of the forward-looking statements after the date of this Form 10-K to conform such statements to actual results or to changes in our expectations.

The information in this Form 10-K is not a complete description of our business. There can be no assurance that other factors will not affect the accuracy of these forward-looking statements or that our actual results will not differ materially from the results anticipated in such forward-looking statements. While it is impossible to identify all such factors, factors that could cause actual results to differ materially from those estimated by us include, but are not limited to, those factors or conditions described under Risk Factors contained within Part I, Item 1A of this Form 10-K and the following:

- our ability to manage and otherwise comply with our covenants with respect to our outstanding indebtedness;
- our ability to service our indebtedness;
- the cyclicality of our end-use markets and the level of new commercial and military aircraft orders;
- industry and customer concentration;
- production rates for various commercial and military aircraft programs;
- the level of U.S. Government defense spending, including the impact of sequestration;
- compliance with applicable regulatory requirements and changes in regulatory requirements, including regulatory requirements applicable to government contracts and sub-contracts;
- further consolidation of customers and suppliers in our markets;
- product performance and delivery;
- start-up costs, manufacturing inefficiencies and possible overruns on contracts;
- increased design, product development, manufacturing, supply chain and other risks and uncertainties associated with our growth strategy to become a Tier 2 supplier of higher-level assemblies;
- our ability to manage the risks associated with international operations and sales;
- possible additional goodwill and other asset impairments;
- economic and geopolitical developments and conditions;
- unfavorable developments in the global credit markets;
- our ability to operate within highly competitive markets;
- technology changes and evolving industry and regulatory standards;
- the risk of environmental liabilities; and
- litigation with respect to us.

We caution the reader that undue reliance should not be placed on any forward-looking statements, which speak only as of the date of this Form 10-K. We do not undertake any duty or responsibility to update any of these forward-looking statements to reflect events or circumstances after the date of this Form 10-K or to reflect actual outcomes.

#### PART I

#### **ITEM 1. BUSINESS**

#### **GENERAL**

Ducommun Incorporated ("Ducommun," "the Company," "we," "us" or "our") is a leading global provider of engineering and manufacturing services for high-performance products and high-cost-of failure applications used primarily in the aerospace and defense ("A&D"), industrial, medical and other industries (collectively, "Industrial"). Ducommun differentiates itself as a full-service solution-based provider, offering a wide range of value-added products and services in our primary businesses of electronics, structures, and integrated solutions. We operate through two primary business segments: Electronic Systems and Structural Systems. We are the successor to a business that was founded in California in 1849 and reincorporated in Delaware in 1970.

#### **ACQUISITIONS**

Acquisitions have been an important element of our growth strategy. We have supplemented our organic growth by identifying, acquiring and integrating acquisition opportunities that result in broader, more sophisticated product and service offerings while diversifying and expanding our customer base and markets.

For example, in June 2011, we acquired all of the outstanding stock of LaBarge Inc. (the "LaBarge Acquisition"), a provider of electronics manufacturing services to aerospace, defense and other diverse markets for \$325.3 million (net of cash acquired and acquisition costs), funded by internally generated cash, senior unsecured notes and a senior secured term loan totaling \$390.0 million. The LaBarge Acquisition positioned us to benefit from customers that are increasingly outsourcing their integrated electronic content on their platforms and consolidating their supplier base to companies with expanded capabilities.

#### PRODUCTS AND SERVICES

#### **Business Segment Information**

We operate through two primary strategic businesses Electronic Systems and Structural Systems, each of which is a reportable segment. The results of operations among our operating segments vary due to differences in competitors, customers, extent of proprietary deliverables and performance. Electronic Systems designs, engineers and manufactures high-reliability electronic and electromechanical products used in worldwide technology-driven markets including A&D and Industrial end-use markets. Electronic Systems' product offerings primarily range from prototype development to complex assemblies as discussed in more detail below. Structural Systems designs, engineers and manufactures large, complex contoured aerostructure components and assemblies and supplies composite and metal bonded structures and assemblies. Structural Systems' products are primarily used on commercial aircraft, military fixed-wing aircraft and military and commercial rotary-wing aircraft.

#### **Electronic Systems**

Electronic Systems has three major product offerings in electronics manufacturing for diverse, high-reliability applications: complex cable assemblies and interconnect systems, printed circuit board assemblies, and higher-level electronic, electromechanical and mechanical assemblies. Components and assemblies are provided principally for domestic and foreign commercial and military fixed-wing aircraft, military and commercial rotary-wing aircraft and space programs. In addition, we provide select industrial high-reliability applications for the industrial automation and medical and other end-use markets. We build custom, high-performance electronics and electromechanical systems. Our products include sophisticated radar enclosures, aircraft avionics racks and shipboard communications and control enclosures, printed circuit board assemblies, cable assemblies, wire harnesses, and interconnect systems and other high-level complex assemblies. Electronic Systems utilizes a highly-integrated production process, including manufacturing, engineering, fabrication, machining, assembly, electronic integration, and related processes. Engineering, technical and program management services, including design, development, and integration and testing of circuit card assemblies and cable assemblies, are provided to a wide range of customers.

In response to customer needs and utilizing our in-depth engineering expertise, Electronic Systems is also considered a leading supplier of engineered products including, illuminated pushbutton switches and panels for aviation and test systems, microwave and millimeter switches and filters for radio frequency systems and test instrumentation, and motors and resolvers for motion control.

Electronic Systems also provides engineering expertise for aerospace system design, development, integration, and testing. We leverage the knowledge base, capabilities, talent, and technologies of this focused capability into direct support of our customers.

#### **Structural Systems**

Structural Systems has three major product offerings to support a global customer base: commercial aircraft, military fixed-wing aircraft, and military and commercial rotary-wing aircraft. Our applications include structural components, structural assemblies and bonded (metal and composite) components. In the structural components products, Structural Systems designs, engineers, and manufactures large complex contoured aluminum, titanium and Inconel® aerostructure components for the aerospace industry. Structural assembly products include winglets, engine components, and fuselage structural panels for aircraft. Metal and composite bonded structures and assemblies products include aircraft wing spoilers, large fuselage skins, rotor blades on rotary-wing aircraft and components, flight control surfaces and engine components. To support these products, Structural Systems maintains advanced machine milling, stretch-forming, hot-forming, metal bonding, composite layup, and chemical milling capabilities and has an extensive engineering capability to support both design and manufacturing.

#### AEROSPACE AND DEFENSE END-USE MARKETS OVERVIEW

Our largest end-use markets are the aerospace and defense markets and our revenues from these markets represented 89% of our total net revenues in 2016. These markets are serviced by suppliers which are stratified, from the lowest value provided to the highest, into four tiers: Tier 3, Tier 2, Tier 1 and original equipment manufacturers ("OEMs"). The OEMs provide the highest value and are also known as prime contractors ("Primes"). We derive a significant portion of our revenues from subcontracts with OEMs. As the prime contractor for various programs and platforms, the OEMs sell to their customers, who may include, depending upon the application, the U.S. Federal Government, foreign, state and local governments, global commercial airline carriers, regional jet carriers and various other customers. The OEMs also sell to global leasing companies that lease commercial aircraft. A significant portion of our revenues is earned from subcontracts with the Primes. Tier 3 suppliers principally provide components or detailed parts. Tier 2 suppliers provide more complex, value-added parts and may also assume more design risk, manufacturing risk, supply chain risk and project management risk than Tier 3 suppliers. Tier 1 suppliers manufacture aircraft sections and purchase assemblies. We currently compete primarily with Tier 2 and Tier 3 suppliers. Our business growth strategy is to differentiate ourselves from competitors by providing more complex assemblies to our customers as a Tier 2 supplier.

### **Commercial Aerospace End-Use Market**

The commercial aerospace end-use market is highly cyclical and is impacted by the level of global air passenger traffic in general, which in turn is influenced by global economic conditions, fleet fuel and maintenance costs and geopolitical developments. Revenues from the commercial aerospace end-use market represented 48% of our total net revenues for 2016.

Passenger traffic growth was estimated at approximately 6% in 2016. Although growth was strong across all major world regions, there continues to be significant variation between regions and airline business models. Airlines operating in the Middle East and Asia Pacific regions, as well as low-cost-carriers globally, are currently leading passenger growth.

In addition, airline financial performance also plays a role in the demand for new capacity. Airlines continue to focus on increasing revenues through alliances, partnerships, new marketing initiatives, and effective leveraging of ancillary services and related revenues. Airlines are also relentlessly focusing on reducing costs by renewing fleets to leverage more efficient airplanes and in 2016, continued to benefit significantly from lower fuel costs. As a result, market acceptance is growing for these types of more fuel efficient aircraft from The Boeing Company ("Boeing") and Airbus Group, formerly known as the European Aeronautic, Defense & Space Company ("EADS"), through their wholly owned subsidiary Airbus ("Airbus").

Further, the availability of internal or external funding impacts commercial aircraft build rates. Failure of our customers to obtain financing may result in cancellation or deferral of orders.

The long-term outlook for the industry continues to remain positive due to the fundamental drivers of air travel growth: economic growth and the increasing propensity to travel due to increased trade, globalization, and improved airline services driven by liberalization of air traffic rights between countries. Boeing's 20 year forecast projections in their 2016 Annual Report on Form 10-K filed with the Securities and Exchange Commission (the "SEC") estimate a long-term average growth rate of almost 5% per year for passenger traffic and more than 4% per year for cargo traffic. This is based on long term global economic growth projections of almost 3% average annual gross domestic product ("GDP") growth. We believe we are well positioned given our product capabilities to participate in the steady projected growth rate for commercial air traffic and build rates for large commercial aircraft for the airframe manufacturing industry.

#### **Defense End-Use Market**

Our defense end-use market includes products used in military and space, including technologies and structures applications. The defense end-use market is highly cyclical and is impacted by the level of government defense spending. Government defense spending is impacted by national defense policies and priorities, political climates, fiscal budgetary constraints, U.S. Federal budget deficits, projected economic growth and the level of global military or security threats, or other conflicts. Revenues from the military and space end-use market in 2016 represented 41% of our total net revenues during 2016.

The new U.S. administration and key members of the 115th Congress have expressed a general desire to reverse the effects of the budgetary reductions of the past several years. However, the Budget Control Act of 2011 ("2011 Act"), which mandated limits on U.S. government discretionary spending, remains in effect through the 2021 government fiscal year causing budget uncertainty and continue risk of future sequestration cuts.

In addition, there continues to be uncertainty related to program-level appropriations for the U.S. Department of Defense ("U.S. DoD") and other government agencies within the overall budgetary framework described above. Future budget cuts or investment priority changes could result in reductions, cancellations and/or delays of existing contracts or programs. Any of these events could have a material effect on the results of our operations, financial position and/or cash flows.

In addition to the risks described above, if Congress is unable to pass appropriations bills in a timely manner, a government shutdown could occur and the impact may be above and beyond those resulting from budget cuts, sequestration, or program-level appropriations. For example, requirements to furlough employees in the U.S. DoD or other government agencies could result in payment delays, impair our ability to perform work on existing contracts, and/or negatively impact future orders. For additional information related to our revenues from customers whose principal sales are to the U.S. Government and our direct sales to the U.S. Government, see "Risk Factors" contained within Part I, Item 1A of this Annual Report on Form 10-K ("Form 10-K").

#### INDUSTRIAL END-USE MARKETS OVERVIEW

Our industrial, medical and other (collectively, "Industrial") end-use markets are diverse and are impacted by the customers' needs for increasing electronic content and a desire to outsource. Factors expected to impact these markets include capital and industrial goods spending and general economic conditions. Our products are used in heavy industrial manufacturing systems and certain medical applications. Revenues from the Industrial end-use markets were 11% of our total net revenues during 2016.

We believe our business in these markets has stabilized and we are well positioned for these markets.

#### SALES AND MARKETING

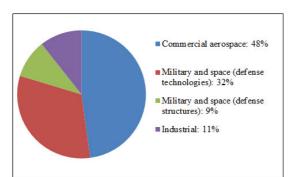
Our commercial revenues are substantially dependent on airframe manufacturers' production rates of new aircraft. Deliveries of new aircraft by airframe manufacturers are dependent on the financial capacity of its customers, primarily airlines and leasing companies, to purchase the aircraft. Thus, revenues from commercial aircraft could be affected as a result of changes in new aircraft orders, or the cancellation or deferral by airlines of purchases of ordered aircraft. Further, our revenues from commercial aircraft programs could be affected by changes in our customers' inventory levels and changes in our customers' aircraft production build rates. In recent years, both major large aircraft manufacturers, Boeing and Airbus, have announced higher build rates due to increases in production of existing programs, including more fully-developed models, and by the introduction of new platforms.

Military components manufactured by us are employed in many of the country's front-line fighters, bombers, rotary-wing aircraft and support aircraft, as well as land and sea-based applications. Our defense business is diversified among a number of military manufacturers and programs. In the space sector, we continue to support various unmanned launch vehicle and satellite programs.

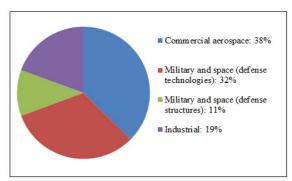
Our sales into the Industrial end-use markets are customer focused in the various markets and driven primarily by their capital spending and manufacturing outsourcing demands.

We continue to broaden and diversify our customer base in the end-use markets we serve by providing innovative product and service solutions through drawing on our core competencies, experience and technical expertise. Net revenues related to military and space (defense technologies and defense structures), commercial aerospace, and Industrial end-use markets in 2016 and 2015 were as follows:

#### 2016 Net Sales of \$550.6 Million



#### 2015 Net Sales of \$666.0 Million



Many of our contracts are fixed price contracts subject to termination at the convenience of the customer (as well as for default). In the event of termination for convenience, the customer generally is required to pay the costs we have incurred and certain other fees through the date of termination. Larger, long-term government subcontracts may have provisions for milestone payments, progress payments or cash advances for purchase of inventory.

Our marketing efforts primarily consist of developing strong, long-term relationships with our customers, which provide the basis for future sales. These close relationships allow us to gain a better insight into each customer's business needs, identify ways to provide greater value to the customer, and allow us to be designed in early in various products and/or high volume products.

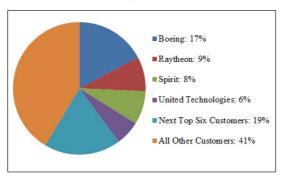
#### **SEASONALITY**

The timing of our revenues is governed by the purchasing patterns of our customers, and, as a result, we may not generate revenues equally during the year. However, no material portion of our business is considered to be seasonal.

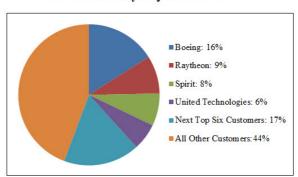
#### **MAJOR CUSTOMERS**

We currently generate the majority of our revenues from the aerospace and defense industries. As a result, we have significant revenues from certain customers. Boeing was greater than ten percent and Raytheon Company ("Raytheon"), Spirit AeroSystems Holdings, Inc. ("Spirit"), and United Technologies Corporation ("United Technologies") each were greater than five percent of our 2016 net revenues. Revenues from our top ten customers, including Boeing, Raytheon, Spirit, and United Technologies, were 59% of total net revenues during 2016. Net revenues by major customer for 2016 and 2015 were as follows:

2016 Net Sales by Major Customer



2015 Net Sales by Major Customer



Net revenues from our customers, except the U.S. Government, are diversified over a number of different military and space, commercial aerospace, industrial, medical and other products. For additional information on revenues from major customers, see Note 17 to our consolidated financial statements included in Part IV, Item 15(a) of this Form 10-K.

#### RESEARCH AND DEVELOPMENT

We perform concurrent engineering with our customers and product development activities under our self-funded programs, as well as under contracts with others. Concurrent engineering and product development activities are performed for commercial, military and space applications.

#### RAW MATERIALS AND COMPONENTS

Raw materials and components used in the manufacturing of our products include aluminum, titanium, steel and carbon fibers, as well as a wide variety of electronic interconnect and circuit card assemblies and components. These raw materials are generally available from a number of suppliers and are generally in adequate supply. However, from time to time, we have experienced increases in lead times for and limited availability of, aluminum, titanium and certain other raw materials and/or components. Moreover, certain components, supplies and raw materials for our operations are purchased from single source suppliers and occasionally, directed by our customers. In such instances, we strive to develop alternative sources and design modifications to minimize the potential for business interruptions.

#### COMPETITION

The markets we serve are highly competitive, and our products and services are affected by varying degrees of competition. We compete worldwide with domestic and international companies in most markets. These companies may have competitive advantages as a result of greater financial resources, economies of scale and bundled products and services that we do not offer. Additional information related to competition is discussed in Risk Factors contained within Part I, Item 1A of this Form 10-K. Our ability to compete depends principally upon the breadth of our technical capabilities, the quality of our goods and services, competitive pricing, product performance, design and engineering capabilities, new product innovation, the ability to solve specific customer needs, and customer relationships.

#### PATENTS AND LICENSES

We have several patents, but we do not believe that our operations are dependent upon any single patent or group of patents. In general, we rely on technical superiority, continual product improvement, exclusive product features, superior lead time, on-time delivery performance, quality, and customer relationships to maintain our competitive advantage.

#### **BACKLOG**

Backlog is subject to delivery delays or program cancellations, which are beyond our control. Backlog is affected by timing differences in the placement of customer orders and tends to be concentrated in certain programs and customers. As a result, trends in our overall level of backlog may not be indicative of trends in our future revenues. Backlog was \$600.3 million at December 31, 2016, compared to \$574.4 million at December 31, 2015. The net increase in backlog was primarily in the military and space end-use markets and commercial aerospace end-use markets, partially offset by a decrease in the industrial end use markets. \$480.2 million of total backlog is expected to be delivered during 2017.

# **ENVIRONMENTAL MATTERS**

Our business, operations and facilities are subject to numerous stringent federal, state and local environmental laws and regulations issued by government agencies, including the Environmental Protection Agency ("EPA"). Among other matters, these regulatory authorities impose requirements that regulate the emission, discharge, generation, management, transport and disposal of hazardous materials, pollutants and contaminants. These regulations govern public and private response actions to hazardous or regulated substances that threaten to release, or have been released to the environment, and they require us to obtain and maintain licenses and permits in connection with our operations. We may also be required to investigate and remediate the effects of the release or disposal of materials at sites associated with past and present operations. Additionally, this extensive regulatory framework imposes significant compliance burdens and risks on us. We anticipate that capital expenditures will continue to be required for the foreseeable future to upgrade and maintain our environmental compliance efforts, however, we do not expect such expenditures to be material in 2017 and the foreseeable future.

Structural Systems has been directed by California environmental agencies to investigate and take corrective action for groundwater contamination at its facilities located in Adelanto (a.k.a., El Mirage) and Monrovia, California. Based on currently available information, we have accrued \$1.5 million for our estimated liabilities related to these sites. For further information, see Note 16 in the accompanying notes to consolidated financial statements included in Part IV, Item 15(a) of this Form 10-K. In addition, see Risk Factors contained within Part I, Item 1A of this Form 10-K for certain risks related to environmental matters.

#### **EMPLOYEES**

As of December 31, 2016, we employed 2,700 people, of which 400 are subject to collective bargaining agreements expiring in June 2018 and January 2019. We believe our relations with our employees are good. See Risk Factors contained within Part I, Item 1A of this Form 10-K for additional information regarding certain risks related to our employees.

#### AVAILABLE INFORMATION

General information about us can be obtained from our website address at <a href="www.ducommun.com">www.ducommun.com</a>. Our Annual Reports on Form 10-K, Quarterly Reports on Form 10-Q, Current Reports on Form 8-K, and amendments to those reports, if any, are available free of charge on our website as soon as reasonably practicable after they are filed with or furnished to the SEC. Information included in our website is not incorporated by reference in this Annual Report on Form 10-K. The SEC also maintains a website at <a href="www.sec.gov">www.sec.gov</a> that contains reports, proxy statements and other information regarding SEC registrants, including our company.

#### ITEM 1A. RISK FACTORS

Our business, financial condition, results of operations and cash flows may be affected by known and unknown risks, uncertainties and other factors. We have summarized below the significant, known material risks to our business. Additional risk factors not currently known to us or that we currently believe are immaterial may also impair our business, financial condition, results of operations and cash flows. Any of these risks, uncertainties and other factors could cause our future financial results to differ materially from recent financial results or from currently anticipated future financial results. The risk factors below should be considered together with the information included elsewhere in this Annual Report on Form 10-K ("Form 10-K") as well as other required filings by us to the SEC.

#### RISKS RELATED TO OUR CAPITAL STRUCTURE

Our indebtedness could limit our financing options, adversely affect our financial condition, and prevent us from fulfilling our debt obligations.

In July 2015, we completed the refinancing of our existing debt by entering into a new credit facility to replace the existing credit facilities. The new credit facility consists of a \$275.0 million senior secured term loan, which matures on June 26, 2020 ("Term Loan"), and a \$200.0 million senior secured revolving credit facility ("Revolving Credit Facility"), which matures on June 26, 2020 (collectively, the "Credit Facilities").

At December 31, 2016, we had \$170.0 million of outstanding long-term debt under the Term Loan. The debt was the direct result of our LaBarge Acquisition. There are no further required payments under the Credit Facilities until June 2020.

Our ability to complete a debt refinancing in the future may be limited, as discussed below in this risk factor. We may have to undertake alternative financing plans, such as selling assets; reducing or delaying scheduled expansions and/or capital investments; or seeking various forms of capital. Our ability to complete alternative financing plans may be affected by circumstances and economic events outside of our control. We cannot ensure that we would be able to refinance our debt or enter into alternative financing plans in adequate amounts on commercially reasonable terms, terms acceptable to us or at all, or that such plans guarantee that we would be able to meet our debt obligations.

# Our level of debt could:

- limit our ability to obtain additional financing to fund future working capital, capital expenditures, investments or acquisitions or other general corporate requirements;
- require a substantial portion of our cash flows to be dedicated to debt service payments instead of other purposes, thereby reducing the amount of cash flows available for working capital, capital expenditures, investments or acquisitions or other general corporate purposes;
- increase our vulnerability to adverse changes in general economic, industry and competitive conditions;
- place us at a disadvantage compared to other, less leveraged competitors;
- expose us to the risk of increased borrowing costs and higher interest rates as approximately one half of our borrowings under our Credit Facilities bear interest at variable rates, which could further adversely impact our cash flows;
- limit our flexibility to plan for and react to changes in our business and the industry in which we compete;
- restrict us from making strategic acquisitions or causing us to make non-strategic divestitures;

- expose us to risk of rating agency downgrades and unfavorable changes in the global credit markets; and
- make it more difficult for us to satisfy our obligations with respect to the Credit Facilities and our other debt.

The occurrence of any one of these events could have an adverse effect on our business, financial condition, results of operations and ability to satisfy our obligations in respect of our outstanding debt.

#### We require a considerable amount of cash to service our indebtedness.

Our ability to make payments on our debt in the future and to fund planned capital expenditures and working capital needs, will depend upon our ability to generate significant cash in the future. Our ability to generate cash is subject to economic, financial, competitive, legislative, regulatory and other factors that may be beyond our control.

The Credit Facilities bear interest, at our option, at a rate equal to either (i) the Eurodollar Rate (defined as a London Interbank Offered Rate ["LIBOR"]) plus an applicable margin ranging from 1.50% to 2.75% per year or (ii) the Base Rate (defined as the highest of [a] Federal Funds Rate plus 0.50%, [b] Bank of America's prime rate, and [c] the Eurodollar Rate plus 1.00%) plus an applicable margin ranging from 0.50% to 1.75% per year, in each case based upon the consolidated total net adjusted leverage ratio, typically payable quarterly. In October 2015, we entered into interest rate cap hedges designated as cash flow hedges, with maturity dates of June 2020 and notional value in aggregate, totaling \$135.0 million. At December 31, 2016, the outstanding balance on the Credit Facilities was \$170.0 million with an average interest rate of 3.25%. Should interest rates increase significantly, even though \$135.0 million of our debt was hedged, our debt service cost will increase. Any inability to generate sufficient cash flow could have a material adverse effect on our financial condition or results of operations.

While we expect to meet all of our financial obligations, we cannot ensure that our business will generate sufficient cash flow from operations in an amount sufficient to enable us to pay our debt or to fund our other liquidity needs.

#### We require a considerable amount of cash to fund our anticipated voluntary principal prepayments on our Credit Facilities.

Our ability to continue to reduce the debt outstanding under our Credit Facilities through voluntary principal prepayments will be a contributing factor to our ability to meet the leverage ratio covenant and keeping our interest rate towards the lower end of the interest rate range as defined in the Credit Facilities. Our ability to make such prepayments will depend upon our ability to generate significant cash in the future. We cannot ensure that our business will generate sufficient cash flow from operations to fund any such prepayments.

#### The covenants in the credit agreement to our Credit Facilities impose restrictions that may limit our operating and financial flexibility.

We are required to comply with a leverage covenant as defined in the credit agreement to the Credit Facilities. The leverage covenant is defined as Consolidated Funded Indebtedness less unrestricted cash and cash equivalents in excess of \$10.0 million, divided by consolidated earnings before interest, taxes and depreciation and amortization ("EBITDA"). The leverage covenant decreases over the term of the Credit Facilities, which will require us to lower our outstanding debt or increase our EBITDA in the future. We believe the voluntary prepayments on the Credit Facilities will help reduce our leverage, as defined in the credit agreement.

At December 31, 2016, we were in compliance with the leverage covenant under the Credit Facility. However, there is no assurance that we will continue to be in compliance with the leverage covenant in future periods.

Our credit agreement to the Credit Facilities contains a number of significant restrictions and covenants that limit our ability, among other things, to incur additional indebtedness, to create liens, to make certain payments, investments, to engage in transactions with affiliates, to sell certain assets or enter into mergers.

These covenants could materially and adversely affect our ability to finance our future operations or capital needs. Furthermore, they may restrict our ability to expand, pursue our business strategies and otherwise conduct our business. Our ability to comply with these covenants may be affected by circumstances and events beyond our control, such as prevailing economic conditions and changes in regulations, and we cannot ensure that we will be able to comply with such covenants. These restrictions also limit our ability to obtain future financings to withstand a future downturn in our business or the economy in general.

A breach of any covenant in credit agreement to the Credit Facilities would result in a default under the Credit Facilities agreement. A default, if not waived, could result in acceleration of the debt outstanding under the agreement. A default could permit our lenders to foreclose on any of our assets securing such debt. Even if new financing were available at that time, it

may not be on terms or amounts that are acceptable to us or terms as favorable as our current agreements. If our debt is in default for any reason, our business, results of operations and financial condition could be materially and adversely affected.

The typical trading volume of our common stock may affect an investor's ability to sell significant stock holdings in the future without negatively impacting stock price.

The level of trading activity may vary daily and typically represents only a small percentage of outstanding shares. As a result, a stockholder who sells a significant amount of shares in a short period of time could negatively affect our share price.

#### Our amount of debt may require us to raise additional capital to fund operations.

We may sell additional shares of common stock or other equity securities to raise capital in the future, which could dilute the value of an investor's holdings.

#### RISKS RELATED TO OUR BUSINESS

#### Our end-use markets are cyclical.

We sell our products into aerospace, defense, and industrial end-use markets, which are cyclical and have experienced periodic declines. Our sales are, therefore, unpredictable and tend to fluctuate based on a number of factors, including global economic conditions, geopolitical developments and conditions, and other developments affecting our end-use markets and the customers served. Consequently, results of operations in any period should not be considered indicative of the operating results that may be experienced in any future period.

#### We depend upon a selected base of industries and customers, which subjects us to unique risks which may adversely affect us.

We currently generate a majority of our revenues from customers in the aerospace and defense industry. Our business depends, in part, on the level of new military and commercial aircraft orders. As a result, we have significant sales to certain customers. Sales to the Boeing Company and Spirit AeroSystems Holdings, Inc. comprise the majority of our commercial aerospace end-use market. A significant portion of our net sales in our military and space end-use markets are made under subcontracts with OEMs, under their prime contracts with the U. S. Government. We had significant sales to Raytheon Company in 2016 in our defense technologies end-use market.

Our customers may experience delays in the launch of new products, labor strikes, diminished liquidity or credit unavailability, weak demand for their products, or other difficulties in their business. In addition, sequestration and a shift in government spending priorities have caused and may continue to cause additional uncertainty in the placement of orders.

Our sales to our top ten customers, which represented 59% of our total 2016 net revenues, were diversified over a number of different aerospace and defense and Industrial products. Any significant change in production rates by these customers would have a material effect on our results of operations and cash flows. There is no assurance that our current significant customers will continue to buy products from us at current levels, or that we will retain any or all of our existing customers, or that we will be able to form new relationships with customers upon the loss of one or more of our existing customers. This risk may be further complicated by pricing pressures, intense competition prevalent in our industry and other factors. A significant reduction in sales to any of our major customers, the loss of a major customer, or a default of a major customer on accounts receivable could have a material adverse impact on our financial results.

In addition, we generally make sales under purchase orders and contracts that are subject to cancellation, modification or rescheduling. Changes in the economic environment and the financial condition of the industries we serve could result in customer cancellation of contractual orders or requests for rescheduling. Some of our contracts have specific provisions relating to schedule and performance, and failure to deliver in accordance with such provisions could result in cancellations, modifications, rescheduling and/or penalties, in some cases at the customers' convenience and without prior notice. While we have normally recovered our direct and indirect costs, such cancellations, modifications, or rescheduling that cannot be replaced in a timely fashion, could have a material adverse effect on our financial results.

# A significant portion of our business depends upon U.S. Government defense spending.

We derive a significant portion of our business from customers whose principal sales are to the U.S. Government and from direct sales by us to the U.S. Government. Accordingly, the success of our business depends upon government spending generally or for specific departments or agencies in particular. Such spending, among other factors, is subject to the uncertainties of governmental appropriations and national defense policies and priorities, constraints of the budgetary process,

timing and potential changes in these policies and priorities, and the adoption of new laws or regulations or changes to existing laws or regulations.

These and other factors could cause the government and government agencies, or prime contractors that use us as a subcontractor, to reduce their purchases under existing contracts, to exercise their rights to terminate contracts at-will or to abstain from exercising options to renew contracts, any of which could have a material adverse effect on our business, financial condition and results of operations.

Further, the levels of U.S. Department of Defense ("U.S. DoD") spending in future periods are difficult to predict and are impacted by numerous factors such as the political environment, U.S. foreign policy, macroeconomic conditions and the ability of the U.S. Government to enact relevant legislation such as the authorization and appropriations bills. In addition, significant budgetary delays and constraints have already resulted in reduced spending levels, and additional reductions may be forthcoming. The Budget Control Act ("2011 Act") established limits on U.S. government discretionary spending, including a reduction of defense spending between the 2012 and 2021 U.S. Government fiscal years. Accordingly, long-term uncertainty remains with respect to overall levels of defense spending and it is likely that U.S. Government discretionary spending levels will continue to be subject to pressure.

#### We are subject to extensive regulation and audit by the Defense Contract Audit Agency.

The accuracy and appropriateness of certain costs and expenses used to substantiate our direct and indirect costs for the U.S. Government contracts are subject to extensive regulation and audit by the Defense Contract Audit Agency, an arm of the U.S. DoD. Such audits and reviews could result in adjustments to our contract costs and profitability. However, we cannot ensure the outcome of any future audits and adjustments may be required to reduce net sales or profits upon completion and final negotiation of audits. If any audit or review were to uncover inaccurate costs or improper activities, we could be subject to penalties and sanctions, including termination of contracts, forfeiture of profits, suspension of payments, fines and suspension or prohibition from conducting future business with the U.S. Government. Any such outcome could have a material adverse effect on our financial results.

Contracts with some of our customers, including Federal government contracts, contain provisions which give our customers a variety of rights that are unfavorable to us and the OEMs to whom we provide products and services, including the ability to terminate a contract at any time for convenience.

Contracts with some of our customers, including Federal government contracts, contain provisions and are subject to laws and regulations that provide rights and remedies not typically found in commercial contracts. These provisions may allow our customers to:

- terminate existing contracts, in whole or in part, for convenience, as well as for default, or if funds for contract performance for any subsequent year become unavailable;
- suspend or debar us from doing business with the federal government or with a governmental agency;
- prohibit future procurement awards with a particular agency as a result of a finding of an organizational conflict of interest based upon prior related work performed for the agency that would give a contractor an unfair advantage over competing contractors;
- claim rights in products and systems produced by us; and
- control or prohibit the export of the products and related services we offer.

If the U.S. Government terminates a contract for convenience, the counterparty with whom we have contracted on a subcontract may terminate its contract with us. As a result of any such termination, whether on a direct government contract or subcontract, we may recover only our incurred or committed costs, settlement expenses and profit on work completed prior to the termination. If the U.S. Government terminates a direct contract with us for default, we may not even recover those amounts and instead may be liable for excess costs incurred by the U.S. Government in procuring undelivered items and services from another source. Contracts with foreign governments generally contain similar provisions relating to termination at the convenience of the customer.

In addition, the U.S. Government is typically required to open all programs to competitive bidding and, therefore, may not automatically renew any of its prime contracts. If one or more of our government prime or subcontracts is terminated or canceled, our failure to replace sales generated from such contracts would result in lower sales and have an adverse effect on our business, results of operations and financial condition.

# Further consolidation in the aerospace industry could adversely affect our business and financial results.

The aerospace and defense industry is experiencing significant consolidation, including our customers, competitors and suppliers. Consolidation among our customers may result in delays in the awarding of new contracts and losses of existing business. Consolidation among our competitors may result in larger competitors with greater resources and market share, which could adversely affect our ability to compete successfully. Consolidation among our suppliers may result in fewer sources of supply and increased cost to us.

# Our growth strategy includes evaluating selected acquisitions, which entails certain risks to our business and financial performance.

We have historically achieved a portion of our growth through acquisitions and expect to evaluate selected future acquisitions as part of our strategy for growth. Any acquisition of another business, including the LaBarge Acquisition, entails risks, and it is possible that we will not realize the expected benefits from an acquisition or that an acquisition will adversely affect our existing operations. Acquisitions entail certain risks, including:

- difficulty in integrating the operations and personnel of the acquired company within our existing operations or in maintaining uniform standards;
- loss of key employees or customers of the acquired company;
- the failure to achieve anticipated synergies;
- unrecorded liabilities of acquired companies that we fail to discover during our due diligence investigations or that are not subject to indemnification or reimbursement by the seller; and
- management and other personnel having their time and resources diverted to evaluate, negotiate and integrate acquisitions.

#### We rely on our suppliers to meet the quality and delivery expectations of our customers.

Our ability to deliver our products and services on schedule and to satisfy specific quality levels is dependent upon a variety of factors, including execution of internal performance plans, availability of raw materials, internal and supplier produced parts and structures, conversion of raw materials into parts and assemblies, and performance of suppliers and others.

We rely on numerous third-party suppliers for raw materials and a large proportion of the components used in our production process. Certain of these raw materials and components are available only from single sources or a limited number of suppliers, or similarly, customers' specifications may require us to obtain raw materials and/or components from a single source or certain suppliers. Many of our suppliers are small companies with limited financial resources and manufacturing capabilities. We do not currently have the ability to manufacture these components ourselves. These and other factors, including the loss of a critical supplier or raw materials and/or component shortages, could cause disruptions or cost inefficiencies in our operations compared to our competitors that have greater direct purchasing power, which could have a material adverse effect on our financial results.

#### We use estimates when bidding on fixed-price contracts. Changes in our estimates could adversely affect our financial results.

We enter into contracts providing for a firm, fixed-price for the sale of some of our products regardless of the production costs incurred by us. In many cases, we make multi-year firm, fixed-price commitments to our customers, without assurance that our anticipated production costs will be achieved. Contract bidding and accounting require judgment relative to assessing risks, estimating contract net sales and costs, including estimating cost increases over time and efficiencies to be gained, and making assumptions for supplier sourcing and quality, manufacturing scheduling and technical issues over the life of the contract. Such assumptions can be particularly difficult to estimate for contracts with new customers. Our failure to accurately estimate these costs can result in reduced profits or incurred losses. Due to the significance of the judgments and estimates involved, it is possible that materially different amounts could be obtained if different assumptions were used or if the underlying circumstances were to change. Therefore, any changes in our underlying assumptions, circumstances or estimates could have a material adverse effect on our financial results. For example, in the third quarter of 2015, we recorded a charge in the Structural Systems segment related to a regional jet program for estimated cost overruns of \$10.0 million. See "Provision for Estimated Losses on Contracts" in Note 1 to our consolidated financial statements included in Part IV, Item 15(a) of this Form 10-K for further information.

# As we move up the value chain to become a Tier 2 supplier, enhanced design, product development, manufacturing, supply chain project management and other skills will be required.

We may encounter difficulties as we execute our growth strategy to move up the value chain to become a Tier 2 supplier of more complex, value-added assemblies. Difficulties we may encounter include, but are not limited to, the need for enhanced and expanded product design skills, enhanced ability to control and influence our suppliers, enhanced quality control systems and infrastructure, enhanced large-scale project management skills, and expanded industry certifications. Assuming incremental project design responsibilities would require us to assume additional risk in developing cost estimates and could expose us to increased risk of losses. There can be no assurance that we will be successful in obtaining the enhanced skills required to be a Tier 2 supplier or that our customers will outsource such functions to us.

#### Risks associated with operating and conducting our business outside the United States could adversely impact us.

We have manufacturing facilities in Thailand and Mexico and also derive a portion of our net revenues from direct foreign sales. Further, our customers may derive portions of their revenues from non-U.S. customers. As a result, we are subject to the risks of conducting and operating our business internationally, including:

- political instability;
- economic and geopolitical developments and conditions;
- compliance with a variety of international laws, as well as U.S. laws affecting the activities of U.S. companies conducting business abroad, including, but not limited to, the Foreign Corrupt Practices Act;
- imposition of taxes, export controls, tariffs, embargoes and other trade restrictions;
- difficulties repatriating funds or restrictions on cash transfers; and
- potential for new tariffs imposed on imports by the new U.S. administration.

While the impact of these factors is difficult to predict, any one or more of these factors could have a material adverse effect on our financial results.

#### Goodwill and/or other assets could be impaired in the future, which could result in substantial charges.

Goodwill is tested for impairment on an annual basis during our fourth quarter or more frequently if events or circumstances occur which could indicate potential impairment. For example, our annual goodwill impairment testing in the fourth quarter of 2015 indicated the Structural Systems reporting unit's carrying value exceeded its fair value as a result of the lowered revenues and cash flows outlook in our military and space end-use markets due to the decrease in U.S. government defense spending and thus, requiring us to perform Step Two of the goodwill impairment test. Based on the Step Two test, we impaired the entire goodwill for the Structural Systems reporting unit of \$57.2 million in 2015.

We also test intangible assets with indefinite life periods for potential impairment annually and on an interim basis if there are indicators of potential impairment. For example, in performing our annual impairment test in the fourth quarter of 2015, we concluded the fair value of the indefinite-lived trade name to be zero as a result of divesting businesses in Electronic Systems and our discontinuation of the use of the trade name. Thus, we recorded an impairment of \$32.9 million, which was the remaining carrying value of the trade name.

In addition, we evaluate amortizable intangible assets, fixed assets, and production cost of contracts for impairment if there are indicators of a potential impairment.

In assessing the recoverability of goodwill, management is required to make certain critical estimates and assumptions. These estimates and assumptions include projected sales levels, including the addition of new customers, programs or platforms and increased content on existing programs or platforms, improvements in manufacturing efficiency, and reductions in operating costs. Due to many variables inherent in the estimation of a business's fair value and the relative size of our recorded goodwill, differences in estimates and assumptions may have a material effect on the results of our impairment analysis. If any of these or other estimates and assumptions are not realized in the future, or if market multiples decline, we may be required to record an additional impairment charge for goodwill.

Further, additional impairment charges may be incurred against other intangible assets or long-term assets if asset utilization declines, customer demand declines or other circumstances indicate that the asset carrying value may not be recoverable.

Our production cost of contracts as of December 31, 2016 was \$11.3 million or 2% of total assets. Our goodwill and other intangible assets as of December 31, 2016 were \$184.1 million, or 36% of total assets. See "Goodwill and Indefinite-Lived"

Intangible Assets" and "Production Cost of Contracts" in Note 7 of our consolidated financial statements included in Part IV, Item 15(a) of this Form 10-K for further information.

#### **OTHER RISKS**

Our operations are subject to numerous extensive, complex, costly and evolving laws, regulations and restrictions, and failure to comply with these laws, regulations and restrictions could subject us to penalties and sanctions that could harm our business.

Prime contracts with various agencies of the U.S. Government, and subcontracts with other prime contractors, are subject to numerous laws and regulations which affect how we do business with our customers and may impose added costs on our business. As a result, our contracts and operations are subject to numerous, extensive, complex, costly and evolving laws, regulations and restrictions, principally by the U.S. Government or their agencies. These laws, regulation and restrictions govern items including, but not limited to, the formation, administration and performance of U.S. Government contracts, disclosure of cost and pricing data, civil penalties for violations or false claims to the U.S. Government for payment, define reimbursable costs, establish ethical standards for the procurement process and control the import and export of defense articles and services.

Noncompliance could expose us to liability for penalties, including termination of our U.S. Government contracts and subcontracts, disqualification from bidding on future U.S. Government contracts and subcontracts, suspension or debarment from U.S. Government contracting and various other fines and penalties. Noncompliance found by any one agency could result in fines, penalties, debarment or suspension from receiving additional contracts with all U.S. Government agencies. Given our dependence on U.S. Government business, suspension or debarment could have a material adverse effect on our financial results.

In addition, the U.S. Government may revise its procurement practices or adopt new contract rules and regulations, at any time, including increased usage of fixed-price contracts and procurement reform. Such changes could impair our ability to obtain new contracts or subcontracts or renew contracts or subcontracts under which we currently perform when those contracts are put up for recompetition. Any new contracting methods could be costly or administratively difficult for us to implement and could adversely affect our future net revenues.

In addition, our international operations subject us to numerous U.S. and foreign laws and regulations, including, without limitation, regulations relating to import-export control, technology transfer restrictions, repatriation of earnings, exchange controls, the Foreign Corrupt Practices Act and the anti-boycott provisions of the U.S. Export Administration Act. Changes in regulations or political environments may affect our ability to conduct business in foreign markets including investment, procurement and repatriation of earnings. Failure by us or our sales representatives or consultants to comply with these laws and regulations could result in certain liabilities and could possibly result in suspension or debarment from government contracts or suspension of our export privileges, which could have a material adverse effect on our financial results.

#### Customer pricing pressures could reduce the demand and/or price for our products and services.

The markets we serve are highly competitive and price sensitive. We compete worldwide with a number of domestic and international companies that have substantially greater manufacturing, purchasing, marketing and financial resources than we do. Many of our customers have the in-house capability to fulfill their manufacturing requirements. Our larger competitors may be able to compete more effectively for very large-scale contracts than we can by providing different or greater capabilities or benefits such as technical qualifications, past performance on large-scale contracts, geographic presence, price and availability of key professional personnel. If we are unable to successfully compete for new business, our net revenues growth and operating margins may decline.

Several of our major customers have completed extensive cost containment efforts and we expect continued pricing pressures in 2017 and beyond. Competitive pricing pressures may have an adverse effect on our financial condition and operating results. Further, there can be no assurance that competition from existing or potential competitors in other segments of our business will not have a material adverse effect on our financial results. If we do not continue to compete effectively and win contracts, our future business, financial condition, results of operations and our ability to meet our financial obligations may be materially compromised.

#### Our products and processes are subject to risk of obsolescence as a result of changes in technology and evolving industry and regulatory standards.

The future success of our business depends in large part upon our and our customers' ability to maintain and enhance technological capabilities, develop and market manufacturing services that meet changing customer needs and successfully anticipate or respond to technological advances in manufacturing processes on a cost-effective and timely basis, while meeting

evolving industry and regulatory standards. To address these risks, we invest in product design and development, and incur related capital expenditures. There can be no guarantee that our product design and development efforts will be successful, or that funds required to be invested in product design and development or incurred as capital expenditures will not increase materially in the future.

#### Environmental liabilities could adversely affect our financial results.

We are subject to various federal, local, and foreign environmental laws and regulations, including those relating to the use, storage, transport, discharge and disposal of hazardous chemicals and materials used and emissions generated during our manufacturing process. We do not carry insurance for these potential environmental liabilities. Any failure by us to comply with present or future regulations could subject us to future liabilities or the suspension of production, which could have a material adverse effect on our financial results. Moreover, some environmental laws relating to contaminated sites can impose joint and several liability retroactively regardless of fault or the legality of the activities giving rise to the contamination. Compliance with existing or future environmental laws and regulations may require extensive capital expenditures, increase our cost or impact our production capabilities. Even if such expenditures are made, there can be no assurance that we will be able to comply. We have been directed to investigate and take corrective action for groundwater contamination at certain sites. Our ultimate liability for such matters will depend upon a number of factors. See Note 16 to our consolidated financial statements included in Part IV, Item 15(a) of this Form 10-K for further information.

#### Cyber security attacks, internal system or service failures may adversely impact our business and operations.

Any system or service disruptions, including those caused by projects to improve our information technology systems, if not anticipated and appropriately mitigated, could disrupt our business and impair our ability to effectively provide products and related services to our customers and could have a material adverse effect on our business. We could also be subject to systems failures, including network, software or hardware failures, whether caused by us, third-party service providers, intruders or hackers, computer viruses, natural disasters, power shortages or terrorist attacks. Cyber security threats are evolving and include, but are not limited to, malicious software, unauthorized attempts to gain access to sensitive, confidential or otherwise protected information related to us or our products, customers or suppliers, or other acts that could lead to disruptions in our business. Any such failures could cause loss of data and interruptions or delays in our business, cause us to incur remediation costs, subject us to claims and damage our reputation. In addition, the failure or disruption of our communications or utilities could cause us to interrupt or suspend our operations or otherwise adversely affect our business. Our property and business interruption insurance may be inadequate to compensate us for all losses that may occur as a result of any system or operational failure or disruption which would adversely affect our business, results of operations and financial condition.

# We may not have the ability to renew facilities leases on terms favorable to us and relocation of operations presents risks due to business interruption.

Certain of our manufacturing facilities and offices are leased and have lease terms that expire between 2019 and 2022. The majority of these leases provide renewal options at the fair market rental rate at the time of renewal, which, if renewed, could be significantly higher than our current rental rates. We may be unable to offset these cost increases by charging more for our products and services. Furthermore, continued economic conditions may continue to negatively impact and create greater pressure in the commercial real estate market, causing higher incidences of landlord default and/or lender foreclosure of properties, including properties occupied by us. While we maintain certain non-disturbance rights in most cases, it is not certain that such rights will in all cases be upheld and our continued right of occupancy in such instances is potentially jeopardized. An occurrence of any of these events could have a material adverse effect on our financial results.

Additionally, if we choose to move any of our operations, those operations will be subject to additional relocation costs and associated risks of business interruption.

# The occurrence of litigation in which we could be named as a defendant is unpredictable.

From time to time, we and our subsidiaries are involved in various legal and other proceedings that are incidental to the conduct of our business. While we believe no current proceedings, if adversely determined, could have a material adverse effect on our financial results, no assurances can be given. Any such claims may divert financial and management resources that would otherwise be used to benefit our operations and could have a material adverse effect on our financial results.

### Product liability claims in excess of insurance could adversely affect our financial results and financial condition.

We face potential liability for personal injury or death as a result of the failure of products designed or manufactured by us. Although we currently maintain product liability insurance (including aircraft product liability insurance), any material product

liability not covered by insurance could have a material adverse effect on our financial condition, results of operations and cash flows.

# Damage or destruction of our facilities caused by storms, earthquake or other causes could adversely affect our financial results and financial condition.

We have operations located in regions of the U.S. that may be exposed to damaging storms, earthquakes and other natural disasters. Although we maintain standard property casualty insurance covering our properties and may be able to recover costs associated with certain natural disasters through insurance, we do not carry any earthquake insurance because of the cost of such insurance. Many of our properties are located in Southern California, an area subject to earthquake activity. Our California facilities generated \$190.8 million in net revenues during 2016. Even if covered by insurance, any significant damage or destruction of our facilities due to storms, earthquakes or other natural disasters could result in our inability to meet customer delivery schedules and may result in the loss of customers and significant additional costs to us. Thus, any significant damage or destruction of our properties could have a material adverse effect on our business, financial condition or results of operations.

#### We are dependent upon our ability to attract and retain key personnel.

Our success depends in part upon our ability to attract and retain key engineering, technical and managerial personnel, at both the executive and plant level. We face competition for management, engineering and technical personnel from other companies and organizations. The loss of members of our senior management group, or key engineering and technical personnel, could negatively impact our ability to grow and remain competitive in the future and could have a material adverse effect on our financial results.

## Labor disruptions by our employees could adversely affect our business.

As of December 31, 2016, we employed 2,700 people. Two of our operating facilities are parties to collective bargaining agreements, covering 140 full time hourly employees in one of those facilities and 260 full time hourly employees in the other facility, and will expire in June 2018 and January 2019, respectively. Although we have not experienced any material labor-related work stoppage and consider our relations with our employees to be good, labor stoppages may occur in the future. If the unionized workers were to engage in a strike or other work stoppage, if we are unable to negotiate acceptable collective bargaining agreements with the unions or if other employees were to become unionized, we could experience a significant disruption of our operations, higher ongoing labor costs and possible loss of customer contracts, which could have an adverse effect on our business and results of operations.

We have identified a material weakness in our internal control over financial reporting which could, if not remediated, adversely impact the reliability of our financial reports, cause us to submit our financial reports in an untimely fashion, result in material misstatements in our financial statements and cause current and potential stockholders to lose confidence in our financial reporting, which in turn could adversely affect the trading price of our common stock.

We have concluded that there is a material weakness in our internal control over financial reporting related to the annual accounting for income taxes. There was an incorrect recording to a deferred tax asset of \$1.6 million when this amount should have decreased our income tax benefit for the year and fourth quarter ended December 31, 2015. We assessed the materiality of this error and do not believe it is material to any prior interim or annual periods, however, we determined it was appropriate to revise our consolidated financial statements as of and for the year and quarter ended December 31, 2015 in this Form 10-K. Therefore, we have revised our December 31, 2015 consolidated balance sheet to increase non-current deferred tax liabilities by \$1.6 million and revised our consolidated statement of operations for the year ended December 31, 2015 to increase our net loss by \$1.6 million. We have also revised all related footnote disclosures in these consolidated financial statements to correct this error. This error had no effect on net cash provided by operating activities on our consolidated cash flow statement for the year ended December 31, 2015, however, management has determined that our internal control over financial reporting relating to the annual accounting for income taxes was not effective as of December 31, 2016.

Under standards established by the Public Company Accounting Oversight Board ("PCAOB"), a material weakness is a deficiency, or combination of deficiencies, in internal control over financial reporting, such that there is a reasonable possibility that a material misstatement of our annual or interim financial statements will not be prevented or detected and corrected on a timely basis. The existence of this issue could adversely affect us, our reputation or investor perceptions of us. We have and will continue to take additional measures to remediate the underlying causes of the material weakness noted above. As we continue to evaluate and work to remediate the material weakness, we may determine to take additional measures to address the control deficiency. Also, see Item 9A in Part II of this Form 10-K. We expect to incur additional costs remediating this material weakness.

Although we plan to complete this remediation process as quickly as possible, we cannot at this time estimate how long it will take, and our measures may not prove to be successful in remediating this material weakness. If our remedial measures are insufficient to address the material weakness, or if additional material weaknesses or significant deficiencies in our internal control over financial reporting are discovered or occur in the future, our consolidated financial statements may contain material misstatements and we could be required to restate our financial results. In addition, if we are unable to successfully remediate this material weakness and if we are unable to produce accurate and timely financial statements, our stock price may be adversely affected and we may be unable to maintain compliance with applicable stock exchange listing requirements and debt covenant requirements.

# Future restatements of our consolidated financial statements and possible related events, should they occur, may consume our time and resources and may have an adverse effect on our business and stock price.

In 2014, our Annual Report on Form 10-K included the restatement of our consolidated financial statements to correct errors in prior periods primarily related to (i) a long-term contract ("Contract") following the discovery of misconduct by employees in the recording of direct labor costs to the Contract from 2009 through the third quarter 2014 which resulted in the identification of a forward loss provision that should have been recorded in 2009 and the impact on subsequent periods of adjustments to the forward loss provision based on information available at the time; and (ii) the year end reconciliation of income taxes payable and deferred tax balances identified errors primarily in 2013, 2012, and 2011.

As with all corporate controls, we cannot be certain that the measures we have taken to remedy the errors since they were discovered will ensure that no errors will occur in the future. Further, the future restatements, if any, may affect investor confidence in the accuracy of our financial reporting and disclosures, may raise reputational issues for our business and may negatively impact our stock price.

Although the restatement was completed in the 2014 Annual Report on Form 10-K that was filed in April 2015, we cannot guarantee that we will not receive regulatory inquiries or be subject to litigation regarding our restated financial statements or related matters. If any such future regulatory inquiries or litigation to occur, regardless of the outcome, such actions would likely consume internal resources and result in additional legal and consulting costs.

#### Enacted and proposed changes in securities laws and regulations have increased our costs and may continue to increase our costs in the future.

The Dodd-Frank Wall Street Reform and Consumer Protection Act (the "Dodd-Frank Act"), enacted in July 2010, expands federal regulation of corporate governance matters. While some provisions of the Dodd-Frank Act are effective upon enactment, others will be implemented upon the SEC's adoption of related rules and regulations. The scope and timing of the adoption of such rules and regulations is uncertain and accordingly, the cost of compliance with the Dodd-Frank Act is also uncertain.

The Dodd-Frank Act contains provisions to improve transparency and accountability concerning the supply of certain minerals originating from the Democratic Republic of Congo and adjoining countries that are believed to be benefiting armed groups ("Conflict Minerals"). The provision does not prevent companies from using conflict minerals; however the SEC mandates due diligence, disclosure and reporting requirements for companies which manufacture products that include components containing such conflict minerals in a Form SD ("Form SD"). These regulations and disclosures in our Form SDs could result in our customers' request to not use Conflict Minerals in our products they purchase from us. The number of suppliers who provide conflict-free minerals may be limited and thus, decrease the availability and increase the prices of components free of such Conflict Minerals used in our products. In addition, the compliance process will be both time-consuming and costly. Since our supply chain is complex, we may not be able to sufficiently verify the origins of the relevant minerals used in our products through our due diligence procedures, which may harm our reputation with our customers and other stakeholders. In addition, we may be unable to satisfy customers who require that all components included in our products be conflict-free, which could place us at a competitive disadvantage.

Our efforts to comply with the Dodd-Frank Act and other evolving laws, regulations and standards are likely to result in increased general and administrative expenses and a diversion of management time and attention from revenue generating activities to compliance activities. Further, compliance with new and existing laws, rules, regulations and standards may make it more difficult and expensive for us to maintain director and officer liability insurance, and we may be required to accept reduced coverage or incur substantially higher costs to obtain coverage.

# Unanticipated changes in our tax provision or exposure to additional income tax liabilities could affect our profitability.

Significant judgment is required in determining our provision for income taxes. In the ordinary course of our business, there are transactions and calculations where the ultimate tax determination is uncertain. Furthermore, changes in income tax laws and

regulations, or their interpretation, could result in higher or lower income tax rates assessed or changes in the taxability of certain sales or the deductibility of certain expenses, thereby affecting our income tax expense and profitability. In addition, we are regularly under audit by tax authorities. The final determination of tax audits and any related litigation could be materially different from our historical income tax provisions and accruals.

#### ITEM 1B. UNRESOLVED STAFF COMMENTS

None.

#### **ITEM 2. PROPERTIES**

We occupy 25 owned or leased facilities, totaling 1.9 million square feet of manufacturing area and office space. At December 31, 2016, facilities which were in excess of 50,000 square feet each were occupied as follows:

Location	<u>Segment</u>	Square Feet	Expiration of Lease
Carson, California	Structural Systems	299,000	Owned
Monrovia, California	Structural Systems	274,000	Owned
Coxsackie, New York	Structural Systems	168,000	Owned
Parsons, Kansas	Structural Systems	120,000	Owned
Carson, California	Electronic Systems	117,000	2021
Phoenix, Arizona	Electronic Systems	100,000	2022
Joplin, Missouri	Electronic Systems	92,000	Owned
Appleton, Wisconsin	Electronic Systems	77,000	Owned
Orange, California	Structural Systems	76,000	Owned
Adelanto, California	Structural Systems	74,000	Owned
Huntsville, Arkansas	Electronic Systems	69,000	2020
Carson, California	Structural Systems	77,000	2019
Joplin, Missouri	Electronic Systems	55,000	2021
Tulsa, Oklahoma	Electronic Systems	55,000	Owned
Berryville, Arkansas	Electronic Systems	52,000	Owned

Management believes these properties are adequate to meet our current requirements, are in good condition and are suitable for their present use.

# ITEM 3. LEGAL PROCEEDINGS

See Note 16 to our consolidated financial statements included in Part IV, Item 15(a) of this Annual Report on Form 10-K for a description of our legal proceedings.

# ITEM 4. MINE SAFETY DISCLOSURES

Not applicable.

#### PART II

# ITEM 5. MARKET FOR THE REGISTRANT'S COMMON EQUITY, RELATED STOCKHOLDER MATTERS AND ISSUER PURCHASES OF EQUITY SECURITIES

Our common stock is listed on the New York Stock Exchange under the symbol DCO. As of December 31, 2016, we had 194 holders of record of our common stock. We have not paid any dividends since the first quarter of 2011 and we do not expect to pay dividends for the foreseeable future. See "Available Liquidity" in Part II, Item 7, Management's Discussion and Analysis—Liquidity and Capital Resources—Available Liquidity, of this Annual Report on Form 10-K for further discussion on dividend restrictions under our Credit Facility. The following table sets forth the high and low closing prices per share of our common stock as reported on the New York Stock Exchange for the fiscal periods indicated:

Years Ended December 31,

	 2016				2	015	
	High		Low		High		Low
First Quarter	\$ 16.98	\$	12.89	\$	27.00	\$	24.09
Second Quarter	\$ 20.69	\$	14.32	\$	33.22	\$	23.07
Third Quarter	\$ 24.41	\$	19.02	\$	26.12	\$	19.14
Fourth Quarter	\$ 29.46	\$	18.80	\$	23.28	\$	14.96

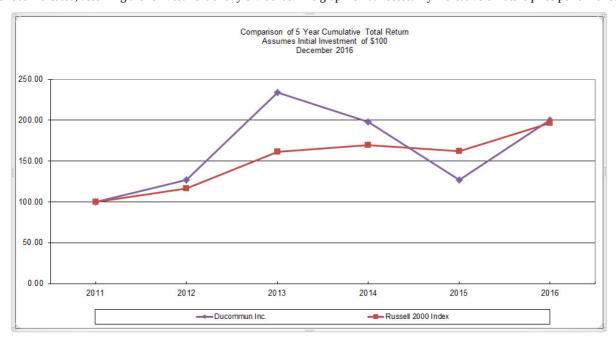
See "Part III, Item 12. SECURITY OWNERSHIP OF CERTAIN BENEFICIAL OWNERS AND MANAGEMENT AND RELATED STOCKHOLDER MATTERS" for information relating to shares to be issued under equity compensation plans.

# **Issuer Purchases of Equity Securities**

In 2011, we terminated our stock repurchase program.

# **Performance Graph**

The following graph compares the yearly percentage change in our cumulative total shareholder return with the cumulative total return of the Russell 2000 Index for the periods indicated, assuming the reinvestment of any dividends. The graph is not necessarily indicative of future price performance:



#### ITEM 6. SELECTED FINANCIAL DATA

The following selected consolidated financial data should be read in conjunction with Part II, Item 7 and Part IV, Item 15(a) of this Annual Report on Form 10-K ("Form 10-K"):

(In thousands, except per share amounts) Years Ended December 31,

	2016(a)	2015(b)(c)		2014		2013(d)		2012	
Net Revenues	\$ 550,642	\$	666,011	\$	742,045	\$	736,650	\$	747,037
Gross Profit as a Percentage of Net Revenues	19.3%		15.1%	,	18.9%		16.9%		19.3%
Income (Loss) Before Taxes	38,113		(106,590)		26,240		9,385		24,124
Income Tax Expense (Benefit)	12,852		(31,711)		6,373		(1,993)		6,501
Net Income (Loss)	\$ 25,261	\$	(74,879)	\$	19,867	\$	11,378	\$	17,623
Per Common Share									
Basic earnings (loss) per share	\$ 2.27	\$	(6.78)	\$	1.82	\$	1.06	\$	1.67
Diluted earnings (loss) per share	\$ 2.24	\$	(6.78)	\$	1.79	\$	1.05	\$	1.66
Working Capital	\$ 139,635	\$	179,655	\$	217,670	\$	225,323	\$	219,774
Total Assets (e)	\$ 515,429	\$	557,081	\$	747,599	\$	762,645	\$	777,275
Long-Term Debt, Including Current Portion (e)	\$ 166,899	\$	240,687	\$	290,052	\$	332,702	\$	365,744
Total Shareholders' Equity	\$ 212,103	\$	185,734	\$	256,570	\$	234,271	\$	215,217

- (a) The results for 2016 included a gain on divestitures, net in our Electronic Systems operating segment of \$17.6 million related to the divestitures of our Pittsburgh and Miltec operations.
- (b) The results for 2015 included a goodwill impairment charge in our Structural Systems operating segment and an indefinite-lived trade name intangible asset impairment charge in our Electronic Systems operating segment of \$57.2 million and \$32.9 million, respectively, resulting from our annual impairment testing.
- (c) The results for 2015 included a loss on extinguishment of debt of \$14.7 million related to the retirement of the \$200.0 million senior unsecured notes and existing credit facility.
- (d) The results for 2013 included a \$14.1 million in charges related to the Embraer Legacy 450/500 and Boeing 777 wing tip contracts and was comprised of \$7.0 million of asset impairment charges for production cost of contracts; \$5.2 million of forward loss reserves and \$1.9 million of inventory write-offs.
- (e) Total assets and long-term debt for the years 2014 2012 have not been recasted for the impact of the adoption of Accounting Standards Update 2015-03, as amended by Accounting Standards Update 2015-15, which required the reclassification of certain debt issuance costs from an asset to a liability. See Note 1 to our consolidated financial statements included in Part IV, Item 15(a) of this Annual Report on Form 10-K for further information.

#### Item 7. MANAGEMENT'S DISCUSSION AND ANALYSIS OF FINANCIAL CONDITION AND RESULTS OF OPERATIONS

#### Overview

Ducommun Incorporated ("Ducommun," "the Company," "we," "us" or "our") is a leading global provider of engineering and manufacturing services for high-performance products and high-cost-of failure applications used primarily in the aerospace, defense, industrial, natural resources, medical and other industries. We differentiate ourselves as a full-service solution-based provider, offering a wide range of value-added products and services in our primary businesses of electronics, structures and integrated solutions. We operate through two primary business segments: Electronic Systems and Structural Systems, each of which is a reportable segment.

Recap of the year ended December 31, 2016:

- Net revenues were \$550.6 million
- Net income was \$25.3 million, or \$2.24 per diluted share, which includes a pre-tax net gain on divestitures of \$17.6 million
- Adjusted EBITDA was \$54.8 million
- Cash flow from operations increased to \$43.3 million
- Backlog increased to \$600.3 million
- Net voluntary principal prepayments on our term loan totaled \$75.0 million

#### **Non-GAAP Financial Measures**

Adjusted earnings before interest, taxes, depreciation and amortization ("Adjusted EBITDA") was \$54.8 million and \$49.5 million for years ended December 31, 2016 and December 31, 2015, respectively.

When viewed with our financial results prepared in accordance with accounting principles generally accepted in the United States of America ("GAAP") and accompanying reconciliations, we believe Adjusted EBITDA provides additional useful information to clarify and enhance the understanding of the factors and trends affecting our past performance and future prospects. We define these measures, explain how they are calculated and provide reconciliations of these measures to the most comparable GAAP measure in the table below. Adjusted EBITDA and the related financial ratios, as presented in this Annual Report on Form 10-K ("Form 10-K"), are supplemental measures of our performance that are not required by, or presented in accordance with, GAAP. They are not a measurement of our financial performance under GAAP and should not be considered as alternatives to net income or any other performance measures derived in accordance with GAAP, or as an alternative to net cash provided by operating activities as measures of our liquidity. The presentation of these measures should not be interpreted to mean that our future results will be unaffected by unusual or nonrecurring items.

We use Adjusted EBITDA non-GAAP operating performance measures internally as complementary financial measures to evaluate the performance and trends of our businesses. We present Adjusted EBITDA and the related financial ratios, as applicable, because we believe that measures such as these provide useful information with respect to our ability to meet our operating commitments.

Adjusted EBITDA has limitations as an analytical tool, and you should not consider it in isolation or as substitutes for analysis of our results as reported under GAAP. Some of these limitations are:

- They do not reflect our cash expenditures, future requirements for capital expenditures or contractual commitments;
- They do not reflect changes in, or cash requirements for, our working capital needs;
- They do not reflect the significant interest expense or the cash requirements necessary to service interest or principal payments on our debt;
- Although depreciation and amortization are non-cash charges, the assets being depreciated and amortized will often have to be replaced in the future, and Adjusted EBITDA does not reflect any cash requirements for such replacements;
- They are not adjusted for all non-cash income or expense items that are reflected in our statements of cash flows;
- They do not reflect the impact on earnings of charges resulting from matters unrelated to our ongoing operations; and

Other companies in our industry may calculate Adjusted EBITDA differently from us, limiting their usefulness as comparative measures.

Because of these limitations, Adjusted EBITDA and the related financial ratios should not be considered as measures of discretionary cash available to us to invest in the growth of our business or as a measure of cash that will be available to us to meet our obligations. You should compensate for these limitations by relying primarily on our GAAP results and using Adjusted EBITDA only as supplemental information. See our consolidated financial statements contained in this Form 10-K.

However, in spite of the above limitations, we believe that Adjusted EBITDA is useful to an investor in evaluating our results of operations because these measures:

- Are widely used by investors to measure a company's operating performance without regard to items excluded from the calculation of such
  terms, which can vary substantially from company to company depending upon accounting methods and book value of assets, capital structure
  and the method by which assets were acquired, among other factors;
- Help investors to evaluate and compare the results of our operations from period to period by removing the effect of our capital structure from our operating performance; and
- Are used by our management team for various other purposes in presentations to our Board of Directors as a basis for strategic planning and forecasting.

The following financial items have been added back to or subtracted from our net income when calculating Adjusted EBITDA:

- Interest expense may be useful to investors for determining current cash flow;
- Income tax expense may be useful to investors because it represents the taxes which may be payable for the period and the change in deferred taxes during the period, and may reduce cash flow available for use in our business;
- Depreciation may be useful to investors because it generally represents the wear and tear on our property and equipment used in our operations;
- Amortization expense may be useful to investors because it represents the estimated attrition of our acquired customer base and the diminishing value of product rights;
- Stock-based compensation may be useful to our investors for determining current cash flow;
- Net gain on divestitures may be useful to our investors in evaluating our on-going operating performance;
- Loss on extinguishment of debt may be useful to our investors for determining current cash flow;
- Asset impairments (including Goodwill and intangible assets) may be useful to our investors because it generally represents a decline in value in our assets used in our operations; and
- Restructuring charges may be useful to our investors in evaluating our core operating performance.

Reconciliations of net income (loss) to Adjusted EBITDA and the presentation of Adjusted EBITDA as a percentage of net revenues were as follows:

	(In thousands) Years Ended December 31,						
	2016		2015		2014		
Net income (loss)	\$ 25,261	\$	(74,879)	\$	19,867		
Interest expense	8,274		18,709		28,077		
Income tax expense (benefit)	12,852		(31,711)		6,373		
Depreciation	13,326		15,707		15,277		
Amortization	9,534		11,139		13,747		
Stock-based compensation expense	3,007		3,495		3,725		
Gain on divestitures, net (1)	(17,604)		_		_		
Loss on extinguishment of debt	_		14,720		_		
Goodwill impairment (2)	_		57,243		_		
Intangible asset impairment (3)	_		32,937		_		
Restructuring charges	182		2,125		_		
Adjusted EBITDA	\$ 54,832	\$	49,485	\$	87,066		
% of net revenues	10.0%		7.4%		11.7%		

<sup>(1) 2016</sup> included gain on divestitures, net in our Electronic Systems operating segment related to the divestitures of our Pittsburgh and Miltec operations.

<sup>(2) 2015</sup> included goodwill impairment related to our Structural Systems operating segment.

<sup>(3) 2015</sup> included intangible asset impairment related to our Electronic Systems operating segment.

# RESULTS OF OPERATIONS

# **2016 Compared to 2015**

The following table sets forth net revenues, selected financial data, the effective tax (benefit) rate and diluted earnings per share:

(in thousands, except per share data) Years Ended December 31,

			*	
	2016	% of Net Revenues	2015	% of Net Revenues
Net Revenues	\$ 550,642	100.0 %	\$ 666,011	100.0 %
Cost of Sales	444,449	80.7 %	565,219	84.9 %
Gross Profit	106,193	19.3 %	100,792	15.1 %
Selling, General and Administrative Expenses	77,625	14.1 %	85,921	12.9 %
Goodwill Impairment	_	—%	57,243	8.6 %
Intangible Asset Impairment	_	—%	32,937	4.9 %
Operating Income (Loss)	28,568	5.2 %	(75,309)	(11.3)%
Interest Expense	(8,274)	(1.5)%	(18,709)	(2.8)%
Gain on Divestitures, Net	17,604	3.2 %	_	— %
Loss on Extinguishment of Debt	_	—%	(14,720)	(2.2)%
Other Income, Net	215	— %	2,148	0.3 %
Income (Loss) Before Taxes	 38,113	6.9 %	(106,590)	(16.0)%
Income Tax Expense (Benefit)	12,852	nm	(31,711)	nm
Net Income (Loss)	\$ 25,261	4.6 %	\$ (74,879)	(11.2)%
Effective Tax Rate (Benefit)	33.7%	nm	(29.7)%	nm
Diluted Earnings (Loss) Per Share	\$ 2.24	nm	\$ (6.78)	nm

nm = not meaningful

#### Net Revenues by End-Use Market and Operating Segment

Net revenues by end-use market and operating segment during 2016 and 2015, respectively, were as follows:

		(In thousands) Years Ended December 31,						% of Net Sales		
		Change 2016		2015		2016	2015			
Consolidated Ducommun										
Military and space										
Defense technologies	\$	(37,342)	\$	175,195	\$	212,537	31.8%	31.9%		
Defense structures		(21,716)		53,378		75,094	9.7%	11.3%		
Commercial aerospace		14,221		263,522		249,301	47.9%	37.4%		
Industrial		(70,532)		58,547		129,079	10.6%	19.4%		
Total	\$	(115,369)	\$	550,642	\$	666,011	100.0%	100.0%		
	<u></u>									
Structural Systems										
Military and space (defense structures)	\$	(21,716)	\$	53,378	\$	75,094	21.7%	27.5%		
Commercial aerospace		(5,138)		193,087		198,225	78.3%	72.5%		
Total	\$	(26,854)	\$	246,465	\$	273,319	100.0%	100.0%		
Electronic Systems										
Military and space (defense technologies)	\$	(37,342)	\$	175,195	\$	212,537	57.6%	54.1%		
Commercial aerospace		19,359		70,435		51,076	23.2%	13.0%		
Industrial		(70,532)		58,547		129,079	19.2%	32.9%		
Total	\$	(88,515)	\$	304,177	\$	392,692	100.0%	100.0%		

Net revenues for 2016 were \$550.6 million compared to \$666.0 million for 2015. The year-over-year decrease was primarily due to the following:

- \$70.5 million lower revenues in our industrial end-use markets mainly due to the divestiture of our Pittsburgh operation in January 2016 and closure of our Houston operation in December 2015;
- \$59.1 million lower revenues in our military and space end-use markets mainly due to the divestiture of our Miltec operations in March 2016, as well as program delays and budget changes, which impacted our fixed-wing and helicopter platforms and pushed out scheduled deliveries of these products to customers; partially offset by
- \$14.2 million higher revenues in our commercial aerospace end-use markets mainly due to added content with existing customers.

# **Net Revenues by Major Customers**

A significant portion of our net revenues are from our top ten customers as follows:

	Years Ended I	December 31,
	2016	2015
Boeing Company	17.3%	16.0%
Raytheon Company	8.4%	8.7%
Spirit AeroSystems Holdings, Inc.	8.2%	7.4%
United Technologies Corporation	6.0%	6.1%
Top ten customers (1)	58.6%	55.7%

(1) Includes the Boeing Company ("Boeing"), Raytheon Company ("Raytheon"), Spirit AeroSystems Holdings, Inc. ("Spirit"), and United Technologies Corporation ("United Technologies").

The revenues from Boeing, Raytheon, Spirit, and United Technologies are diversified over a number of commercial, military and space programs and were made by both operating segments.

#### **Gross Profit**

Gross profit consists of net revenues less cost of sales. Cost of sales includes the cost of production of finished products and other expenses related to inventory management, manufacturing quality, and order fulfillment. Gross profit margin increased to 19.3% in 2016 compared to 15.1% in 2015 primarily due to the following:

- 2015 included a forward loss reserve charge related to a regional jet program of \$12.2 million; and
- Total material costs as a percentage of revenues decreased 1.8% compared to the prior year as a result of our on-going supply chain initiatives and improved operating performance.

# Selling, General and Administrative ("SG&A") Expenses

SG&A expenses decreased \$8.3 million in 2016 compared to 2015 primarily due to the decrease of \$9.4 million related to the divestitures of our Pittsburgh and Miltec operations and closures of facilities.

#### **Interest Expense**

Interest expense decreased in 2016 compared to 2015 primarily due to a lower outstanding debt balance as a result of net voluntary principal prepayments on our new credit facilities and a lower average interest rate as a result of completing the refinancing of our debt in July 2015. See Note 9 to our consolidated financial statements included in Part IV, Item 15(a) of this Annual Report on Form 10-K for further information on our long-term debt.

#### **Income Tax Expense (Benefit)**

We recorded income tax expense of \$12.9 million (an effective tax rate of 33.7%) in 2016, compared to an income tax benefit of \$31.7 million (an effective tax benefit rate of 29.7%) in 2015. The increase in the effective tax rate for 2016 compared to 2015 was primarily due to pre-tax income in 2016, which included a gain on divestitures, net of our Pittsburgh and Miltec operations of \$17.6 million compared to a pre-tax loss in the prior year. The \$17.6 million gain on divestitures, net resulted in an increase in our state tax liability in 2016. The increase was partially offset by the U.S. Federal research and development tax credit that was permanently extended in 2015 and the deduction for Qualified Domestic Production Activities.

Our unrecognized tax benefits were \$3.0 million in both 2016 and 2015. We record interest and penalty charge, if any, related to uncertain tax positions as a component of tax expense and unrecognized tax benefits. The amounts accrued for interest and penalty charge as of December 31, 2016 and 2015 were not significant. If recognized, \$2.0 million would affect the effective tax rate. We do not reasonably expect significant increases or decreases to our unrecognized tax benefits in the next twelve months.

We file U.S. Federal and state income tax returns. Federal income tax returns after 2012, California franchise (income) tax returns after 2011 and other state income tax returns after 2011 are subject to examination. We are no longer subject to examination prior to those periods, although carryforwards generated prior to those periods may still be adjusted upon examination by the Internal Revenue Service ("IRS") or state taxing authority if they either have been or will be used in a subsequent period. During 2016, the IRS commenced an audit of our 2014 and 2015 tax years. Although the outcome of tax examinations cannot be predicted with certainty, we believe we have adequately accrued for tax deficiencies or reductions in tax benefits, if any, that could result from the examination and all open audit years.

# Net Income (Loss) and Earnings (Loss) per Diluted Share

Net income and income per diluted share for 2016 were \$25.3 million, or \$2.24 per diluted share, compared to a net loss and loss per share for 2015 were \$(74.9) million, or \$(6.78). The increase in net income in 2016 compared to 2015 was primarily due to the following:

- Prior year included a non-cash pre-tax goodwill impairment charge of \$57.2 million;
- Prior year included a non-cash pre-tax charge related to the impairment of an indefinite-lived trade name of \$32.9 million;
- Prior year included a loss on extinguishment of debt of \$14.7 million related to completing a new credit facility to replace the existing credit facilities along with the redemption of the \$200.0 million senior unsecured notes;
- Prior year included a forward loss reserve charge related to a regional jet program of \$12.2 million;
- A pre-tax gain on divestitures, net of our Pittsburgh and Miltec operations of \$17.6 million;
- Lower interest expense of \$10.4 million;

- Lower SG&A expenses related to the divestitures of our Pittsburgh and Miltec operations and closures of facilities in aggregate totaling \$9.4 million; and
- Improved operating performance; partially offset by
- Higher income tax expense of \$44.6 million.

# **Business Segment Performance**

We report our financial performance based upon the two reportable operating segments: Structural Systems and Electronic Systems. The results of operations differ between our reportable operating segments due to differences in competitors, customers, extent of proprietary deliverables and performance. The following table summarizes our business segment performance for 2016 and 2015:

	%	(In the Years Ended		% of Net Sales	% of Net Sales
	Change	 2016	 2015	2016	2015
Net Revenues					
Structural Systems	(9.8)%	\$ 246,465	\$ 273,319	44.8 %	41.0 %
Electronic Systems	(22.5)%	304,177	392,692	55.2 %	59.0 %
Total Net Revenues	(17.3)%	\$ 550,642	\$ 666,011	100.0 %	100.0 %
Segment Operating Income (Loss)					
Structural Systems		\$ 16,497	\$ (53,010)	6.7 %	(19.4)%
Electronic Systems		28,983	(4,472)	9.5 %	(1.1)%
		45,480	(57,482)		
Corporate General and Administrative Expenses (1)		(16,912)	(17,827)	(3.1)%	(2.7)%
Total Operating Income (Loss)		\$ 28,568	\$ (75,309)	5.2 %	(11.3)%
Adjusted EBITDA					
Structural Systems					
Operating Income (Loss) (2)(3)		\$ 16,497	\$ (53,010)		
Other Income (4)		141	1,510		
Depreciation and Amortization		8,688	9,417		
Goodwill Impairment		_	57,243		
Restructuring Charges		_	1,294		
		25,326	16,454	10.3 %	6.0 %
Electronic Systems					
Operating Income (Loss) (3)(5)		28,983	(4,472)		
Other Income		_	712		
Depreciation and Amortization		14,087	17,267		
Intangible Asset Impairment		_	32,937		
Restructuring Charges		 182	831		
		43,252	47,275	14.2 %	12.0 %
Corporate General and Administrative Expenses (1)					
Operating Loss		(16,912)	(17,827)		
Other Expense (Income)		74	(74)		
Depreciation and Amortization		85	162		
Stock-Based Compensation Expense		 3,007	 3,495		
		 (13,746)	 (14,244)		
Adjusted EBITDA		\$ 54,832	\$ 49,485	10.0 %	7.4 %
Capital Expenditures					
Structural Systems		\$ 15,661	\$ 11,559		
Electronic Systems		3,032	4,419		
Corporate Administration			10		
Total Capital Expenditures		\$ 18,693	\$ 15,988		

<sup>(1)</sup> Includes costs not allocated to either the Structural Systems or Electronic Systems operating segments.

- (2) Goodwill impairment related to Structural Systems operating segment.
- (3) 2015 includes restructuring charges for severance and benefits and loss on early exit from leases of \$0.8 million and \$1.3 million recorded in the Electronic Systems and Structural Systems operating segments, respectively.
- (4) Insurance recoveries related to property and equipment included as other income.
- (5) Intangible asset impairment related to Electronic Systems operating segment.

#### Structural Systems

Structural Systems' net revenues in 2016 compared to 2015 decreased \$26.9 million primarily due to the following:

- \$21.7 million decrease in military and space revenues mainly due to program delays and budget changes which impacted scheduled deliveries
  on our fixed-wing and helicopter platforms; and
- \$5.1 million decrease in commercial aerospace revenues mainly due to the wind down of a regional jet program and continued softness in the commercial helicopter end-use market.

The Structural Systems operating income in 2016 compared to 2015 increased primarily due to higher operating margins in 2016 and the prior year included a \$57.2 million non-cash goodwill impairment charge and forward loss reserve charge related to a regional jet program of \$12.2 million.

#### **Electronic Systems**

Electronic Systems' net revenues in 2016 decreased primarily due to the following:

- \$70.5 million decrease in our industrial revenues mainly due to the divestiture of our Pittsburgh operation in January 2016 and closure of our Houston operation in December 2015; and
- \$37.3 million decrease in our military and space revenue mainly due to the divestiture of our Miltec operation in March 2016 and program delays and budget changes, which impacted scheduled deliveries on our fixed-wing and helicopter platforms; partially offset by
- \$19.4 million increase in our commercial aerospace revenue mainly due to added content with existing customers.

Electronic Systems segment operating income in 2016 compared to 2015 increased primarily due to the prior year included a \$32.9 million non-cash impairment charge of an indefinite-lived trade name intangible asset and higher operating margins in 2016.

### Corporate General and Administrative ("CG&A") Expenses

CG&A expenses in 2016 compared to 2015 decreased primarily due to lower professional services fees of \$1.3 million and lower compensation and benefits of \$1.1 million, partially offset by one-time retirement charges of \$0.9 million.

#### **Backlog**

Backlog is subject to delivery delays and program cancellations, which are beyond our control. Backlog is affected by timing differences in the placement of customer orders and tends to be concentrated in several programs to a greater extent than our net sales. Backlog in Industrial end-use markets tends to be of a shorter duration and is generally fulfilled within a 3-month period. As a result of these factors, trends in our overall level of backlog may not be indicative of trends in our future net sales.

Backlog was \$600.3 million at December 31, 2016, compared to \$574.4 million at December 31, 2015, as shown in more detail below. The increase in backlog was primarily in the defense technologies end-use markets and commercial aerospace end-use markets, partially offset by a decrease in Industrial end-use markets. \$480.2 million of total backlog is expected to be delivered during 2017. The following table summarizes our backlog for 2016 and 2015:

(In thousands) December 31,

	Change	2016			2015	
Consolidated Ducommun (1)	 _					
Military and space						
Defense technologies	\$ 29,482	\$	198,043	\$	168,561	
Defense structures	608		59,379		58,771	
Commercial aerospace	20,013		317,797		297,784	
Industrial	(24,199)		25,036		49,235	
Total	\$ 25,904	\$	600,255	\$	574,351	
Structural Systems						
Military and space (defense structures)	\$ 608	\$	59,379	\$	58,771	
Commercial aerospace	25,394		278,020		252,626	
Total	\$ 26,002	\$	337,399	\$	311,397	
Electronic Systems (1)						
Military and space (defense technologies)	\$ 29,482	\$	198,043	\$	168,561	
Commercial aerospace	(5,381)		39,777		45,158	
Industrial	(24,199)		25,036		49,235	
Total	\$ (98)	\$	262,856	\$	262,954	

<sup>(1) 2015</sup> backlog included an aggregate total of \$16.1 million related to our Pittsburgh, Pennsylvania operation that was sold in January 2016 and our Miltec operation that was sold in March 2016.

# **2015 Compared to 2014**

The following table sets forth net revenues, selected financial data, the effective tax (benefit) rate and diluted earnings per share:

(in thousands, except per share data) Years Ended December 31,

			2015	% of Net Sales 2015		2014		% of Net Sales 2014
Net Revenues	\$	5	666,011	100.0	%	\$ 742,04	45	100.0 %
Cost of Sales			565,219	84.9	%	601,71	13	81.1 %
Gross Profit			100,792	15.1	%	140,33	32	18.9 %
Selling, General and Administrative Expenses			85,921	12.9	%	88,56	55	11.9 %
Goodwill Impairment			57,243	8.6	%	-	_	— %
Intangible Asset Impairment			32,937	4.9	%	-	_	—%
Operating (Loss) Income	_		(75,309)	(11.3)	%	51,76	57	7.0 %
Interest Expense			(18,709)	(2.8)	%	(28,07	77)	(3.8)%
Loss on Extinguishment of Debt			(14,720)	(2.2)	%	-	_	— %
Other Income	\$	5	2,148	0.3	%	\$ 2,55	50	0.3 %
(Loss) Income Before Taxes			(106,590)	(16.0)	%	26,24	40	3.5 %
Income Tax (Benefit) Expense			(31,711)	nm		6,37	73	nm
Net (Loss) Income	\$	5	(74,879)	(11.2)	%	\$ 19,86	57	2.7 %
	_							
Effective (Benefit) Tax Rate			(29.7)%	nm		24	.3%	nm
Diluted (Loss) Earnings Per Share	\$	6	(6.78)	nm		\$ 1.7	79	nm

nm = not meaningful

#### Net Revenues by End-Use Market and Operating Segment

Net revenues by end-use market and operating segment during 2015 and 2014, respectively, were as follows:

			(In thousands) Years Ended December 31,				% of Net Sales		
		Change		2015		2014	2015	2014	
Consolidated Ducommun	<u>-</u>								
Military and space									
Defense technologies	\$	(29,046)	\$	212,537	\$	241,583	31.9%	32.6%	
Defense structures		(49,204)		75,094		124,298	11.3%	16.7%	
Commercial aerospace		7,158		249,301		242,143	37.4%	32.6%	
Industrial		(4,942)		129,079		134,021	19.4%	18.1%	
Total	\$	(76,034)	\$	666,011	\$	742,045	100.0%	100.0%	
	===	-							
Structural Systems									
Military and space (defense structures)	\$	(49,204)	\$	75,094	\$	124,298	27.5%	38.8%	
Commercial aerospace		2,567		198,225		195,658	72.5%	61.2%	
Total	\$	(46,637)	\$	273,319	\$	319,956	100.0%	100.0%	
Electronic Systems									
Military and space (defense technologies)	\$	(29,046)	\$	212,537	\$	241,583	54.1%	57.2%	
Commercial aerospace		4,591		51,076		46,485	13.0%	11.0%	
Industrial		(4,942)		129,079		134,021	32.9%	31.8%	
Total	\$	(29,397)	\$	392,692	\$	422,089	100.0%	100.0%	

Net revenues for 2015 were \$666.0 million compared to \$742.0 million for 2014. The year-over-year decrease was due to the following:

- 21.4% lower revenues in our military and space end-use markets mainly due to a decrease in U.S. government defense spending and shifting spending priorities, which impacted our fixed-wing and helicopter platforms and pushed out scheduled deliveries of these products to customers; and
- 3.7% lower revenues from Industrial end-use markets; partially offset by
- 3.0% increase in revenues in commercial aerospace end-use markets.

#### **Net Revenues by Major Customers**

A significant portion of our net revenues are from our top ten customers as follows:

	Years Ended Decen	nber 31,
	2015	2014
Boeing Company	16.0%	19.4%
Raytheon Company	8.7%	9.4%
Spirit AeroSystems Holdings, Inc.	7.4%	6.4%
United Technologies Corporation	6.1%	5.5%
Top ten customers (1)	55.7%	59.2%

(1) Includes the Boeing Company ("Boeing"), Raytheon Company ("Raytheon"), Spirit AeroSystems Holdings, Inc. ("Spirit"), and United Technologies Corporation ("United Technologies").

The revenues from Boeing, Raytheon, Spirit, and United Technologies are diversified over a number of commercial, military and space programs and were made by both operating segments.

#### **Gross Profit**

Gross profit consists of net revenues less cost of sales. Cost of sales includes the cost of production of finished products and other expenses related to inventory management, manufacturing quality, and order fulfillment. Gross profit margin decreased to 15.1% in 2015 compared to 18.9% in 2014 primarily due to higher cost of sales relative to net revenues primarily the result of a \$14.0 million attributable to lower manufacturing volume and \$10.6 million of higher forward loss reserves related to a regional jet program. Another factor contributing to the reduction in gross profit include \$7.8 million due to unfavorable product mix. The difference in the results was also impacted by a 2014 nonrecurring reversal of \$3.4 million forward loss reserve related to a customer settlement.

# Selling, General and Administrative ("SG&A") Expenses

SG&A expenses decreased in 2015 primarily due to lower accrued compensation and benefit costs of \$2.9 million and lower discretionary expenses as a result of the cost savings initiatives we have implemented, partially offset by higher professional service fees of \$1.9 million and restructuring charges related to severance and benefits and early termination of leases of \$2.1 million.

#### **Goodwill Impairment**

In 2015, the non-cash charge from the impairment of the entire goodwill in the Structural Systems reporting unit was the result of the annual impairment test during the fourth quarter of 2015 that indicated the carrying value exceeded the fair value. The decrease in fair value was due to the lowered revenues outlook in our military and space end-use markets caused by the decrease in U.S. government defense spending. Therefore, requiring us to perform Step Two of the goodwill impairment test. Based on the Step Two test, we impaired the entire goodwill for the Structural Systems reporting unit of \$57.2 million. No such impairment was required in 2014.

#### **Intangible Asset Impairment**

In 2015, the non-cash charge from the impairment of a trade name intangible asset in Electronic Systems was due to divesting businesses in Electronic Systems and discontinued use of the indefinite-lived trade name intangible asset going forward of \$32.9 million. No such impairment was required in 2014. See Note 1 to our consolidated financial statements included in Part IV, Item 15(a) of this Annual Report on Form 10-K

#### **Interest Expense**

Interest expense decreased in 2015 compared to 2014 primarily due to lower outstanding debt balance and lower interest rate on our outstanding debt as a result of completing the refinancing of our debt in July 2015. See Note 9 to our consolidated financial statements included in Part IV, Item 15(a) of this Annual Report on Form 10-K for further information on our long-term debt.

# Loss on Extinguishment of Debt and Other Income

Loss on extinguishment of debt for 2015 was made up of the call premium to retire the existing \$200.0 million senior unsecured notes in July 2015 of \$9.8 million, the write off of the unamortized debt issuance costs associated with the existing \$200.0 million senior unsecured notes of \$2.1 million, the write off of the unamortized debt issuance costs associated with the existing senior secured term loan and existing senior secured revolving credit facility of \$2.8 million when the existing senior secured term loan was paid off with both debt instruments being replaced with the Credit Facilities. See Note 9 to our consolidated financial statements included in Part IV, Item 15(a) of this Annual Report on Form 10-K for further information on our long-term debt.

Other income decreased in 2015 compared to 2014 primarily due to lower insurance recoveries related to property and equipment of \$1.1 million.

#### **Income Tax (Benefit) Expense**

We recorded income tax benefit of \$31.7 million (an effective tax benefit rate of 29.7%) in 2015, compared to an income tax expense of \$6.4 million (an effective tax rate of 24.3%) in 2014. The change in effective tax rate in 2015 compared to 2014 was primarily due to the pre-tax loss in 2015, which can be carried back to reduce income taxes paid in 2014 and 2013 or carried forward. This was partially offset by the tax impact of the goodwill impairment of \$8.7 million and a reduction in Internal Revenue Code ("IRC") Section 199 deduction for qualified domestic production activities of \$1.1 million.

Our effective tax benefit rate of 29.7% for 2015 includes a research and development ("R&D") benefit of \$2.6 million in 2015 compared to a benefit of \$2.4 million in 2014. The benefit recorded in 2015 was due to the President of the United States

signing into law on December 18, 2015, the Protecting Americans from Tax Hikes Act ("PATH"), which permanently extends the research and development credit.

# Net (Loss) Income and (Loss) Earnings per Diluted Share

Net loss and loss per share for 2015 were \$(74.9) million, or \$(6.78) per share, compared to \$19.9 million, or \$1.79 per diluted share, for 2014. The net loss in 2015 was primarily the result of a \$57.2 non-cash pre-tax goodwill impairment charge in the Structural Systems segment and a \$39.5 million of lower gross profit mainly due to lower revenues. Other factors contributing to the reduction in net income from the prior year include a \$32.9 million non-cash pre-tax charge related to the impairment of the indefinite-lived trade name in the Electronic Systems segment and a \$14.7 million loss on extinguishment of debt. These items were partially offset by lower 2015 income tax expense of \$38.1 million and lower interest expense of \$9.4 million.

# **Business Segment Performance**

We report our financial performance based upon the two reportable operating segments; Structural Systems and Electronic Systems. The results of operations differ between our reportable operating segments due to differences in competitors, customers, extent of proprietary deliverables and performance. The following table summarizes our business segment performance for 2015 and 2014:

	%	(In thousands) Years Ended December 31,			% of Net Sales	% of Net Sales
	Change	2015		2014	2015	2014
Net Revenues						
Structural Systems	(14.6)%	\$ 273,319	\$	319,956	41.0 %	43.1 %
Electronic Systems	(7.0)%	 392,692		422,089	59.0 %	56.9 %
Total Net Revenues	(10.2)%	\$ 666,011	\$	742,045	100.0 %	100.0 %
Segment Operating (Loss) Income					-	
Structural Systems		\$ (53,010)	\$	34,949	(19.4)%	10.9 %
Electronic Systems		(4,472)		34,599	(1.1)%	8.2 %
		(57,482)		69,548		
Corporate General and Administrative Expenses (1)		(17,827)		(17,781)	(2.7)%	(2.4)%
Total Operating (Loss) Income		\$ (75,309)	\$	51,767	(11.3)%	7.0 %
Adjusted EBITDA						
Structural Systems						
Operating (Loss) Income (2)(3)		\$ (53,010)	\$	34,949		
Other Income <sup>(4)</sup>		1,510		2,550		
Depreciation and Amortization		9,417		10,959		
Goodwill Impairment		57,243		_		
Restructuring Charges		1,294		_		
		16,454		48,458	6.0 %	15.1 %
Electronic Systems						
Operating (Loss) Income (3)(5)		(4,472)		34,599		
Other Income		712		_		
Depreciation and Amortization		17,267		17,928		
Intangible Asset Impairment		32,937		_		
Restructuring Charges		831				
		47,275		52,527	12.0 %	12.4 %
Corporate General and Administrative Expenses (1)						
Operating Loss		(17,827)		(17,781)		
Other Expense		(74)		_		
Depreciation and Amortization		162		137		
Stock-Based Compensation Expense		 3,495		3,725		
		 (14,244)		(13,919)		
Adjusted EBITDA		\$ 49,485	\$	87,066	7.4 %	11.7 %
Capital Expenditures						
Structural Systems		\$ 11,559	\$	12,742		
Electronic Systems		4,419		5,782		
Corporate Administration		10		30		
Total Capital Expenditures		\$ 15,988	\$	18,554		

<sup>(1)</sup> Includes costs not allocated to either the Structural Systems or Electronic Systems operating segments.

<sup>(2)</sup> Goodwill impairment related to Structural Systems operating segment.

- (3) Includes restructuring charges for severance and benefits and loss on early exit from leases of \$0.8 million and \$1.3 million recorded in the Electronic Systems and Structural Systems operating segments, respectively.
- (4) Insurance recoveries related to property and equipment included as other income.
- (5) Intangible asset impairment related to Electronic Systems operating segment.

#### Structural Systems

Structural Systems' net revenues in 2015 decreased 14.6% compared to 2014 primarily due to a 39.6% decrease in military and space revenues mainly due to the decrease in U.S. government defense spending and shifting spending priorities which impacted scheduled deliveries on our fixed-wing and helicopter platforms, partially offset by a 1.3% increase in commercial aerospace revenues.

Structural Systems' operating income decreased in 2015 compared to 2014 primarily as a result of a \$57.2 million non-cash goodwill impairment charge and higher forward loss reserves related to a regional jet program of \$10.6 million. Other factors contributing to the reduction in operating income from the prior year include a \$8.0 million due to lower manufacturing volume and a \$7.3 million due to unfavorable product mix. The difference in the results was also impacted by a 2014 nonrecurring reversal of a \$3.4 million forward loss reserve related to a customer settlement. An additional factor contributing to the reduction in operating income from the prior year include \$1.3 million of higher costs associated with moving into a new facility.

Adjusted EBITDA was \$16.5 million or 6.0% of revenues for 2015, compared to \$48.5 million or 15.1% of revenues for 2014.

#### **Electronic Systems**

Electronic Systems' net revenues in 2015 decreased 7.0% compared to 2014 primarily due to a 12.0% decrease in military and space revenues mainly due to the decrease in U.S. government defense spending and shifting spending priorities which impacted scheduled deliveries on our fixed-wing and helicopter platforms and a 3.7% decrease in Industrial markets revenues, partially offset by a 9.9% increase in commercial aerospace revenues.

Electronic Systems' segment operating income decreased in 2015 compared to 2014 primarily due to a non-cash charge of \$32.9 million from the impairment of an indefinite-lived trade name intangible asset and \$6.0 million from lower manufacturing volume.

Adjusted EBITDA was \$47.3 million or 12.0% of revenues for 2015, compared to \$52.5 million or 12.4% of revenues for 2014.

#### Corporate General and Administrative ("CG&A") Expenses

CG&A expenses were essentially flat in 2015 compared to 2014 primarily due to \$1.0 million of higher professional service fees, partially offset by \$0.7 million of lower accrued compensation and benefit costs and lower discretionary expenses as a result of the cost savings initiatives we have implemented.

#### LIQUIDITY AND CAPITAL RESOURCES

### **Available Liquidity**

Total debt, the weighted-average interest rate, cash and cash equivalents and available credit facilities were as follows:

	(In millions) December 31,					
	 2016		2015			
Total debt, including long-term portion	\$ 170.0	\$	245.0			
Weighted-average interest rate on debt	3.25%		3.07%			
Term Loan interest rate	3.31%		3.07%			
Cash and cash equivalents	\$ 7.4	\$	5.5			
Unused Revolving Credit Facility	\$ 199.0	\$	198.5			

In June 2015, we completed a new credit facility to replace the Existing Credit Facilities. The new credit facility consists of a \$275.0 million senior secured term loan, which matures on June 26, 2020 ("Term Loan"), and a \$200.0 million senior secured revolving credit facility ("Revolving Credit Facility"), which matures on June 26, 2020 (collectively, the "Credit Facilities"). The Credit Facilities bear interest, at our option, at a rate equal to either (i) the Eurodollar Rate (defined as LIBOR) plus an

applicable margin ranging from 1.50% to 2.75% per year or (ii) the Base Rate (defined as the highest of [a] Federal Funds Rate plus 0.50%, [b] Bank of America's prime rate, and [c] the Eurodollar Rate plus 1.00%) plus an applicable margin ranging from 0.50% to 1.75% per year, in each case based upon the consolidated total net adjusted leverage ratio. The undrawn portions of the commitments of the Credit Facilities are subject to a commitment fee ranging from 0.175% to 0.300%, based upon the consolidated total net adjusted leverage ratio.

Further, we are required to make mandatory prepayments of amounts outstanding under the Term Loan. The mandatory prepayments will be made quarterly, equal to 5.0% per year of the original aggregate principal amount during the first two years and increase to 7.5% per year during the third year, and increase to 10.0% per year during the fourth year and fifth years, with the remaining balance payable on June 26, 2020. The loans under the Revolving Credit Facility are due on June 26, 2020. As of December 31, 2016, we were in compliance with all covenants required under the Credit Facilities.

We have been making voluntary principal prepayments on a quarterly basis on our senior secured term loan and in conjunction with the closing of the Credit Facilities in June 2015, we drew down \$65.0 million on the Revolving Credit Facility and used those proceeds along with current cash on hand to extinguish the existing senior secured term loan of \$80.0 million. We expensed the unamortized debt issuance costs related to the existing senior secured term loan of \$2.8 million as part of extinguishing the existing senior secured term loan during 2015. We also incurred \$4.8 million of debt issuance costs related to the Credit Facilities and those costs are capitalized and being amortized over the five year life of the Credit Facilities.

In addition, we retired all of the \$200.0 million senior unsecured notes ("Existing Notes") in July 2015. We drew down on the Term Loan in the amount of \$275.0 million. Along with the call notice amount and paying the call premium of \$9.8 million, we also paid down the \$65.0 million drawn on the Revolving Credit Facility in June 2015. We expensed the call premium of \$9.8 million and debt issuance costs related to the Existing Notes of \$2.1 million upon extinguishing the Existing Notes during 2015.

Further, we made voluntary principal prepayments of \$75.0 million under the Term Loan during 2016.

In January 2016, we entered into an agreement, and completed the sale on the same date, to sell our operation located in Pittsburgh, Pennsylvania for a final sales price of \$38.6 million in cash. We divested this facility as part of our overall strategy to streamline operations, which includes consolidating our footprint. Net assets sold were \$24.0 million, net liabilities sold were \$4.0 million, and direct transaction costs incurred were \$0.3 million, resulting in a gain on divestiture of \$18.3 million.

In February 2016, we entered into an agreement to sell our Miltec operation for a final sales price of \$13.3 million, in cash. We divested this facility as part of our overall strategy to streamline operations, which includes consolidating our footprint. We completed the sale in March 2016. Net assets sold were \$15.4 million, net of liabilities sold were \$2.7 million, and direct transaction costs incurred were \$1.3 million, resulting in a loss on divestiture of \$0.7 million.

We expect to spend a total of \$22.0 million to \$26.0 million for capital expenditures in 2017 financed by cash generated from operations, which will be higher than 2016, principally to support the expansion of our Parsons, Kansas facility and new contract awards at Structural Systems and Electronic Systems. As part of our strategic plan to become a Tier 2 supplier and win new contract awards, additional up-front investment in tooling will be required for newer programs which have higher engineering content and higher levels of complexity in assemblies.

We believe the ongoing aerospace and defense subcontractor consolidation makes acquisitions an increasingly important component of our future growth. We will continue to make prudent acquisitions and capital expenditures for manufacturing equipment and facilities to support long-term contracts for commercial and military aircraft and defense programs.

We continue to depend on operating cash flow and the availability of our Credit Facility to provide short-term liquidity. Cash generated from operations and bank borrowing capacity is expected to provide sufficient liquidity to meet our obligations during the next twelve months.

#### **Cash Flow Summary**

# **2016 Compared to 2015**

Net cash provided by operating activities during 2016 increased to \$43.3 million compared to \$23.7 million during 2015 primarily due to higher net income as a result of lower interest expense and higher gross margin percentage.

Net cash provided by investing activities in 2016 of \$34.9 million primarily due to proceeds from the divestiture of the Pittsburgh and Miltec operations, partially offset by capital expenditures, principally to support new contract awards in both Structural Systems and Electronic Systems.

Net cash used in financing activities during 2016 was \$76.2 million compared to \$50.4 million during 2015 primarily due to net

voluntary principal prepayments on our new credit facilities of \$75.0 million primarily as a result of the proceeds received from divestiture of the Pittsburgh and Miltec operations during the current-year.

#### **2015 Compared to 2014**

Net cash generated by operating activities during 2015 decreased to \$23.7 million compared to \$53.4 million during 2014 primarily due to lower net income that was partially offset by improved working capital management.

Net cash used in investing activities during 2015 was \$13.5 million compared to \$15.5 million during 2014 primarily due to lower capital expenditures that was partially offset by lower insurance recoveries related to property and equipment.

Net cash used in financing activities during 2015 was \$50.4 million compared to \$41.2 million during 2014 primarily due to voluntary principal prepayments on our existing and new term loans of approximately \$45.0 million, call premium paid to redeem the \$200.0 million Existing Notes of approximately \$9.8 million, that was partially offset by proceeds from the Term Loan net of redemption of the \$200.0 million Existing Notes and repayment of the Revolving Credit Facility of approximately \$65.0 million.

#### **Contractual Obligations**

A summary of our contractual obligations at December 31, 2016 was as follows (in thousands):

			Payments Due by Period						
	Total	·	Less Than 1 Year		1-3 Years		3-5 Years		More Than 5 Years
Long-term debt, including current portion	\$ 170,003	\$	3	\$	_	\$	170,000	\$	_
Future interest on notes payable and long-term debt	28,700		5,525		10,744		12,431		_
Operating leases	15,969		4,270		6,237		4,356		1,106
Pension liability	18,649		1,608		3,445		3,655		9,941
Total <sup>(1)</sup>	\$ 233,321	\$	11,406	\$	20,426	\$	190,442	\$	11,047

(1) As of December 31, 2016, we recorded \$3.0 million in long-term liabilities related to uncertain tax positions. We are not able to reasonably estimate the timing of the long-term payments, or the amount by which our liability may increase or decrease over time, therefore, the liability or uncertain tax positions has not been included in the contractual obligations table.

We have estimated that the fair value of our indemnification obligations as insignificant based upon our history with such obligations and insurance coverage and have included no such obligation in the table above.

Our ultimate liability with respect to groundwater contamination at certain Structural Systems facilities will depend upon a number of factors, including changes in existing laws and regulations, the design and cost of construction, operation and maintenance activities, and the allocation of liability among potentially responsible parties. The above table does not include obligations related to these matters. See Note 16 to our consolidated financial statements included in Part IV, Item 15(a) of this Annual Report on Form 10-K for discussion of our environmental liabilities.

#### **Off-Balance Sheet Arrangements**

Our off-balance sheet arrangements consist of operating leases and indemnities.

#### CRITICAL ACCOUNTING POLICIES

Critical accounting policies are those accounting policies that can have a significant impact on the presentation of our financial condition and results of operations and that require the use of subjective estimates based upon past experience and management's judgment. Because of the uncertainty inherent in such estimates, actual results may differ from these estimates. Below are those policies applied in preparing our financial statements that management believes are the most dependent on the application of estimates and assumptions. See Note 1 to our consolidated financial statements included in Part IV, Item 15(a) of this Annual Report on Form 10-K for additional accounting policies.

#### Revenue Recognition

Except as described below, we recognize revenue, including revenue from products sold under long-term contracts, when persuasive evidence of an arrangement exists, the price is fixed or determinable, collection is reasonably assured and delivery of products has occurred or services have been rendered.

We have a significant number of contracts for which we recognize revenue under the contract method of accounting and record revenues and cost of sales on each contract in accordance with the percentage-of-completion method of accounting, using the units-of-delivery method. Under the units-of-delivery method, revenue is recognized based upon the number of units delivered during a period and the costs are recognized based on the actual costs allocable to the delivered units. Costs allocable to undelivered units are reported on the balance sheet as inventory. This method is used in circumstances in which a company produces units of a basic product under production-type contracts in a continuous or sequential production process to buyers' specifications. These contracts are primarily fixed-price contracts that vary widely in terms of size, length of performance period, and expected gross profit margins.

#### Provision for Estimated Losses on Contracts

We record provisions for total anticipated losses on contracts considering total estimated costs to complete the contract compared to total anticipated revenues in the period in which such losses are identified. The provisions for estimated losses on contracts require management to make certain estimates and assumptions, including those with respect to the future revenue under a contract and the future cost to complete the contract. Management's estimate of the future cost to complete a contract may include assumptions as to improvements in manufacturing efficiency and reductions in operating and material costs. If any of these or other assumptions and estimates do not materialize in the future, we may be required to record additional provisions for estimated losses on contracts.

### **Production Cost of Contracts**

Production cost of contracts includes tooling and other special-purpose machinery necessary to build parts as specified in a contract, and non-recurring production costs such as design and engineering costs. Production costs of contracts are recorded to cost of goods sold using the units of delivery method. We review long-lived assets within production costs of contracts for impairment on an annual basis (which we perform during the fourth quarter) or when events or changes in circumstances indicate that the carrying value of our long-lived assets may not be recoverable. An impairment charge is recognized when the carrying value of an asset exceeds the projected undiscounted future cash flows expected from its use and disposal.

#### Goodwill and Indefinite-Lived Intangible Asset

Our business acquisitions have resulted in the recognition of goodwill. Goodwill is not amortized but is subject to annual impairment tests (which we perform during the fourth quarter) and between annual tests, if events indicate it is more likely than not that the fair value of a reporting unit is less than its carrying value

A significant amount of judgment is involved in determining if an indicator of impairment has occurred. Such indicators may include deterioration in general economic conditions, negative developments in equity and credit markets, adverse changes in the markets in which we operate, increases in costs that have a negative effect on earnings and cash flows, or a trend of negative or declining cash flows over multiple periods, among others.

Goodwill is allocated at the reporting unit level, which is defined as an operating segment or one level below an operating segment. We have two internal reporting units: Structural Systems and Electronic Systems. The application of the goodwill impairment test requires significant judgment, including the identification of the reporting units, and the determination of both the carrying value and the fair value of the reporting units. The carrying value of each reporting unit is determined by assigning the assets and liabilities, including existing goodwill, to those reporting units. The determination of the fair value of each reporting unit requires significant judgment, including our estimation of future cash flows, which is dependent upon internal forecasts, estimation of the long-term rate of growth of our businesses, estimation of the useful lives of the assets which will generate the cash flows, determination of our weighted-average cost of capital and other factors. In determining the appropriate discount rate, we considered the weighted-average cost of capital for each reporting unit which, among other factors, considers the cost of common equity capital and the marginal cost of debt of market participants.

The estimates and assumptions used to calculate the fair value of a reporting unit may change from period to period based upon actual operating results, market conditions and our view of the future trends. The estimates and assumptions used to determine whether impairment exists and determine the amount of such impairment, if any, are subject to a high degree of uncertainty. The estimated fair value of a reporting unit would change materially if different assumptions and estimates were used.

We initially perform an assessment of qualitative factors to determine if it is necessary to perform the two-step goodwill impairment test. We test goodwill for impairment using the two-step method if, based on our assessment of the qualitative factors, we determined that it is more likely than not that the fair value of a reporting unit is less than its carrying amount, or if we decide to bypass the qualitative assessment. When performing the two-step impairment test, we use a combination of an income approach, which estimates fair value of the reporting unit based upon future discounted cash flows, and a market

approach, which estimates fair value using market multiples for transactions in a set of comparable companies. If the carrying value of the reporting unit exceeds its fair value, we then perform the second step of the impairment test to measure the amount of the impairment loss, if any. The second step compares the implied fair value of goodwill with the carrying amount of that goodwill. The implied fair value of goodwill is determined in the same manner as the amount of goodwill recognized in a business combination. The implied fair value of the reporting unit's goodwill is calculated by creating a hypothetical purchase price allocation as if the reporting unit had just been acquired. This balance sheet contains all assets and liabilities recorded at fair value (including any intangible assets that may not have any corresponding carrying value on our balance sheet). The implied value of the reporting unit's goodwill is calculated by subtracting the fair value of the net assets from the fair value of the reporting unit. If the carrying amount of goodwill exceeds the implied fair value of that goodwill, an impairment loss is recognized in an amount equal to that excess.

We perform our annual goodwill impairment test during the fourth quarter each year. The carrying amount of goodwill at the date of the most recent annual impairment test for the Electronic Systems internal reporting unit was \$82.6 million. As of the date of our 2016 annual goodwill impairment test, the fair value of the Electronic Systems internal reporting unit exceeded the carrying value by 32% and thus, goodwill was not deemed impaired.

We review our indefinite-lived intangible asset for impairment on an annual basis or when events or changes in circumstances indicate that the carrying value of our intangible asset may not be recoverable. We may first assess qualitative factors to determine whether it is more likely than not that an indefinite-lived intangible asset is impaired as a basis for determining whether it is necessary to perform the quantitative impairment test. Impairment indicators include, but are not limited to, cost factors, financial performance, adverse legal or regulatory developments, industry and market conditions and general economic conditions. If the carrying amount of the indefinite-lived intangible asset exceeds its fair value, we would recognize an impairment loss in the amount of such excess. In performing our annual impairment test in the fourth quarter of 2015, we concluded the fair value of the indefinite-lived trade name to be zero as a result of divesting businesses in Electronic Systems and our discontinuation of the use of the trade name. Thus, we recorded a \$32.9 million of trade name impairment to the Electronic Systems trade name carrying value to decrease its trade name carrying value to zero as of December 31, 2015. See Note 7 in Part IV, Item 15(a) of this Annual Report on Form 10-K for further information.

#### Other Intangible Assets

We amortize purchased other intangible assets with finite lives over the estimated economic lives of the assets, ranging from three to eighteen years generally using the straight-line method. The value of other intangibles acquired through business combinations has been estimated using present value techniques which involve estimates of future cash flows. Actual results could vary, potentially resulting in impairment charges.

#### Accounting for Stock-Based Compensation

We use the Black-Scholes-Merton ("Black-Scholes") valuation model in determining stock-based compensation expense for our options, net of an estimated forfeiture rate, on a straight-line basis over the requisite service period of the award. The stock options typically vest over four years and the estimated forfeiture rate is based on historical experience. The Black-Scholes valuation model requires assumptions and judgments using inputs such as stock price volatility, risk-free interest rates, and expected options terms. As a result, our estimates could differ from actual results.

For performance and restricted stock units, we calculate compensation expense, net of an estimated forfeiture rate, on a straight line basis over the requisite service/performance period of the awards, with fair value being based on the closing stock price on the date of grant. The performance stock units vest based on a three-year performance cycle. The restricted stock units vest over various periods of time ranging from one to three years. We estimate the forfeiture rate based on our historical experience.

### **Inventories**

Inventories are stated at the lower of cost or market with cost being determined using a moving average cost basis for raw materials and actual cost for work-in-process and finished goods, with units being relieved and charged to cost of sales on a first-in, first-out basis. Market value for raw materials is based on replacement cost and for other inventory classifications it is based on net realizable value. Inventoried costs include raw materials, outside processing, direct labor and allocated overhead, adjusted for any abnormal amounts of idle facility expense, freight, handling costs, and wasted materials (spoilage) incurred. Costs under long-term contracts are accumulated into, and removed from, inventory on the same basis as other contracts. We assess the inventory carrying value and reduce it, if necessary, to its net realizable value based on customer orders on hand, and internal demand forecasts using management's best estimates given information currently available. We maintain a reserve for potentially excess and obsolete inventories and inventories that are carried at costs that are higher than their estimated net realizable values.

We net progress payments from customers related to inventory purchases against inventories in the consolidated balance sheets.

#### **Environmental Liabilities**

Environmental liabilities are recorded when environmental assessments and/or remedial efforts are probable and costs can be reasonably estimated. Generally, the timing of these accruals coincides with the completion of a feasibility study or our commitment to a formal plan of action. Further, we review and update our environmental accruals as circumstances change and/or additional information is obtained that reasonably could be expected to have a meaningful effect on the outcome of a matter or the estimated cost thereof.

#### **Recent Accounting Pronouncements**

See Note 1 to our consolidated financial statements included in Part IV, Item 15(a) of this Annual Report on Form 10-K for a description of recent accounting pronouncements.

#### ITEM 7A. QUANTITATIVE AND QUALITATIVE DISCLOSURES ABOUT MARKET RISK

Our main market risk exposure relates to changes in U.S. interest rates on our outstanding long-term debt. At December 31, 2016, we had borrowings of \$170.0 million under our Term Loan which bears interest, at our option, at a rate equal to either an alternate base rate or an adjusted LIBOR rate for a one-, two-, three-, or six-month interest period chosen by us, plus an applicable margin percentage. This LIBOR rate has a margin of 2.25%. A hypothetical 10% increase or decrease in the interest rate would have an immaterial impact on our financial condition and results of operations.

#### ITEM 8. FINANCIAL STATEMENTS AND SUPPLEMENTARY DATA

The financial statements and supplementary data together with the report thereon of PricewaterhouseCoopers LLP included in Part IV, Item 15(a) 1 and 2 of this Annual Report on Form 10-K and are included herein by reference.

#### ITEM 9. CHANGES IN AND DISAGREEMENTS WITH ACCOUNTANTS ON ACCOUNTING AND FINANCIAL DISCLOSURE

None.

#### ITEM 9A. CONTROLS AND PROCEDURES

#### **Disclosure Controls and Procedures**

Disclosure controls and procedures (as defined in Rules 13a-15(e) and 15d-15(e) under the Securities Exchange Act of 1934, as amended ("Exchange Act")) are designed to provide reasonable assurance that information required to be disclosed in reports we file or submit under the Exchange Act is recorded, processed, summarized and reported within the time periods specified in the rules and forms of the SEC and that such information is accumulated and communicated to our management, including the Chief Executive Officer and Chief Financial Officer, as appropriate to allow timely decisions regarding required disclosures.

Under the supervision and with the participation of our management, including the Chief Executive Officer and the Chief Financial Officer, we carried out an evaluation of the effectiveness of the design and operation of our disclosure controls and procedures as of the end of the period covered by this Annual Report on Form 10-K. Based on this evaluation, the Company's Chief Executive Officer and Chief Financial Officer concluded that our disclosure controls and procedures were not effective at the reasonable assurance level as of December 31, 2016 because of a material weakness in internal control over financial reporting as described below.

# Management's Report on Internal Control Over Financial Reporting

Management is responsible for establishing and maintaining adequate internal control over financial reporting as defined in Rules 13a-15(f) and 15d-15(f) under the Securities Exchange Act of 1934. The Company's internal control over financial reporting is a process designed to provide reasonable assurance regarding the reliability of financial reporting and the preparation of financial statements for external purposes in accordance with generally accepted accounting principles ("GAAP"). The Company's internal control over financial reporting includes those policies and procedures that (i) pertain to the maintenance of records that, in reasonable detail, accurately and fairly reflect the transactions and dispositions of the assets of the Company; (ii) provide reasonable assurance that transactions are recorded as necessary to permit preparation of financial statements in accordance with GAAP, and that receipts and expenditures of the Company are being made only in accordance with authorizations of management and directors of the Company; and (iii) provide reasonable assurance regarding prevention or timely detection of unauthorized acquisition, use or disposition of the Company's assets that could have a material effect on our financial statements.

Because of its inherent limitations, internal control over financial reporting may not prevent or detect misstatements. Also, projections of any evaluation of effectiveness to future periods are subject to the risk that controls may become inadequate because of changes in conditions, or that the degree of compliance with the policies or procedures may deteriorate.

Management of the Company has assessed the effectiveness of the Company's internal control over financial reporting as of December 31, 2016. In making this assessment, management used the criteria set forth by the Committee of Sponsoring Organizations of the Treadway Commission ("COSO") *Internal Control-Integrated Framework* (2013).

A material weakness is a deficiency, or a combination of deficiencies, in internal control over financial reporting, such that there is a reasonable possibility that a material misstatement of the Company's annual or interim financial statements will not be prevented or detected on a timely basis. In connection with management's assessment of our internal control over financial reporting, management has identified a control deficiency that constituted a material weakness in our internal control over financial reporting as of December 31, 2016.

We did not maintain effective controls related to the quarterly and annual accounting and disclosures for income taxes. Specifically, we did not maintain effective controls related to the preparation, analysis and review of the income tax provision and significant income tax balance sheet accounts required to assess the accuracy and completeness of the income tax amounts reported within the consolidated financial statements and disclosures at period end.

Although this material weakness did not result in a material misstatement of our historical financial statements, management determined that it was appropriate to revise our consolidated financial statements as of and for the year and quarter ended December 31, 2015 to correct for a \$1.6 million error in the income tax expense (benefit) and related deferred tax asset associated with the impairment of Structural Systems goodwill at December 31, 2015. Additionally, this material weakness could result in a misstatement of aforementioned account balances or disclosures that would result in a material misstatement to the annual or interim consolidated financial statements that would not be prevented or detected.

As a result of the material weakness, management concluded our internal control over financial reporting was not effective as of December 31, 2016 based on criteria in *Internal Control-Integrated Framework* (2013) issued by the COSO.

The effectiveness of our internal control over financial reporting as of December 31, 2016 has been audited by PricewaterhouseCoopers LLP, an independent registered public accounting firm, as stated in their report, which is included in Item 15 of this Annual Report on Form 10-K.

# Management's Remediation Activities

We are committed to maintaining strong internal control over financial reporting. With regard to internal control over financial reporting related to income taxes, our Chief Financial Officer is responsible for implementing changes and improvements in internal control over financial reporting and for remediating the control deficiency that gave rise to a material weakness, are operating effectively.

In order to address the material weakness related to income taxes first described in the Company's 2014 Annual Report on Form 10-K, the Company implemented numerous control enhancements during 2015 including the engagement of third party tax advisors to assist with the Company's methodology of estimating and reconciling tax entries and new controls and improvements to existing controls over income tax accounts, including the reconciliation of current and deferred tax asset and liability accounts. In addition, during 2016 we hired a new tax director and a tax manager, both of whom have significant skills and experience in preparing income tax provisions and disclosures in accordance with US GAAP.

While operating the improved controls to prepare and review the 2016 tax provision, management identified the \$1.6 million error in the income tax expense (benefit) and related deferred tax asset associated with goodwill described above. As described in Note 1 to the consolidated financial statements included in this 2016 Annual Report on Form 10-K, management concluded that a revision of the Company's 2015 consolidated financial statements to correct this error was appropriate. While management believes that the Company's current internal control over financial reporting related to income taxes are adequately designed, we have determined that a sustained period of operating effectiveness is required in order to conclude that the controls are operating effectively.

We expect the remedial actions described above will have had sufficient time to function during 2017 to allow management to conclude that the material weakness has been satisfactorily remediated and that the controls implemented are operating effectively. However, we cannot make any assurances that such actions will be completed during 2017. Until the controls described above have had sufficient time for management to conclude that they are operating effectively, the material weakness described above will continue to exist.

# Remediation of Prior Year Material Weakness

We previously identified and disclosed in our 2015 Annual Report on Form 10-K, as well as in our Quarterly Report on Form 10-Q (Form "10-Q") for each interim period in fiscal year 2016, a material weakness in our internal control over financial reporting regarding the following:

• We did not design and maintain effective monitoring controls over the accuracy and appropriate classification of reported labor hours associated with contracts accounted for under the percentage-of-completion method using units of delivery. Specifically, we did not maintain proper monitoring controls over the accuracy and appropriate classification of underlying direct and indirect labor hour data which were used in our estimates to identify and record contract forward loss reserves.

Throughout 2015 and 2016, we re-designed and implemented new monitoring controls across all of our facilities over the review of labor utilization rates, transfers of labor hours between projects, and overhead absorption rates. These labor hour distributions are used in our estimates of anticipated costs used in the forward loss reserve analysis.

During the fourth quarter of 2016, we successfully completed the testing necessary to conclude that the controls were operating effectively and have concluded that the material weakness related to these monitoring controls has been remediated.

#### Changes in Internal Control Over Financial Reporting

There were no changes in our internal controls over financial reporting (as defined in Rules 13a-15(f) and 15d-15(f) under the Exchange Act) that have materially affected, or are reasonably likely to materially affect, our internal control over financial reporting during the quarter ended December 31, 2016.

#### ITEM 9B. OTHER INFORMATION

None.

#### **PART III**

#### ITEM 10. DIRECTORS, EXECUTIVE OFFICERS AND CORPORATE GOVERNANCE

#### **Directors of the Registrant**

The information under the caption "Election of Directors" in the 2017 Proxy Statement is incorporated herein by reference.

Subsequent to our year ended December 31, 2016, on January 23, 2017, Stephen G. Oswald was appointed as a member of the Board of Directors of the Company.

#### **Executive Officers of the Registrant**

The information under the caption "Executive Officers of the Registrant" in the 2017 Proxy Statement is incorporated herein by reference.

Subsequent to our year ended December 31, 2016, on January 23, 2017, Anthony J. Reardon resigned as President and Chief Executive Officer of the Company but will continue to serve as Chairman of the Board. In addition, on January 23, 2017, Stephen G. Oswald was appointed President and Chief Executive Officer of the Company.

#### Audit Committee and Audit Committee Financial Expert

The information under the caption "Committees of the Board of Directors" relating to the Audit Committee of the Board of Directors in the 2017 Proxy Statement is incorporated herein by reference.

#### Compliance with Section 16(a) of the Exchange Act

The information under the caption "Section 16(a) Beneficial Ownership Reporting Compliance" in the 2017 Proxy Statement is incorporated herein by reference.

#### Code of Ethics

The information under the caption "Code of Ethics" in the 2017 Proxy Statement is incorporated herein by reference.

#### Changes to Procedures to Recommend Nominees

There have been no material changes to the procedures by which security holders may recommend nominees to the Company's Board of Directors since the date of the Company's last proxy statement.

#### ITEM 11. EXECUTIVE COMPENSATION

The information under the captions "Compensation of Executive Officers," "Compensation of Directors," "Compensation Committee Interlocks and Insider Participation" and "Compensation Committee Report" in the 2017 Proxy Statement is incorporated herein by reference.

# ITEM 12. SECURITY OWNERSHIP OF CERTAIN BENEFICIAL OWNERS AND MANAGEMENT AND RELATED STOCKHOLDER MATTERS

The information under the caption "Security Ownership of Certain Beneficial Owners and Management" in the 2017 Proxy Statement is incorporated herein by reference.

# Securities Authorized for Issuance under Equity Compensation Plan Plans

The following table provides information about our compensation plans under which equity securities are authorized for issuance:

	Number of Securities to be Issued Upon Exercise of Outstanding Options, Warrants and Rights (a)	Weighted-Average Exercise Price of Outstanding Options, Warrants and Rights (b)	Number of Securities Remaining Available for Future Issuance Under Equity Compensation Plans (Excluding Securities Reflected in Column (a)(c)(2)
Equity Compensation Plans			
Approved by security holders (1)	754,569	\$ 20.07	398,589
Not approved by security holders	_	_	_
Total	754,569		398,589

- (1) The number of securities to be issued consists of 439,550 for stock options, 193,382 for restricted stock units and 121,637 for performance stock units at target. The weighted average exercise price applies only to the stock options.
- (2) Awards are not restricted to any specified form or structure and may include, without limitation, sales or bonuses of stock, restricted stock, stock options, reload stock options, stock purchase warrants, other rights to acquire stock, securities convertible into or redeemable for stock, stock appreciation rights, limited stock appreciation rights, phantom stock, dividend equivalents, performance units or performance shares, and an award may consist of one such security or benefit, or two or more of them in tandem or in alternative.

# ITEM 13. CERTAIN RELATIONSHIPS AND RELATED TRANSACTIONS, AND DIRECTOR INDEPENDENCE

The information under the caption "Election of Directors" in the 2017 Proxy Statement is incorporated herein by reference.

# ITEM 14. PRINCIPAL ACCOUNTANT FEES AND SERVICES

The information under the caption "Principal Accountant Fees and Services" contained in the 2017 Proxy Statement is incorporated herein by reference.

# PART IV

# ITEM 15. EXHIBITS AND FINANCIAL STATEMENT SCHEDULES

#### Financial Statements (a)

The following consolidated financial statements of Ducommun Incorporated and subsidiaries, are incorporated by reference in Item 8 of this report.

	Page
Report of Independent Registered Public Accounting Firm	<u>49</u>
Consolidated Balance Sheets - December 31, 2016 and 2015	<u>50</u>
Consolidated Statements of Operations - Years Ended December 31, 2016, 2015, and 2014	<u>51</u>
Consolidated Statements of Comprehensive Income (Loss) - Years Ended December 31, 2016, 2015, and 2014	<u>52</u>
Consolidated Statements of Changes in Shareholders' Equity - Years Ended December 31, 2016, 2015, and 2014	<u>53</u>
Consolidated Statements of Cash Flows - Years Ended December 31, 2016, 2015, and 2014	<u>54</u>
Notes to Consolidated Financial Statements	<u>55</u>
Supplemental Quarterly Financial Data (Unaudited)	<u>81</u>
2. Financial Statement Schedule	
The following schedule for the years ended December 31, 2016, 2015 and 2014 is filed herewith:	
Schedule II - Valuation and Qualifying Accounts	_
All other schedules have been omitted because they are not applicable, not required, or the information has been otherwise supplied in the financial statements or notes thereto.	
3. <u>Exhibits</u>	
See Item 15(b) for a list of exhibits.	_
ITEM 16. FORM 10-K SUMMARY	_
Signatures	_

#### Report of Independent Registered Public Accounting Firm

To the Board of Directors and Shareholders of Ducommun Incorporated:

In our opinion, the accompanying consolidated balance sheets and the related consolidated statements of operations, of comprehensive income (loss), of changes in shareholders' equity and of cash flows present fairly, in all material respects, the financial position of Ducommun Incorporated and its subsidiaries at December 31, 2016 and 2015, and the results of their operations and their cash flows for each of the three years in the period ended December 31, 2016 in conformity with accounting principles generally accepted in the United States of America. In addition, in our opinion, the financial statement schedule listed in the index appearing under Item 15(a)2 presents fairly, in all material respects, the information set forth therein when read in conjunction with the related consolidated financial statements. Also in our opinion, the Company did not maintain, in all material respects, effective internal control over financial reporting as of December 31, 2016, based on criteria established in Internal Control - Integrated Framework (2013) issued by the Committee of Sponsoring Organizations of the Treadway Commission (COSO) because a material weakness in internal control over financial reporting existed as of that date as the Company did not maintain effective controls related to the quarterly and annual accounting and disclosures for income taxes. A material weakness is a deficiency, or a combination of deficiencies, in internal control over financial reporting, such that there is a reasonable possibility that a material misstatement of the annual or interim financial statements will not be prevented or detected on a timely basis. The material weakness referred to above is described in Management's Report on Internal Control Over Financial Reporting appearing under Item 9A. We considered this material weakness in determining the nature, timing, and extent of audit tests applied in our audit of the 2016 consolidated financial statements, and our opinion regarding the effectiveness of the Company's internal control over financial reporting does not affect our opinion on those consolidated financial statements. The Company's management is responsible for these financial statements and financial statement schedule, for maintaining effective internal control over financial reporting and for its assessment of the effectiveness of internal control over financial reporting included in management's report referred to above. Our responsibility is to express opinions on these financial statements, on the financial statement schedule, and on the Company's internal control over financial reporting based on our integrated audits. We conducted our audits in accordance with the standards of the Public Company Accounting Oversight Board (United States). Those standards require that we plan and perform the audits to obtain reasonable assurance about whether the financial statements are free of material misstatement and whether effective internal control over financial reporting was maintained in all material respects. Our audits of the financial statements included examining, on a test basis, evidence supporting the amounts and disclosures in the financial statements, assessing the accounting principles used and significant estimates made by management, and evaluating the overall financial statement presentation. Our audit of internal control over financial reporting included obtaining an understanding of internal control over financial reporting, assessing the risk that a material weakness exists, and testing and evaluating the design and operating effectiveness of internal control based on the assessed risk. Our audits also included performing such other procedures as we considered necessary in the circumstances. We believe that our audits provide a reasonable basis for our opinions.

A company's internal control over financial reporting is a process designed to provide reasonable assurance regarding the reliability of financial reporting and the preparation of financial statements for external purposes in accordance with generally accepted accounting principles. A company's internal control over financial reporting includes those policies and procedures that (i) pertain to the maintenance of records that, in reasonable detail, accurately and fairly reflect the transactions and dispositions of the assets of the company; (ii) provide reasonable assurance that transactions are recorded as necessary to permit preparation of financial statements in accordance with generally accepted accounting principles, and that receipts and expenditures of the company are being made only in accordance with authorizations of management and directors of the company; and (iii) provide reasonable assurance regarding prevention or timely detection of unauthorized acquisition, use, or disposition of the company's assets that could have a material effect on the financial statements.

Because of its inherent limitations, internal control over financial reporting may not prevent or detect misstatements. Also, projections of any evaluation of effectiveness to future periods are subject to the risk that controls may become inadequate because of changes in conditions, or that the degree of compliance with the policies or procedures may deteriorate.

/s/ PricewaterhouseCoopers LLP

Los Angeles, California March 6, 2017

# Ducommun Incorporated and Subsidiaries Consolidated Balance Sheets

(In thousands, except share and per share data)

Decem	her	31
Decem	ncı	JI,

	December 31,			
		2016		2015
Assets				
Current Assets				
Cash and cash equivalents	\$	7,432	\$	5,454
Accounts receivable (less allowance for doubtful accounts of \$495 and \$359 at December 31, 2016 and 2015, respectively)		76,239		77,089
Inventories		119,896		115,404
Production cost of contracts		11,340		10,290
Other current assets		11,034		13,389
Assets held for sale		_		41,636
Total Current Assets		225,941		263,262
Property and Equipment, Net		101,590		96,551
Goodwill		82,554		82,554
Intangibles, Net		101,573		110,621
Non-Current Deferred Income Taxes		286		324
Other Assets		3,485		3,769
Total Assets	\$	515,429	\$	557,081
Liabilities and Shareholders' Equity				
Current Liabilities				
Current portion of long-term debt	\$	3	\$	26
Accounts payable		57,024		40,343
Accrued liabilities		29,279		36,458
Liabilities held for sale		_		6,780
Total Current Liabilities		86,306		83,607
Long-Term Debt, Less Current Portion		166,896		240,661
Non-Current Deferred Income Taxes		31,417		28,125
Other Long-Term Liabilities		18,707		18,954
Total Liabilities		303,326		371,347
Commitments and Contingencies (Notes 13, 16)				
Shareholders' Equity				
Common stock - \$0.01 par value; 35,000,000 shares authorized; 11,193,813 and 11,084,318 shares issued and outstanding at December 31, 2016 and 2015, respectively		112		111
Additional paid-in capital		76,783		75,200
Retained earnings		141,287		116,026
Accumulated other comprehensive loss		(6,079)		(5,603)
Total Shareholders' Equity		212,103		185,734
Total Liabilities and Shareholders' Equity	\$	515,429	\$	557,081

See accompanying notes to consolidated financial statements.

# Ducommun Incorporated and Subsidiaries Consolidated Statements of Operations

(In thousands, except per share amounts)

Years Ended December 31,

		2016		2015	2014
Net Revenues	\$	550,642	\$	666,011	\$ 742,045
Cost of Sales		444,449		565,219	601,713
Gross Profit	<u>-</u>	106,193	-	100,792	140,332
Selling, General and Administrative Expenses		77,625		85,921	88,565
Goodwill Impairment		_		57,243	_
Intangible Asset Impairment		_		32,937	_
Operating Income (Loss)	<u>-</u>	28,568	-	(75,309)	51,767
Interest Expense		(8,274)		(18,709)	(28,077)
Gain on Divestitures, Net		17,604		_	_
Loss on Extinguishment of Debt		_		(14,720)	_
Other Income, Net		215		2,148	2,550
Income (Loss) Before Taxes		38,113		(106,590)	26,240
Income Tax Expense (Benefit)		12,852		(31,711)	6,373
Net Income (Loss)	\$	25,261	\$	(74,879)	\$ 19,867
Earnings (Loss) Per Share					
Basic earnings (loss) per share	\$	2.27	\$	(6.78)	\$ 1.82
Diluted earnings (loss) per share	\$	2.24	\$	(6.78)	\$ 1.79
Weighted-Average Number of Shares Outstanding					
Basic		11,151		11,047	10,897
Diluted		11,299		11,047	11,126

 $See\ accompanying\ notes\ to\ consolidated\ financial\ statements.$ 

# Ducommun Incorporated and Subsidiaries Consolidated Statements of Comprehensive Income (Loss)

(In thousands)

Years Ended December 31, 2016 2015 2014 Net Income (Loss) 25,261 (74,879) \$ 19,867 Other comprehensive (loss) income, net of tax: Pension Adjustments: Amortization of actuarial loss included in net income, net of tax benefit of \$283, \$330, and \$156 for 2016, 2015, and 2014, respectively 479 557 263 Actuarial (loss) gain arising during the period, net of tax (benefit) expense of \$(413), \$300, and \$(1,810) for 2016, 2015, and 2014, respectively (650)491 (3,052)Decrease in net unrealized gains and losses on cash flow hedges, net of tax benefit of \$180, \$0, and \$0 for 2016, 2015, and 2014, respectively (305)Other Comprehensive (Loss) Income, Net of Tax 1,048 (476)(2,789)Comprehensive Income (Loss), Net of Tax \$ 24,785 (73,831)17,078

See accompanying notes to consolidated financial statements.

# Ducommun Incorporated and Subsidiaries Consolidated Statements of Changes in Shareholders' Equity

(In thousands, except share data)

	Shares Outstanding	ommon Stock	 Treasury Stock	 Additional Paid-In Capital	 Retained Earnings	 Accumulated Other Comprehensive Loss	Sì	Total hareholders' Equity
Balance at December 31, 2013	10,816,754	\$ 110	\$ (1,924)	\$ 68,909	\$ 171,038	\$ (3,862)	\$	234,271
Net income	_	_	_	_	19,867	_		19,867
Other comprehensive loss, net of tax	_	_	_	_	_	(2,789)		(2,789)
Stock options exercised	117,149	1	_	2,275		_		2,276
Stock repurchased related to the exercise of stock options	(34,597)	(1)	_	(919)	_	_		(920)
Stock awards vested	52,962	1	_	(1)	_	_		_
Stock-based compensation	_	_	_	3,725	_	_		3,725
Excess tax benefits from share-based compensation	_	_	_	140	_	_		140
Retirement of treasury stock	_	(1)	1,924	(1,923)	_	_		_
Balance at December 31, 2014	10,952,268	\$ 110	\$ _	\$ 72,206	\$ 190,905	\$ (6,651)	\$	256,570
Net loss	_	_	_	_	(74,879)	_		(74,879)
Other comprehensive income, net of tax	_	_	_	_		1,048		1,048
Stock options exercised	167,523	1	_	3,083	_	_		3,084
Stock repurchased related to the exercise of stock options	(137,194)	(1)	_	(4,209)		_		(4,210)
Stock awards vested	101,721	1	_	(1)	_	_		_
Stock-based compensation	_	_	_	3,495	_	_		3,495
Excess tax benefits from share-based compensation	_	_	_	626	_	_		626
Balance at December 31, 2015	11,084,318	\$ 111	\$ _	\$ 75,200	\$ 116,026	\$ (5,603)	\$	185,734
Net income	_	_	_	_	25,261	_		25,261
Other comprehensive income, net of tax	_	_	_	_	_	(476)		(476)
Stock options exercised	132,325	1	_	2,121	_	_		2,122
Stock repurchased related to the exercise of stock options	(151,916)	(1)	_	(3,464)	_	_		(3,465)
Stock awards vested	129,086	1	_	(1)	_	_		_
Stock-based compensation	_	_	_	3,007	_	_		3,007
Tax shortfall from share-based compensation	_	_	_	(80)	_	_		(80)
Balance at December 31, 2016	11,193,813	\$ 112	\$ _	\$ 76,783	\$ 141,287	\$ (6,079)	\$	212,103

 $See\ accompanying\ notes\ to\ consolidated\ financial\ statements.$ 

# Ducommun Incorporated and Subsidiaries Consolidated Statements of Cash Flows (In thousands)

			Years E	nded December 31,	,	
Cash Flows from Operating Activities		2016		2015		2014
Net Income (Loss)	\$	25,261	\$	(74,879)	\$	19,867
Adjustments to Reconcile Net Income (Loss) to	Ψ	25,201	Ψ	(74,075)	Ψ	15,007
Net Cash Provided by Operating Activities:						
Depreciation and amortization		22,860		26,846		29,024
Gain on divestitures, net		(17,604)				
Goodwill impairment		(17,001)		57,243		_
Intangible asset impairment		_		32,937		_
Stock-based compensation expense		3,007		3,495		3,725
Deferred income taxes		3,519		(29,110)		345
Excess tax benefits from stock-based compensation		(248)		(626)		(140)
Provision for (recovery of) doubtful accounts		112		132		(237)
Noncash loss on extinguishment of debt		_		4,970		(_5,)
Other		(7,204)		5,628		(5,713)
Changes in Assets and Liabilities:		(/,=0.)		3,020		(5,715)
Accounts receivable		3,220		4,444		1,086
Inventories		(5,182)		20,985		(2,335)
Production cost of contracts		(1,536)		330		(3,513)
Other assets		2,974		5,884		4,800
Accounts payable		15,055		(13,978)		410
Accrued and other liabilities		(966)		(20,623)		6,103
Net Cash Provided by Operating Activities	<u> </u>	43,268		23,678		53,422
Cash Flows from Investing Activities		75,200		25,070		33,722
Purchases of property and equipment		(17,001)		(15,891)		(18,096)
Proceeds from sale of assets		16		904		(10,030)
Insurance recoveries related to property and equipment				1,510		2,550
Proceeds from divestitures		51,893		1,510		2,550
Net Cash Provided by (Used in) Investing Activities		34,908		(13,477)		(15,455)
Cash Flows from Financing Activities		34,300		(13,477)		(13,433)
-		71 900		6E 000		
Borrowings from senior secured revolving credit facility		71,800		65,000		(42 650)
Repayment of senior secured revolving credit facility		(71,800)		(65,000)		(42,650)
Borrowings from term loan		(75,000)		275,000		
Repayments of senior unsecured notes and term loans		(75,000)		(320,000)		_
Repayments of other debt  Debt issuance costs		(23)		(26)		_
Excess tax benefits from stock-based compensation		248		(4,848) 626		140
Net (cash paid) proceeds from issuance of common stock under stock plans		(1,423)				1,356
Net Cash Used in Financing Activities				(1,126)	_	
		(76,198)		(50,374)		(41,154)
Net Increase (Decrease) in Cash and Cash Equivalents		1,978		(40,173)		(3,187)
Cash and Cash Equivalents at Beginning of Year	ф.	5,454	Φ.	45,627	Φ.	48,814
Cash and Cash Equivalents at End of Year	\$	7,432	\$	5,454	\$	45,627
Supplemental Disclosures of Cash Flow Information						
Interest paid	\$	6,877	\$	26,501	\$	25,105
Taxes paid	\$	9,778	\$	1,150	\$	3,476
Non-cash activities:						
Purchases of property and equipment not yet paid	\$	3,241	\$	1,549	\$	1,458

See accompanying notes to consolidated financial statements.

# DUCOMMUN INCORPORATED AND SUBSIDIARIES NOTES TO CONSOLIDATED FINANCIAL STATEMENTS

#### **Note 1. Summary of Significant Accounting Policies**

#### **Description of Business**

We are a leading global provider of engineering and manufacturing services for high-performance products and high-cost-of failure applications used primarily in the aerospace, defense, industrial, medical, and other industries. Our subsidiaries are organized into two primary businesses: Electronic Systems segment and Structural Systems segment, each of which is a reportable operating segment. Electronic Systems designs, engineers and manufactures high-reliability products used in worldwide technology-driven markets including aerospace, defense, industrial, medical, and other end-use markets. Electronic Systems' product offerings range from prototype development to complex assemblies. Structural Systems designs, engineers and manufactures large, complex contoured aerospace structural components and assemblies and supplies composite and metal bonded structures and assemblies. Structural Systems' products are used on commercial aircraft, military fixed-wing aircraft and military and commercial rotary-wing aircraft. All reportable operating segments follow the same accounting principles.

#### Basis of Presentation

The consolidated financial statements include the accounts of Ducommun Incorporated and its subsidiaries ("Ducommun," the "Company," "we," "us" or "our"), after eliminating intercompany balances and transactions.

In the opinion of management, all adjustments, consisting of recurring accruals, have been made that are necessary to fairly state our consolidated financial position, results of operations, comprehensive income (loss) and cash flows in accordance with accounting principles generally accepted in the United States of America ("GAAP").

Our fiscal quarters typically end on the Saturday closest to the end of March, June and September for the first three fiscal quarters of each year, and ends on December 31 for our fourth fiscal quarter. As a result of using fiscal quarters for the first three quarters combined with leap years, our first and fourth fiscal quarters can range between 12 1/2 weeks to 13 1/2 weeks while the second and third fiscal quarters remain at a constant 13 weeks per fiscal quarter.

#### Use of Estimates

Certain amounts and disclosures included in the consolidated financial statements required management to make estimates and judgments that affect the amount of assets, liabilities (including forward loss reserves), revenues and expenses, and related disclosures of contingent assets and liabilities. These estimates are based on historical experience and on various other assumptions that are believed to be reasonable under the circumstances, the results of which form the basis for making judgments about the carrying values of assets and liabilities that are not readily apparent from other sources. Actual results could differ from these estimates.

#### Reclassifications

Certain prior period amounts have been reclassified to conform to current year's presentation.

# Revision of 2015 Financial Statements

During the fourth quarter of 2016, we determined that we improperly calculated the tax impact of the goodwill impairment charge recorded in the fourth quarter of 2015. As a result, \$1.6 million was incorrectly recorded as a deferred tax asset as of December 31, 2015, however, this amount should have decreased our income tax benefit for the year ended December 31, 2015. Therefore, we have revised our December 31, 2015 consolidated balance sheet to increase non-current deferred tax liabilities by \$1.6 million and revised our consolidated statement of operations for the year ended December 31, 2015 to increase our net loss by \$1.6 million. We have also revised all related footnote disclosures in these consolidated financial statements to correct this error. This error had no effect on net cash provided by operating activities on our consolidated cash flow statement for the year ended December 31, 2015. We assessed the materiality of this error and do not believe it is material to any prior interim or annual periods.

#### Fair Value

We measure certain assets and liabilities at fair value based on the exchange price that would be received for an asset or paid to transfer a liability (exit price) in the principal or most advantageous market for the asset or liability in an orderly transaction between market participants. See Note 3 for further information.

#### Cash Equivalents

Cash equivalents consist of highly liquid instruments purchased with original maturities of three months or less. These assets are valued at cost, which approximates fair value, which we classify as Level 1. See Fair Value above.

#### **Derivative Instruments**

We recognize derivative instruments on our consolidated balance sheets at their fair value. On the date that we enter into a derivative contract, we designate the derivative instrument as a fair value hedge, a cash flow hedge, a hedge of a net investment in a foreign operation, or a derivative instrument that will not be accounted for using hedge accounting methods. As of December 31, 2016 and December 31, 2015, all of our derivative instruments were designated as cash flow hedges.

We record changes in the fair value of a derivative instrument that is highly effective and that is designated and qualifies as a cash flow hedge in other comprehensive income (loss), net of tax until our earnings are affected by the variability of cash flows of the underlying hedge. We record any hedge ineffectiveness and amounts excluded from effectiveness testing in current period earnings within interest expense. We report changes in the fair values of derivative instruments that are not designated or do not qualify for hedge accounting in current period earnings. We classify cash flows from derivative instruments on the consolidated statements of cash flows in the same category as the item being hedged or on a basis consistent with the nature of the instrument.

When we determine that a derivative instrument is not highly effective as a hedge, we discontinue hedge accounting prospectively. In all situations in which we discontinue hedge accounting and the derivative instrument remains outstanding, we will carry the derivative instrument at its fair value on our consolidated balance sheets and recognize subsequent changes in its fair value in our current period earnings.

#### Allowance for Doubtful Accounts

We maintain an allowance for doubtful accounts for estimated losses from the inability of customers to make required payments. The allowance for doubtful accounts is evaluated periodically based on the aging of accounts receivable, the financial condition of customers and their payment history, historical write-off experience and other assumptions, such as current assessment of economic conditions.

#### **Inventories**

Inventories are stated at the lower of cost or market with cost being determined using a moving average cost basis for raw materials and actual cost for work-in-process and finished goods, with units being relieved from inventory and charged to cost of sales on a first-in, first-out basis. Market value for raw materials is based on replacement cost and for other inventory classifications it is based on net realizable value. Inventoried costs include raw materials, outside processing, direct labor and allocated overhead, adjusted for any abnormal amounts of idle facility expense, freight, handling costs, and wasted materials (spoilage) incurred. Costs under long-term contracts are accumulated into, and removed from, inventory on the same basis as other contracts. We assess the inventory carrying value and record write-downs, if necessary, to its net realizable value based on customer orders on hand, and internal demand forecasts using management's best estimates given information currently available. We maintain a reserve for excess and obsolete inventories and inventories that are carried at costs that are higher than their estimated net realizable values.

We net progress payments from customers related to inventory purchases against inventories in the consolidated balance sheets.

# **Production Cost of Contracts**

Production cost of contracts includes non-recurring production costs, such as design and engineering costs, and tooling and other special-purpose machinery necessary to build parts as specified in a contract. Production costs of contracts are recorded to cost of goods sold using the units of delivery method. We review long-lived assets within production costs of contracts for impairment on an annual basis (which we perform during the fourth quarter) or when events or changes in circumstances indicate that the carrying value of our long-lived assets may not be recoverable. An impairment charge is recognized when the carrying value of an asset exceeds the projected undiscounted future cash flows expected from its use and disposal. As of December 31, 2016 and 2015, production costs of contracts were \$11.3 million and \$10.3 million, respectively.

#### Assets Held For Sale

In the fourth quarter of 2015, we made the decision to sell our Huntsville, Alabama and Iuka, Mississippi (collectively, "Miltec") operations and our Pittsburgh, Pennsylvania operation, both of which are part of our Electronic Systems operating segment, and as a result, we met the criteria for assets held for sale. However, the proposed sale of these two operations did not represent a strategic shift in our business and thus, were included in the ongoing operating results in the consolidated statements of operations for all periods presented.

On January 22, 2016, we entered into an agreement, and completed the sale on the same date, to sell our operation located in Pittsburgh, Pennsylvania for a final sales price of \$38.6 million in cash. We divested this facility as part of our overall strategy to streamline operations, which includes consolidating our footprint. Net assets sold were \$24.0 million, net liabilities sold were \$4.0 million, and direct transaction costs incurred were \$0.3 million, resulting in a gain on divestiture of \$18.3 million.

In February 2016, we entered into an agreement to sell our Miltec operation for a final sales price of \$13.3 million, in cash. We divested this facility as part of our overall strategy to streamline operations, which includes consolidating our footprint. We completed the sale on March 25, 2016. Net assets sold were \$15.4 million, net liabilities sold were \$2.7 million, and direct transaction costs incurred were \$1.3 million, resulting in a loss on divestiture of \$0.7 million.

The carrying values of the major classes of assets and liabilities related to these assets held for sale were as follows:

	(In the	ousands)	)
	ember 31, 2016	De	ecember 31, 2015
Assets			
Accounts receivable (less allowance for doubtful accounts of zero and \$24 at December 31, 2016 and December 31, 2015, respectively)	\$ _	\$	9,395
Inventory	_		6,453
Deferred income taxes	_		1,246
Other current assets			3,315
Total current assets	_		20,409
Property and equipment, net of accumulated depreciation of zero and \$8,509 at December 31, 2016 and December 31, 2015, respectively	_		1,941
Goodwill	_		17,772
Other Intangible Assets	_		1,514
	\$ 	\$	41,636
Liabilities			
Accounts payable	\$ _	\$	4,836
Accrued liabilities	 _		1,944
	\$	\$	6,780

#### Property and Equipment and Depreciation

Property and equipment, including assets recorded under capital leases, are recorded at cost. Depreciation and amortization are computed using the straight-line method over the estimated useful lives of the related assets, or the lease term if shorter for leasehold improvements. Repairs and maintenance are charged to expense as incurred. We evaluate long-lived assets for recoverability considering undiscounted cash flows, when significant changes in conditions occur, and recognize impairment losses if any, based upon the fair value of the assets.

#### Goodwill and Indefinite-Lived Intangible Asset

Goodwill is tested for impairment utilizing a two-step method. In the first step, we determine the fair value of the reporting unit using expected future discounted cash flows and market valuation approaches considering comparable Company revenue and Earnings Before Interest, Taxes, Depreciation and Amortization ("EBITDA") multiples. If the carrying value of the reporting unit exceeds its fair value, we then perform the second step of the impairment test to measure the amount of the goodwill impairment loss, if any. The second step requires fair valuation of all the reporting unit's assets and liabilities in a manner similar to a purchase price allocation, with any residual fair value being allocated to goodwill. This residual fair value of goodwill is then compared to the carrying value of goodwill to determine impairment. An impairment charge will be recognized equal to the excess of the carrying value of goodwill over the implied fair value of goodwill.

In 2015, as a result of the annual goodwill impairment test, we recorded \$57.2 million of goodwill impairment to the Structural Systems operating segment reducing the goodwill carrying value to zero as of December 31, 2015. See Note 7 for further information.

We review our indefinite-lived intangible asset for impairment on an annual basis or when events or changes in circumstances indicate that the carrying value of our intangible asset may not be recoverable. We may first assess qualitative factors to determine whether it is more likely than not that an indefinite-lived intangible asset is impaired as a basis for determining whether it is necessary to perform the quantitative impairment test. Impairment indicators include, but are not limited to, cost factors, financial performance, adverse legal or regulatory developments, industry and market conditions and general economic conditions. If the carrying amount of the indefinite-lived intangible asset exceeds its fair value, we would recognize an impairment loss in the amount of such excess. In performing our annual impairment test in the fourth quarter of 2015, we concluded the fair value of the indefinite-lived rade name to be zero as a result of divesting businesses in Electronic Systems and our discontinuation of the use of the trade name. Thus, we recorded a \$32.9 million of trade name impairment to the Electronic Systems trade name carrying value to decrease its trade name carrying value to zero as of December 31, 2015. See Note 7 for further information.

#### Other Intangible Assets

We amortize purchased other intangible assets with finite lives over the estimated economic lives of the assets, ranging from fourteen to eighteen years generally using the straight-line method. The value of other intangibles acquired through business combinations has been estimated using present value techniques which involve estimates of future cash flows. We evaluate other intangible assets for recoverability considering undiscounted cash flows, when significant changes in conditions occur, and recognize impairment losses, if any, based upon the estimated fair value of the assets.

#### **Accumulated Other Comprehensive Loss**

Accumulated other comprehensive loss, as reflected in the consolidated balance sheets under the equity section, was composed of cumulative pension and retirement liability adjustments, net of tax, and change in net unrealized gains and losses on cash flow hedges, net of tax.

#### **Revenue Recognition**

Except as described below, we recognize revenue, including revenue from products sold under long-term contracts, when persuasive evidence of an arrangement exists, the price is fixed or determinable, collection is reasonably assured and delivery of products has occurred or services have been rendered.

We have a significant number of contracts for which we recognize revenue under the contract method of accounting and record revenues and cost of sales on each contract in accordance with the percentage-of-completion method of accounting, using the units-of-delivery method. Under the units-of-delivery method, revenue is recognized based upon the number of units delivered during a period and the costs are recognized based on the actual costs allocable to the delivered units. Costs allocable to undelivered units are reported on the balance sheet as inventory. This method is used in circumstances in which a company produces units of a basic product under production-type contracts in a continuous or sequential production process to buyers' specifications. These contracts are primarily fixed-price contracts that vary widely in terms of size, length of performance period, and expected gross profit margins.

#### **Provision for Estimated Losses on Contracts**

We record provisions for the total anticipated losses on contracts considering total estimated costs to complete the contract compared to total anticipated revenues in the period in which such losses are identified. The provisions for estimated losses on contracts require management to make certain estimates and assumptions, including those with respect to the future revenue under a contract and the future cost to complete the contract. Management's estimate of the future cost to complete a contract may include assumptions as to improvements in manufacturing efficiency, reductions in operating and material costs, and our ability to resolve claims and assertions with our customers. If any of these or other assumptions and estimates do not materialize in the future, we may be required to record additional provisions for estimated losses on contracts.

In 2015, we recorded a charge in Structural Systems related to estimated cost overruns as a result of a change in the contract requirements for the remaining contractual period for a regional jet program of \$10.0 million. This amount was recorded as part of cost of goods sold in our results of operations and increased accrued liabilities by \$7.6 million and other long-term liabilities by \$2.4 million.

#### **Income Taxes**

Deferred tax assets and liabilities are recognized, using enacted tax rates, for the expected future tax consequences of temporary differences between the book and tax bases of recorded assets and liabilities, operating losses and tax credit carryforwards. Deferred tax assets are evaluated quarterly and are reduced by a valuation allowance if it is more likely than not that some portion or all of the deferred tax assets will not be realized.

Tax positions taken or expected to be taken in a tax return are recognized when it is more-likely-than-not, based on technical merits, to be sustained upon examination by taxing authorities. The amount recognized is measured as the largest amount of benefit that is greater than 50% likely of being realized upon ultimate settlement, including resolution of related appeals and/or litigation process, if any.

We elected to early adopt ASU 2015-17, "Income Taxes (Topic 740): Balance Sheet Classification of Deferred Taxes" and on a prospective basis for the year ended December 31, 2015.

### **Litigation and Commitments**

In the normal course of business, we are defendants in certain litigation, claims and inquiries, including matters relating to environmental laws. In addition, we make various commitments and incur contingent liabilities. Management's estimates regarding contingent liabilities could differ from actual results.

#### **Environmental Liabilities**

Environmental liabilities are recorded when environmental assessments and/or remedial efforts are probable and costs can be reasonably estimated. Generally, the timing of these accruals coincides with the completion of a feasibility study or our commitment to a formal plan of action. Further, we review and update our environmental accruals as circumstances change and/or additional information is obtained that reasonably could be expected to have a meaningful effect on the outcome of a matter or the estimated cost thereof.

#### Accounting for Stock-Based Compensation

We measure and recognize compensation expense for share-based payment transactions to our employees and non-employees at their estimated fair value. The expense is measured at the grant date, based on the calculated fair value of the share-based award, and is recognized over the requisite service period (generally the vesting period of the equity award). The fair value of stock options are determined using the Black-Scholes-Merton ("Black-Scholes") valuation model, which requires assumptions and judgments regarding stock price volatility, risk-free interest rates, and expected options terms. Management's estimates could differ from actual results. The fair value of unvested stock awards is determined based on the closing price of the underlying common stock on the date of grant.

#### Earnings (Loss) Per Share

Basic earnings per share are computed by dividing income available to common shareholders by the weighted-average number of common shares outstanding in each period. Diluted earnings per share are computed by dividing income available to common shareholders plus income associated with dilutive securities by the weighted-average number of common shares outstanding, plus any potential dilutive shares that could be issued if exercised or converted into common stock in each period.

The net earnings (loss) and weighted-average number of common shares outstanding used to compute earnings (loss) per share were as follows:

(In thousands, except per share data) Years Ended December 31,

	2016	2015	2014
Net income (loss)	\$ 25,261	\$ (74,879)	\$ 19,867
Weighted-average number of common shares outstanding			
Basic weighted-average common shares outstanding	11,151	11,047	10,897
Dilutive potential common shares	148	_	229
Diluted weighted-average common shares outstanding	11,299	11,047	11,126
Earnings (loss) per share			
Basic	\$ 2.27	\$ (6.78)	\$ 1.82
Diluted	\$ 2.24	\$ (6.78)	\$ 1.79

Potentially dilutive stock options and stock units to purchase common stock, as shown below, were excluded from the computation of diluted earnings per share because their inclusion would have been anti-dilutive. However, these shares may be potentially dilutive common shares in the future.

		Years Ended December 31	,
	2016	2015	2014
Stock options and stock units	553	778	218

(In thousands)

#### **Recent Accounting Pronouncements**

#### New Accounting Guidance Adopted in 2016

In August 2015, the FASB issued ASU 2015-15, "Imputation of Interest (Subtopic 835-30)" ("ASU 2015-15"), which provides guidance on the presentation and subsequent measurement of debt issuance costs associated with line-of-credit arrangements. Other guidance does not address presentation or subsequent measurement of debt issuance costs related to line-of-credit arrangements. Thus, the SEC staff would not object to an entity deferring and presenting debt issuance costs as an asset and subsequently amortizing the deferred debt issuance costs ratably over the term of the line-of-credit arrangement, regardless of whether there are any outstanding borrowings on the line-of-credit arrangement. The new guidance was effective for us beginning January 1, 2016. We did not have debt issuance costs associated with line-of-credit arrangements and thus, the adoption of this new guidance did not have a significant impact on our consolidated financial statements.

In June 2015, the FASB issued ASU 2015-10, "Technical Corrections and Improvements" ("ASU 2015-10"), which covers a wide range of Topics in the Codification. The amendments in ASU 2015-10 represent changes to make minor corrections or minor improvements to the Codification that are not expected to have a significant effect on current accounting practice or create a significant administrative cost on most entities. The amendments in this new guidance that require transition guidance were effective for us beginning January 1, 2016. The adoption of this standard did not have a significant impact on our consolidated financial statements.

In June 2015, the FASB issued ASU 2015-7, "Fair Value Measurement (820): Disclosures for Investments in Certain Entities That Calculate Net Asset Value per Share (or Its Equivalent)" ("ASU 2015-7"), which permits a reporting entity, as a practical expedient, to measure the fair value of certain investments using the net asset value per share of the investment. The amendments in ASU 2015-7 remove the requirement to categorize investments for which fair values are measured using the net asset value per share practical expedient. It also limits disclosures to investments for which the entity has elected to measure the fair value using the practical expedient. The new guidance was effective for us beginning January 1, 2016.. As a result of the adoption of this new guidance, we are disclosing certain investments using the net asset value per share of the investment and prior amounts have been reclassified to conform to current year presentation. See Note 12.

In April 2015, the FASB issued ASU 2015-05, "Intangibles - Goodwill and Other - Internal-Use Software (Subtopic 350-40): Customer's Accounting for Fees Paid in a Cloud Computing Arrangement" ("ASU 2015-05"), which provides guidance on fees paid by a customer in a cloud computing arrangement. If a cloud computing arrangement includes a software license, the customer should account for the software license element of the arrangement consistent with the acquisition of other software licenses. If a cloud computing arrangement does not include a software license, the customer should account for the arrangement as a service contract. The new guidance was effective for us beginning January 1, 2016. The adoption of this standard did not have a significant impact on our consolidated financial statements.

In April 2015, the FASB issued ASU 2015-03, "Interest - Imputation of Interest (Subtopic 835-30): Simplifying the Presentation of Debt Issuance Costs" ("ASU 2015-03"), which changes the presentation of debt issuance costs in financial statements. Under ASU 2015-03, an entity presents such costs in the balance sheet as a direct deduction from the related debt liability rather than as an asset. Amortization of those costs is reported as interest expense. The new guidance was effective for us beginning January 1, 2016. As a result of the adoption of this new guidance, we reclassed \$3.1 million of debt issuance costs against \$170.0 million of total debt as of December 31, 2016 and prior period amounts have been reclassified to conform to current year presentation. See Note 9.

In January 2015, the FASB issued ASU 2015-01, "Income Statement - Extraordinary and Unusual Items (Subtopic 225-20)" ("ASU 2015-01"), which eliminates from U.S. GAAP the concept of extraordinary items. Current guidance requires separate classification, presentation, and disclosure of extraordinary events and transactions. In addition, an event or transaction is presumed to be an ordinary and usual activity of the reporting entity unless evidence clearly supports its classification as an extraordinary item. The new guidance was effective for us beginning January 1, 2016. The adoption of this standard did not have a significant impact on our consolidated financial statements.

In August 2014, the FASB issued ASU 2014-15, "Presentation of Financial Statements - Going Concern (Subtopic 205-40): Disclosure of Uncertainties about an Entity's Ability to Continue as a Going Concern" ("ASU 2014-15"), which defines

management's responsibility to evaluate whether there is substantial doubt about a company's ability to continue as a going concern. ASU 2014-15 also provide principles and definitions that are intended to reduce diversity in the timing and content of disclosures in the financial statement footnotes. The new guidance was effective for us for our annual year ending December 31, 2016, and interim periods beginning January 1, 2017. The adoption of this standard did not have a significant impact on our consolidated financial statements.

In June 2014, the FASB issued ASU 2014-12, "Compensation - Stock Compensation (Topic 718): Accounting for Share-Based Payments When the Terms of an Award Provide that a Performance Target Could be Achieved after the Requisite Service Period" ("ASU 2014-12"), which requires that a performance target that affects vesting, and that could be achieved after the requisite service period, be treated as a performance condition. Thus, the performance target should not be reflected in estimating the grant date fair value of the award. This update further clarifies that compensation cost should be recognized in the period in which it becomes probable that the performance target will be achieved and should represent the compensation cost attributable to the period(s) for which the requisite service has already been rendered. The new guidance was effective for us beginning January 1, 2016. The adoption of this standard did not have a significant impact on our consolidated financial statements.

#### Recently Issued Accounting Standards

In January 2017, the FASB issued ASU 2017-04, "Intangibles - Goodwill and Other (Topic 350): Simplifying the Test for Goodwill Impairment" ("ASU 2017-04"), which simplifies the subsequent measurement of goodwill, the amendments eliminate Step Two from the goodwill impairment test. The annual, or interim, goodwill impairment test is performed by comparing the fair value of a reporting unit with its carrying amount. An impairment charge should be recognized for the amount by which the carrying amount exceeds the reporting unit's fair value; however, the loss recognized should not exceed the total amount of goodwill allocated to that reporting unit. In addition, income tax effects from any tax deductible goodwill on the carrying amount of the reporting unit should be considered when measuring the goodwill impairment loss, if applicable. The amendments also eliminate the requirements for any reporting unit with a zero or negative carrying amount to perform a qualitative assessment and, if it fails that qualitative test, to perform Step Two of the goodwill impairment test. An entity still has the option to perform the qualitative assessment for a reporting unit to determine if the quantitative impairment test is necessary. The new guidance is effective for annual or interim goodwill impairment tests in fiscal years beginning after December 15, 2019. Early adoption is permitted for interim or annual goodwill impairment tests performed on testing dates after January 1, 2017. We are evaluating the impact of this standard.

In January 2017, the FASB issued ASU 2017-01, "Business Combinations (Topic 805): Clarifying the Definition of a Business" ("ASU 2017-01"), which clarify the definition of a business with the objective of adding guidance to assist entities with evaluating whether transactions should be accounted for as acquisitions (or disposals) of businesses. The new guidance is effective for annual periods beginning after December 15, 2017, including interim periods within those annual periods, which will be our interim period beginning January 1, 2018. We are evaluating the impact of this standard.

In December 2016, the FASB issued ASU 2016-20, "Technical Corrections and Improvements to Topic 606, Revenue from Contracts with Customers" ("ASU 2016-20"), which cover a variety of Topics in the Codification related to the new revenue recognition standard (ASU 2014-09). The amendments in ASU 2016-20 represent changes to make minor corrections or minor improvements to the Codification that are not expected to have a significant effect on current accounting practice or create a significant administrative cost to most entities. The new guidance is effective for annual periods beginning after December 15, 2017, including interim periods within those annual periods, which will be our interim period beginning January 1, 2018. We are evaluating the impact of this standard.

In December 2016, the FASB issued ASU 2016-19, "Technical Corrections and Improvements" ("2016-19"), which cover a variety of Topics in the Codification. The amendments in ASU 2016-19 represent changes to make corrections or improvements to the Codification that are not expected to have a significant effect on current accounting practice or create a significant administrative cost to most entities. The new guidance is effective for annual periods beginning after December 15, 2016, including interim periods within those annual periods, which will be our interim period beginning January 1, 2017. We are evaluating the impact of this standard and currently do not anticipate it will have a significant impact on our consolidated financial statements.

In August 2016, the FASB issued ASU 2016-15, "Statement of Cash Flows (Topic 230): Classification of Certain Cash Receipts and Cash Payments" ("ASU 2016-15"), which addresses the following eight specific cash flow issues: Debt prepayment or debt extinguishment costs; settlement of zero-coupon debt instruments or other debt instruments with coupon interest rates that are insignificant in relation to the effective interest rate of the borrowing; contingent consideration payments made after a business combination; proceeds from the settlement of insurance claims; proceeds from the settlement of corporate-owned life insurance policies ("COLIs") (including bank-owned life insurance policies ["BOLIs"]); distributions received from equity method investees; beneficial interests in securitization transactions; and separately identifiable cash flows and application of the predominance principle. The new guidance is effective for annual periods beginning after December 15,

2017, including interim periods within those annual periods, which will be our interim period beginning January 1, 2018. We are evaluating the impact of this standard.

In May 2016, the FASB issued ASU 2016-12, "Revenue from Contracts with Customers (Topic 606): Narrow-Scope Improvements and Practical Expedients" ("ASU 2016-12"), which amends the guidance in the new revenue standard on collectability, noncash consideration, presentation of sales tax, and transition. The amendments are intended to address implementation issues and provide additional practical expedients to reduce the cost and complexity of applying the new revenue standard. The new guidance is effective for annual periods beginning after December 15, 2017, including interim periods within those annual periods, which will be our interim period beginning January 1, 2018. Early adoption is permitted only as of annual reporting periods beginning after December 15, 2016, including interim reporting periods with that reporting period. We are evaluating the impact of this standard.

In May 2016, the FASB issued ASU 2016-11, "Revenue Recognition (Topic 605) and Derivatives and Hedging (Topic 815): Rescission of SEC Guidance Because of Accounting Standards Updates 2014-09 and 2014-06 Pursuant to Staff Announcements at the March 3, 2016 EITF Meeting" ("ASU 2016-11"), which clarifies revenue and expense recognition for freight costs, accounting for shipping and handling fees and costs, and accounting for consideration given by a vendor to a customer. The new guidance is effective for annual periods beginning after December 15, 2017, including interim periods within those annual periods, which will be our interim period beginning January 1, 2018. Early adoption is permitted only as of annual reporting periods beginning after December 15, 2016, including interim reporting periods with that reporting period. We are evaluating the impact of this standard.

In April 2016, the FASB issued ASU 2016-10, "Revenue from Contracts with Customers (Topic 606): Identifying Performance Obligations and Licensing" ("ASU 2016-10"), which clarifies the following two aspects of Topic 606: (a) identifying performance obligations; and (b) the licensing implementation guidance. The amendments do not change the core principle of the guidance in Topic 606. The new guidance is effective for annual periods beginning after December 15, 2017, including interim periods within those annual periods, which will be our interim period beginning January 1, 2018. Early adoption is permitted only as of annual reporting periods beginning after December 15, 2016, including interim reporting periods with that reporting period. We are evaluating the impact of this standard.

In March 2016, the FASB issued ASU 2016-09, "Compensation - Stock Compensation (Topic 718): Improvements to Employee Share-Based Payment Accounting" ("ASU 2016-09"), which is intended to improve the accounting for employee share-based payments. The new guidance is effective for fiscal years beginning after December 15, 2016, including interim periods within those fiscal years, which will be our interim period beginning January 1, 2017. Early adoption is permitted in any interim or annual reporting period. We are evaluating the impact of this standard and currently do not anticipate it will have a significant impact on our consolidated financial statements.

In March 2016, the FASB issued ASU 2016-05, "Derivatives and Hedging (Topic 815): Effect of Derivative Contract Novations on Existing Hedge Accounting Relationships" ("ASU 2016-05"), which clarifies that a change in the counter party to a derivative instrument designated as a hedging instrument does not require dedesignation of that hedging relationship, provided that all other hedge accounting criteria are met. The new guidance is effective for fiscal years beginning after December 15, 2016, including interim periods within those fiscal years, which will be our interim period beginning January 1, 2017. Early adoption is permitted as of the beginning of an interim period on a modified retrospective basis. We are evaluating the impact of this standard and currently do not anticipate it will have a significant impact on our consolidated financial statements.

In February 2016, the FASB issued ASU 2016-02, "Leases (Topic 842)" ("ASU 2016-02"), which requires lessees to present right-of-use assets and lease liabilities on the balance sheet. Lessees are required to apply a modified retrospective transition approach for leases existing at, or entered into after, the beginning of the earliest comparative period presented in the financial statements. The new guidance is effective for fiscal years beginning after December 15, 2018, including interim periods within those fiscal years, which will be our interim period beginning January 1, 2019. We are evaluating the impact of this standard and currently anticipate it will impact our consolidated financial statements.

In July 2015, the FASB issued ASU 2015-11, "Inventory (Topic 330)" ("ASU 2015-11"), which requires inventory within the scope of ASU 2015-11 to be measured at the lower of cost and net realizable value. Subsequent measurement is unchanged for inventory measured using last-in, first-out ("LIFO") or the retail inventory value. The new guidance is effective for fiscal years beginning after December 15, 2016, including interim periods within those fiscal years, which will be our interim period beginning January 1, 2017. Early adoption is permitted as of the beginning of an interim or annual reporting period. We are evaluating the impact of this standard, but currently do not anticipate it will have a significant impact on our consolidated financial statements.

In May 2014, the FASB issued ASU 2014-09, "Revenue from Contracts with Customers (Topic 606)" ("ASU 2014-09"), which outlines a new, single comprehensive model for entities to use in accounting for revenue arising from contracts with customers and supersedes most current revenue recognition guidance, including industry-specific guidance. This new revenue recognition

model provides a five-step analysis in determining when and how revenue is recognized. It requires entities to exercise judgment when considering the terms of the contract(s) which include (i) identifying the contract(s) with the customer, (ii) identifying the separate performance obligations in the contract, (iii) determining the transaction price, (iv) allocating the transaction price to the separate performance obligations, and (v) recognizing revenue when each performance obligation is satisfied. Thus, it depicts the transfer of promised goods or services to customers in an amount that reflects the consideration an entity expects to receive in exchange for those goods or services. Companies have the option of applying the provisions of ASU 2014-09 either retrospectively to each prior reporting period presented or retrospectively with the cumulative effect of initially applying this guidance recognized at the date of initial application. In August 2015, the FASB issued ASU 2015-14, "Revenue From Contracts With Customers (Topic 606)" ("ASU 2015-14"), which defer the effective date of ASU 2014-09 by one year to annual periods beginning after December 15, 2017, including interim reporting periods within that reporting period. Early adoption is permitted only as of annual reporting periods beginning after December 15, 2016, including interim reporting periods within that reporting period. The new guidance is effective for us beginning January 1, 2018 and will provide us additional time to evaluate the method and impact that ASU 2014-09 will have on our consolidated financial statements. We are evaluating the impact of this standard, and with the percentage of completion, unit of delivery method of recognizing revenue being eliminated under ASU 2014-09, we currently anticipate our revenue, cost of sales, and related items on our consolidated financial statements will be impacted.

#### **Note 2. Restructuring Activities**

Summary of 2015 Restructuring Plans

In September 2015, management approved and commenced implementation of several restructuring actions, including organizational re-alignment, consolidation and relocation of the New York facilities that was completed in December 2015, closure of the Houston facility that was completed in December 2015, and closure of the St. Louis facility that was completed in April 2016, all of which are part of our overall strategy to streamline operations. We have recorded cumulative expenses of \$2.2 million for severance and benefits and loss on early exit from leases, all of which were charged to selling, general and administrative expenses in 2015. We do not expect to record additional expenses related to these restructuring plans.

As of December 31, 2016, we have accrued \$0.6 million for loss on early exit from lease in the Structural Systems segment.

Summary of 2016 Restructuring Plan

In May 2016, management approved and commenced implementation of the closure of one of our Tulsa facilities that was completed in June 2016, and is part of our overall strategy to streamline operations. We have recorded cumulative expenses of \$0.2 million for severance and benefits and loss on early exit from a lease, all of which were charged to selling, general and administrative expenses in 2016. We do not expect to record additional expenses related to this restructuring plan.

As of December 31, 2016, we have accrued \$0.1 million for loss on early exit from lease in the Electronic Systems segment.

Our restructuring activities for 2016 and 2015 were as follows (in thousands):

	Decen	nber 31, 2015			2016			De	ecember 31, 2016
	Balance			Charges	Cash Payments	Change i	n Estimates		Balance
Severance and benefits	\$	722	\$	49	\$ (779)	\$	8	\$	_
Lease termination		1,181		133	(674)		14		654
Ending balance	\$	1,903	\$	182	\$ (1,453)	\$	22	\$	654

#### **Note 3. Fair Value Measurements**

Fair value is defined as the price that would be received for an asset or the price that would be paid to transfer a liability (an exit price) in the principal or most advantageous market in an orderly transaction between market participants on the measurement date. The accounting standard provides a framework for measuring fair value using a fair value hierarchy that prioritizes the inputs to valuation techniques used to measure fair value. This hierarchy requires us to maximize the use of observable inputs and minimize the use of unobservable inputs when measuring fair value. Three levels of inputs that may be used to measure fair value are as follows:

Level 1 - Quoted prices (unadjusted) in active markets for identical assets or liabilities;

*Level 2* - Observable inputs other than Level 1 prices, such as quoted prices for similar assets or liabilities; quoted prices in markets that are not active; or other inputs that are observable or can be corroborated by observable market data for substantially the full term of the assets or liabilities; and

Level 3 - Unobservable inputs that are supported by little or no market activity and that are significant to the fair value of the assets or liabilities.

Our financial instruments consist primarily of cash and cash equivalents and interest rate cap derivatives designated as cash flow hedging instruments. Assets and liabilities measured at fair value on a recurring basis were as follows (in thousands):

			As of Decen	nber 3	1, 2016						As of Decer	nber	31, 2015		
	 Fair Value Measurements Using								Fair <sup>v</sup>	Value	Measurements	s Usii	ng		
	Level 1		Level 2 Level 3 Total Balance						Level 1		Level 2		Level 3	Tot	al Balance
Assets															
Money market funds <sup>(1)</sup>	\$ 3,751	\$	_	\$	_	\$	3,751	\$	4,587	\$	_	\$	_	\$	4,587
Interest rate cap hedges <sup>(2)</sup>	_		553		_		553				963		_		963
Total Assets	\$ 3,751	\$	553	\$		\$	4,304	\$	4,587	\$	963	\$		\$	5,550

- (1) Included as cash and cash equivalents.
- (2) Interest rate cap hedge premium included as other current assets and other assets.

The fair value of the interest rate cap hedge agreements is determined using pricing models that use observable market inputs as of the balance sheet date, a Level 2 measurement.

There were no transfers between Level 1, Level 2, or Level 3 financial instruments in either 2016 or 2015.

#### **Note 4. Financial Instruments**

Derivative Instruments and Hedging Activities

We periodically enter into cash flow derivative transactions, such as interest rate cap agreements, to hedge exposure to various risks related to interest rates. We assess the effectiveness of the interest rate cap hedges at inception of the hedge. We recognize all derivatives at their fair value. For cash flow designated hedges, the effective portion of the changes in fair value of the derivative contract are recorded in accumulated other comprehensive income (loss), net of taxes, and are recognized in net earnings at the time earnings are affected by the hedged transaction. Adjustments to record changes in fair values of the derivative contracts that are attributable to the ineffective portion of the hedges, if any, are recognized in earnings. We present derivative instruments in our consolidated statements of cash flows' operating, investing, or financing activities consistent with the cash flows of the hedged item.

Our interest rate cap hedges were designated as cash flow hedges and deemed highly effective at the inception of the hedges. These interest rate cap hedges mature concurrently with the term loan in June 2020. In 2016, the interest rate cap hedges continued to be highly effective and \$0.3 million, net of tax, was recognized in other comprehensive income. No amount was recorded in the consolidated statements of operations in 2016. See Note 9.

The recorded fair value of the derivative financial instruments in the consolidated balance sheets were as follows:

		(In tho Decembe	usands) r 31, 201	6		ousands) er 31, 2015	
		r Current Assets		Long Term Assets	Other Current Assets		Long Term Assets
Derivatives Designated as Hedging Instruments	'						
Cash Flow Hedges:							
Interest rate cap premiums	\$	_	\$	553	\$ 1	\$	962
Total Derivatives	\$	_	\$	553	\$ 1	\$	962

#### **Note 5. Inventories**

Inventories consisted of the following:

		ousands) nber 31,	
	 2016		2015
Raw materials and supplies	\$ 64,650	\$	61,840
Work in process	56,806		49,299
Finished goods	9,180		10,073
	130,636		121,212
Less progress payments	10,740		5,808
Total	\$ 119,896	\$	115,404

We net progress payments from customers related to inventory purchases against inventories on the consolidated balance sheets.

## Note 6. Property and Equipment, Net

Property and equipment, net consisted of the following:

		usands) iber 31,		Range of Estimated
	 2016		2015	Useful Lives
Land	\$ 15,662	\$	15,454	
Buildings and improvements	49,870		44,313	5 - 40 Years
Machinery and equipment	137,555		127,934	2 - 20 Years
Furniture and equipment	21,749		24,187	2 - 10 Years
Construction in progress	12,238		13,196	
	 237,074		225,084	
Less accumulated depreciation	135,484		128,533	
Total	\$ 101,590	\$	96,551	

Depreciation expense was \$13.3 million, \$15.7 million and \$15.3 million, for the years ended December 31, 2016, 2015 and 2014, respectively.

## **Note 7. Goodwill and Other Intangible Assets**

#### Goodwil

The carrying amounts of goodwill, by operating segment, for the years ended December 31, 2016 and 2015 were as follows:

				(In thousands)			
	Structural Electronic Systems Systems				Consolidated Ducommun		
Gross goodwill	\$	57,243	\$	182,048	\$ 239,291		
Accumulated goodwill impairment		(57,243)		(81,722)	(138,965)		
Transfer to assets held for sale		_		(17,772)	(17,772)		
Balance at December 31, 2015	\$	_	\$	82,554	\$ 82,554		
Balance at December 31, 2016	\$		\$	82,554	\$ 82,554		

We perform our annual goodwill impairment test during the fourth quarter each year. In the fourth quarter of 2016, the carrying amount of goodwill at the date of the most recent annual impairment test was \$82.6 million, all of which was in our Electronic Systems operating segment. In performing our annual goodwill impairment test in the fourth quarter of 2016, the fair value of our Electronic Systems internal reporting unit exceeding its carrying value by 32% and thus, not deemed impaired.

In the fourth quarter of 2015, we met the criteria for assets held for sale for our Pittsburgh, Pennsylvania ("Pittsburgh") operation and Miltec ("Miltec") operation (both are part of our Electronic Systems operating segment). Assets held for sale, other than goodwill, is tested for impairment prior to the testing of goodwill for impairment. No impairment was noted of these assets held for sale. Our Pittsburgh operation and Miltec operation were sold in January 2016 and March 2016, respectively. As of the date of the 2015 annual goodwill impairment test, the fair value of the Electronic Systems and Miltec internal reporting units exceeded their carrying values by 42% and 18%, respectively, and thus, not deemed impaired. However, the fair value of the Structural Systems reporting unit was less than the carrying value as a result of the lowered revenue outlook in our military and space end-use markets due to the decrease in U.S. government defense spending. As a result, the second step ("Step Two") of the goodwill impairment test was performed for the Structural Systems reporting unit. The implied fair value of goodwill was determined by allocating the fair value of the tangible and intangible assets and liabilities in a manner similar to a purchase price allocation. As a result of this analysis, we recorded \$57.2 million of goodwill impairment thereby reducing the Structural Systems operating segment's its goodwill carrying value to zero as of December 31, 2015.

In the fourth quarter of 2015, the carrying value of the trade-name indefinite-lived intangible asset at the date of the impairment test was approximately \$32.9 million. In performing our annual impairment test in the fourth quarter of 2015, we concluded the fair value of the indefinite-lived trade name to be zero as a result of divesting businesses in Electronic Systems and our discontinuation of the use of the trade name. Thus, we recorded an impairment of approximate \$32.9 million, which was the remaining carrying value of the trade name.

#### Other Intangible Assets

Other intangible assets are related to acquisitions and recorded at fair value at the time of the acquisition. Other intangible assets with finite lives are generally amortized on the straight-line method over periods ranging from fourteen to eighteen years. Intangible assets are as follows:

		(In thousands)										
			De	cember 31, 2016					D	ecember 31, 2015		
	Wtd. Avg Life (Yrs)	Gross Carrying Amount		Accumulated Amortization		Net Carrying Amount		Gross Carrying Amount		Accumulated Amortization		Net Carrying Amount
Finite-lived assets												
Customer relationships	18	\$ 159,200	\$	58,352	\$	100,848	\$	159,200	\$	49,463	\$	109,737
Contract renewal	14	1,845		1,362		483		1,845		1,230		615
Technology	15	400		158		242		400		131		269
Total		\$ 161,445	\$	59,872	\$	101,573	\$	161,445	\$	50,824	\$	110,621

The carrying amount of other intangible assets by operating segment as of December 31, 2016 and 2015 was as follows:

					(In the	usand	s)			
		ember 31, 2016				Dec	ember 31, 2015			
	Gross		Accumulated Amortization		Net Carrying Value		Gross		Accumulated Amortization	Net Carrying Value
Other intangible assets										
Structural Systems	\$ 19,300	\$	15,555	\$	3,745	\$	19,300	\$	14,433	\$ 4,867
Electronic Systems	142,145		44,317		97,828		142,145		36,391	105,754
Total	\$ 161,445	\$	59,872	\$	101,573	\$	161,445	\$	50,824	\$ 110,621

Amortization expense of other intangible assets was \$9.0 million, \$10.0 million and \$10.4 million for the years ended December 31, 2016, 2015 and 2014, respectively. Future amortization expense by operating segment is expected to be as follows:

	Structu Systen		(	In thousands) Electronic Systems	Consolidated Ducommun		
2017	\$	907	\$	7,927	\$	8,834	
2018		737		7,927		8,664	
2019		591		7,926		8,517	
2020		490		7,883		8,373	
2021		381		7,794		8,175	
Thereafter		639		58,371		59,010	
	\$	3,745	\$	97,828	\$	101,573	

# **Note 8. Accrued Liabilities**

The components of accrued liabilities consisted of the following:

	(In thousands) December 31,								
		2016		2015					
Accrued compensation	\$	15,455	\$	13,521					
Accrued income tax and sales tax		332		1,513					
Customer deposits		3,204		1,758					
Interest payable		273		58					
Provision for forward loss reserves		4,780		11,925					
Other		5,235		7,683					
Total	\$	29,279	\$	36,458					

# Note 9. Long-Term Debt

Long-term debt and the current period interest rates were as follows:

	(In thousands) December 31,								
	2016 2015								
Term loan	\$ 170,000	\$	245,000						
Other debt (fixed 5.41%)	3		26						
Total debt	170,003		245,026						
Less current portion	3		26						
Total long-term debt	170,000		245,000						
Less debt issuance costs	3,104		4,339						
Total long-term debt, net of debt issuance costs	\$ 166,896	\$	240,661						
Weighted-average interest rate	3.25%		3.07%						

Future long-term debt payments at December 31, 2016 were as follows:

	(In thousands)
2017	\$ 3
2018 2019	_
2019	_
2020	170,000
2021	_
Total	\$ 170,003

In June 2015, we completed a new credit facility to replace the Existing Credit Facilities. The new credit facility consists of a \$275.0 million senior secured term loan, which matures on June 26, 2020 ("Term Loan"), and a \$200.0 million senior secured revolving credit facility ("Revolving Credit Facility"), which matures on June 26, 2020 (collectively, the "Credit Facilities"). The Credit Facilities bear interest, at our option, at a rate equal to either (i) the Eurodollar Rate (defined as LIBOR) plus an applicable margin ranging from 1.50% to 2.75% per year or (ii) the Base Rate (defined as the highest of [a] Federal Funds Rate plus 0.50%, [b] Bank of America's prime rate, and [c] the Eurodollar Rate plus 1.00%) plus an applicable margin ranging from 0.50% to 1.75% per year, in each case based upon the consolidated total net adjusted leverage ratio. The undrawn portions of the commitments of the Credit Facilities are subject to a commitment fee ranging from 0.175% to 0.300%, based upon the consolidated total net adjusted leverage ratio.

Further, we are required to make mandatory prepayments of amounts outstanding under the Term Loan. The mandatory prepayments will be made quarterly, equal to 5.0% per year of the original aggregate principal amount during the first two years and increase to 7.5% per year during the third year, and increase to 10.0% per year during the fourth year and fifth years, with the remaining balance payable on June 26, 2020. The loans under the Revolving Credit Facility are due on June 26, 2020. As of December 31, 2016, we were in compliance with all covenants required under the Credit Facilities.

We have been making voluntary principal prepayments on a quarterly basis on our senior secured term loan and in conjunction with the closing of the Credit Facilities in June 2015, we drew down \$65.0 million on the Revolving Credit Facility and used those proceeds along with current cash on hand to extinguish the existing senior secured term loan of \$80.0 million. We expensed the unamortized debt issuance costs related to the existing senior secured term loan of \$2.8 million as part of extinguishing the existing senior secured term loan during 2015. We also incurred \$4.8 million of debt issuance costs related to the Credit Facilities and those costs are capitalized and being amortized over the five year life of the Credit Facilities.

In addition, we retired all of the \$200.0 million senior unsecured notes ("Existing Notes") in July 2015. We drew down on the Term Loan in the amount of \$275.0 million. Along with the call notice amount and paying the call premium of \$9.8 million, we also paid down the \$65.0 million drawn on the Revolving Credit Facility in June 2015. We expensed the call premium of \$9.8 million and debt issuance costs related to the Existing Notes of \$2.1 million upon extinguishing the Existing Notes during 2015.

We made voluntary principal prepayments of \$75.0 million under the Term Loan during 2016.

As of December 31, 2016, we had \$199.0 million of unused borrowing capacity under the Revolving Credit Facility, after deducting \$1.0 million for standby letters of credit.

The Existing Notes were issued by us ("Parent Company") and guaranteed by all of our subsidiaries, other than one subsidiary that was considered minor ("Subsidiary Guarantors"). The Subsidiary Guarantors jointly and severally guarantee the Existing Notes and Credit Facilities. The Parent Company has no independent assets or operations and therefore, no consolidating financial information for the Parent Company and its subsidiaries are presented.

In October 2015, we entered into interest rate cap hedges designated as cash flow hedges with maturity dates of June 2020, and in aggregate, totaling \$135.0 million of our debt. We paid a total of \$1.0 million in connection with the interest rate cap hedges. See Note 4 for further information.

In December 2016, we entered into an agreement to purchase \$9.9 million of industrial revenue bonds ("IRBs") issued by the city of Parsons, Kansas ("Parsons") and concurrently, sold \$9.9 million of property and equipment ("Property") to Parsons as well as entered into a lease agreement to lease the Property from Parsons ("Lease") with lease payments totaling \$9.9 million over the lease term. The sale of the Property and concurrent lease back of the Property did not meet the sale-leaseback accounting requirements as a result of our continuous involvement with the Property and thus, the \$9.9 million in cash received from Parsons was not recorded as a sale but as a financing obligation. Further, the Lease included a right of offset and thus, the

financing obligation of \$9.9 million was offset against the \$9.9 million of IRBs assets and presented net on the consolidated balance sheets with no impact to the consolidated statements of operations or consolidated cash flow statements.

#### Note 10. Shareholders' Equity

We are authorized to issue five million shares of preferred stock. At December 31, 2016 and 2015, no preferred shares were issued or outstanding.

## **Note 11. Stock-Based Compensation**

#### Stock Incentive Compensation Plans

We have two stock incentive plans: the 2007 Stock Incentive Plan (the "2007 Plan"), as amended effective March 20, 2007, and the 2013 Stock Incentive Plan (the "2013 Plan"), collectively referred to as (the "Stock Incentive Plans"). The Stock Incentive Plans permit awards of stock options, restricted stock units, performance stock units and other stock-based awards to our officers, key employees and non-employee directors on terms determined by the Compensation Committee of the Board of Directors (the "Committee"). The aggregate number of shares available for issuance under the 2007 Plan and 2013 Plan is 1,200,000 and 1,040,000, respectively. Under the 2007 Plan, no more than an aggregate of 400,000 shares are available for issue of stock-based awards other than stock options and stock appreciation rights. As of December 31, 2016, shares available for future grant under the 2007 Plan and 2013 Plan are 78,417 and 320,172, respectively. Prior the adoption of the 2007 Plan, we granted stock-based awards to purchase shares of our common stock to officers, key employees and non-employee directors under certain predecessor plans. No further awards can be granted under these predecessor plans.

### Stock Options

In the years ended December 31, 2016, 2015, and 2014, we granted stock options to our officers, key employees and non-employee directors of 123,500, 73,000, and 71,000, respectively, with weighted-average grant date fair values of \$6.53, \$10.63, and \$12.62, respectively. Stock options have been granted with an exercise price equal to the fair market value of our stock on the date of grant and expire not more than seven years from the date of grant. The stock options typically vest over a period of four years from the date of grant. The option price and number of shares are subject to adjustment under certain dilutive circumstances. If an employee terminates employment, the non-vested portion of the stock options will not vest and all rights to the non-vested portion will terminate completely.

Stock option activity for the year ended December 31, 2016 were as follows:

	Number of Stock Options	P	Weighted- Average Exercise rice Per Share	Weighted-Average Remaining Contractual Life (Years)	gate Intrinsic in thousands)
Outstanding at January 1, 2016	483,491	\$	20.08		 
Granted	123,500	\$	15.92		
Exercised	(132,325)	\$	16.04		
Expired	(19,516)	\$	22.66		
Forfeited	(15,600)	\$	18.54		
Outstanding at December 31, 2016	439,550	\$	20.07	4.4	\$ 2,414
Exerciseable at December 31, 2016	214,375	\$	20.24	3.3	\$ 1,141

Changes in nonvested stock options for the year ended December 31, 2016 were as follows:

	Number of Stock Options	Weighted- Average Grant Date Fair Value	
Nonvested at January 1, 2016	231,600	\$	10.03
Granted	123,500	\$	6.53
Vested	(114,325)	\$	7.95
Forfeited	(15,600)	\$	8.08
Nonvested at December 31, 2016	225,175	\$	8.77

The aggregate intrinsic value of stock options represents the amount by which the market price of our common stock exceeds the exercise price of the stock option. The aggregate intrinsic value of stock options exercised for the years ended December 31, 2016, 2015 and 2014 was \$1.3 million, \$2.3 million, and \$1.0 million, respectively. Cash received from stock options exercised for the years ended December 31, 2016, 2015 and 2014 was \$2.1 million, \$3.1 million, and \$2.3 million, respectively, with related tax benefits of \$0.5 million, \$0.9 million, and \$0.4 million, respectively. The total amount of stock options vested and expected to vest in the future is 439,550 shares with a weighted-average exercise price of \$20.07 and an aggregate intrinsic value of \$2.4 million. These stock options have a weighted-average remaining contractual term of 4.4 years.

The share-based compensation cost expensed for stock options for the years ended December 31, 2016, 2015, and 2014 (before tax benefits) was \$0.8 million, \$1.2 million, and \$1.5 million, respectively, and is included in selling, general and administrative expenses on the consolidated income statements. At December 31, 2016, total unrecognized compensation cost (before tax benefits) related to stock options of \$1.3 million is expected to be recognized over a weighted-average period of 2.3 years. The total fair value of stock options vested during the years ended December 31, 2016, 2015, and 2014 was \$0.9 million, \$1.3 million, and \$1.3 million, respectively.

We apply fair value accounting for stock-based compensation based on the grant date fair value estimated using a Black-Scholes-Merton ("Black-Scholes") valuation model. The assumptions used to compute the fair value of stock option grants under the Stock Incentive Plans for years ended December 31, 2016, 2015, and 2014 were as follows:

		Years Ended December 31,			
	2016	2015	2014		
Risk-free interest rate	1.20%	1.13%	1.67%		
Expected volatility	51.79%	53.72%	55.27%		
Expected dividends	_	_	_		
Expected term (in months)	48	47	66		

We recognize compensation expense, net of an estimated forfeiture rate, on a straight-line basis over the requisite service period of the award. We have one award population with an option vesting term of four years. We estimate the forfeiture rate based on our historic experience, attempting to determine any discernible activity patterns. The expected life computation is based on historic exercise patterns and post-vesting termination behavior. The risk-free interest rate for periods within the contractual life of the award is based on the U.S. Treasury yield curve in effect at the time of grant. The expected volatility is derived from historical volatility of our common stock. We suspended payments of dividends after the first quarter of 2011.

### Restricted Stock Units

We granted restricted stock units ("RSUs") to certain officers, key employees and non-employee directors of 139,450, 108,500, and 86,300 RSUs during the years ended December 31, 2016, 2015, and 2014, respectively, with weighted-average grant date fair values (equal to the fair market value of our stock on the date of grant) of \$15.97, \$25.15, and \$24.74 per share, respectively. RSUs represent a right to receive a share of stock at future vesting dates with no cash payment required from the holder. The RSUs have a three year vesting term of 33%, 33% and 34% on the first, second and third anniversaries of the date of grant, respectively. If an employee terminates employment, their non-vested portion of the RSUs will not vest and all rights to the non-vested portion will terminate.

Restricted stock unit activity for the year ended December 31, 2016 was as follows:

	Number of Restricted Stock Units	A:	Weighted- Average Grant Date Fair Value	
Outstanding at January 1, 2016	155,191	\$	24.24	
Granted	139,450		15.97	
Vested	(84,107)		23.34	
Forfeited	(17,152)		21.76	
Outstanding at December 31, 2016	193,382	\$	18.88	

The share-based compensation cost expensed for RSUs for the years ended December 31, 2016, 2015, and 2014 (before tax benefits) was \$1.8 million, \$1.8 million, and \$1.3 million respectively, and is included in selling, general and administrative expenses on the consolidated income statements. At December 31, 2016, total unrecognized compensation cost (before tax benefits) related to RSUs of \$2.2 million is expected to be recognized over a weighted average period of 1.7 years. The total fair value of RSUs vested for the years ended December 31, 2016, 2015, and 2014 was \$1.3 million, \$1.8 million, and \$1.3 million, respectively. The tax benefit realized from vested RSUs for the years ended December 31, 2016, 2015, and 2014 was \$0.7 million, \$0.7 million, and \$0.5 million, respectively.

#### Performance Stock Units

We granted performance stock awards ("PSUs") to certain key employees of 62,500, 64,000, and 67,500 PSUs during the years ended December 31, 2016, 2015, and 2014, respectively, with weighted-average grant date fair values of \$15.92, \$25.51, and \$24.90 per share, respectively. PSU awards are subject to the attainment of performance goals established by the Committee, the periods during which performance is to be measured, and all other limitations and conditions applicable to the awarded shares. Performance goals are based on a pre-established objective formula that specifies the manner of determining the number of performance stock awards that will be granted if performance goals are attained. If an employee terminates employment, their non-vested portion of the PSUs will not vest and all rights to the non-vested portion will terminate.

Performance stock activity for the year ended December 31, 2016 was as follows:

	Number of Performance Stock Units	A	Weighted- Average Grant Date Fair Value	
Outstanding at January 1, 2016	133,497	\$	22.86	
Granted	62,500		15.92	
Vested	(44,979)		18.36	
Forfeited	(29,381)		25.22	
Outstanding at December 31, 2016	121,637	\$	20.39	

The share-based compensation cost expensed for PSUs for the years ended December 31, 2016, 2015, and 2014 (before tax benefits) was \$0.4 million, \$0.5 million and \$1.0 million, respectively, and is included in selling, general and administrative expenses on the consolidated income statements. At December 31, 2016, total unrecognized compensation cost (before tax benefits) related to PSUs of \$1.1 million is expected to be recognized over a weighted-average period of 1.3 years. The total fair value of PSUs vested during the years ended December 31, 2016, 2015, and 2014, was \$1.1 million, \$0.9 million, and zero, respectively. The tax benefit realized from PSUs for the years ended December 31, 2016, 2015, and 2014 were \$0.2 million, 0.3 million, and zero, respectively.

# Note 12. Employee Benefit Plans

# Supplemental Retirement Plans

We have three unfunded supplemental retirement plans. The first plan was suspended in 1986, but continues to cover certain former executives. The second plan was suspended in 1997, but continues to cover certain current and retired directors. The third plan covers certain current and retired employees and further employee contributions to this plan were suspended on August 5, 2011. The liability for the third plan and interest thereon is included in accrued employee compensation and long-

term liabilities and was \$0.6 million and \$0.8 million, respectively, at December 31, 2016 and \$0.5 million and \$1.7 million, respectively, at December 31, 2015. The accumulated benefit obligations of the first two plans at December 31, 2016 and December 31, 2015 were \$1.1 million and \$0.9 million, respectively, and are included in accrued liabilities.

#### Defined Contribution 401(K) Plans

We sponsor a 401(k) defined contribution plan for all our employees. The plan allows the employees to make annual voluntary contributions not to exceed the lesser of an amount equal to 25% of their compensation or limits established by the Internal Revenue Code. Under this plan, we generally provide a match equal to 50% of the employee's contributions up to the first 6% of compensation, except for union employees who are not eligible to receive the match. Our provision for matching and profit sharing contributions for the three years ended December 31, 2016, 2015, and 2014 was \$2.7 million, \$3.2 million, and \$3.3 million, respectively.

#### Other Plans

We have a defined benefit pension plan covering certain hourly employees of a subsidiary (the "Pension Plan"). Pension Plan benefits are generally determined on the basis of the retiree's age and length of service. Assets of the Pension Plan are composed primarily of fixed income and equity securities. We also have a retirement plan covering certain current and retired employees (the "LaBarge Retirement Plan").

The components of net periodic pension cost for both plans are as follows:

		Years	(In thousands) Ended December 31,	
	2016		2015	2014
Service cost	\$ 531	\$	785	\$ 693
Interest cost	1,367		1,350	1,278
Expected return on plan assets	(1,482)		(1,495)	(1,400)
Amortization of actuarial losses	762		887	419
Net periodic pension cost	\$ 1,178	\$	1,527	\$ 990

The components of the reclassifications of net actuarial losses from accumulated other comprehensive loss to net income for 2016 were as follows:

	(In thousands) Ended December 31,
	 2016
Amortization of actuarial loss - total before tax (1)	\$ 762
Tax benefit	(283)
Net of tax	\$ 479

(1) The amortization expense is included in the computation of periodic pension cost and is a decrease to net income upon reclassification from accumulated other comprehensive loss.

The estimated net actuarial loss for both plans that will be amortized from accumulated other comprehensive loss into net periodic cost during 2017 is \$0.8 million.

The obligations, fair value of plan assets, and funded status of both plans are as follows:

	December 31,			
	2016			2015
Change in benefit obligation <sup>(1)</sup>				
Beginning benefit obligation (January 1)	\$	31,510	\$	33,299
Service cost		531		785
Interest cost		1,367		1,350
Actuarial loss (gain)		1,132		(2,599)
Benefits paid		(1,386)		(1,325)
Ending benefit obligation (December 31)	\$	33,154	\$	31,510
<u>Change in plan assets</u>				
Beginning fair value of plan assets (January 1)	\$	19,933	\$	19,725
Return on assets		1,551		(296)
Employer contribution		1,917		1,829
Benefits paid		(1,386)		(1,325)
Ending fair value of plan assets (December 31)	\$	22,015	\$	19,933
Funded status (underfunded)	\$	(11,139)	\$	(11,577)
Amounts recognized in the consolidated balance sheet				
Current liabilities	\$	545	\$	527
Non-current liabilities	\$	10,595	\$	11,050
<u>Unrecognized loss included in accumulated other comprehensive loss</u>				
Beginning unrecognized loss, before tax (January 1)	\$	8,919	\$	10,614
Amortization		(762)		(887)
Liability (gain) loss		1,132		(2,599)
Asset (loss) gain		(69)		1,791
Ending unrecognized loss, before tax (December 31)		9,220		8,919
Tax impact		(3,425)		(3,316)
Unrecognized loss included in accumulated other comprehensive loss, net of tax	\$	5,795	\$	5,603

(In thousands)

(1) Projected benefit obligation equals the accumulated benefit obligation for the plans.

On December 31, 2016, our annual measurement date, the accumulated benefit obligation exceeded the fair value of the plans assets by \$11.1 million. Such excess is referred to as an unfunded accumulated benefit obligation. We recorded unrecognized loss included in accumulated other comprehensive loss, net of tax at December 31, 2016 and 2015 of \$5.8 million and \$5.6 million, respectively, which decreased shareholders' equity. This charge to shareholders' equity represents a net loss not yet recognized as pension expense. This charge did not affect reported earnings, and would be decreased or be eliminated if either interest rates increase or market performance and plan returns improve which will cause the Pension Plan to return to fully funded status.

Our Pension Plan asset allocations at December 31, 2016 and 2015, by asset category, were as follows:

	Decem	ber 31,
	2016	2015
Equity securities	65%	74%
Cash and equivalents	2%	6%
Debt securities	33%	20%
$Total^{(1)}$	100%	100%

(1) Our overall investment strategy is to achieve an asset allocation within the following ranges to achieve an appropriate rate of return relative to risk.

Cash	0-5%
Fixed income securities	0-25%
Equities	25-95%

Pension Plan assets consist primarily of listed stocks and bonds and do not include any of the Company's securities. The return on assets assumption reflects the average rate of return expected on funds invested or to be invested to provide for the benefits included in the projected benefit obligation. We select the return on asset assumption by considering our current and target asset allocation. We consider information from various external investment managers, forward-looking information regarding expected returns by asset class and our own judgment when determining the expected returns.

(In thousands)	
Year Ended December 31, 2	2016

	Level 1	 Level 2	Level 3		Total
Cash and cash equivalents	\$ 366	\$ _	\$ _	\$	366
Fixed income securities	3,468	_			3,468
Equities <sup>(1)</sup>	1,611	_	_		1,611
Other investments	760	_			760
Total plan assets at fair value	\$ 6,205	\$ _	\$ _	,	6,205
Pooled funds					15,810
Total fair value of plan assets				\$	22,015

#### (In thousands) Year Ended December 31, 2015

	Level 1	Level 2	Level 3		Total
Cash and cash equivalents	\$ 1,149	\$ _	\$ _	\$	1,149
Fixed income securities	3,986	_	_		3,986
Equities <sup>(1)</sup>	9,468	_	_		9,468
Other investments	_	_	_		_
Total plan assets at fair value	\$ 14,603	\$ _	\$ 	'	14,603
Pooled funds					5,330
Total fair value of plan assets				\$	19,933

(1) Represents mutual funds and commingled accounts which invest primarily in equities, but may also hold fixed income securities, cash and other investments. Commingled funds with publicly quoted prices and actively traded are classified as Level 1 investments.

Pooled funds are measured using the net asset value ("NAV") as a practical expedient for fair value as permissible under the accounting standard for fair value measurements and have not been categorized in the fair value hierarchy in accordance with ASU 2015-07, "Fair Value Measurement (Topic 820): Disclosures for Investments in Certain Entities That Calculate Net Asset Value per Share (or Its Equivalent)." Pooled fund NAVs are provided by the trustee and are determined by reference to the fair value of the underlying securities of the trust, less its liabilities, which are valued primarily through the use of directly or indirectly observable inputs. Depending on the pooled fund, underlying securities may include marketable equity securities or fixed income securities.

The assumptions used to determine the benefit obligations and expense for our two plans are presented in the tables below. The expected long-term return on assets, noted below, represents an estimate of long-term returns on investment portfolios consisting of a mixture of fixed income and equity securities. The estimated cash flows from the plans for all future years are determined based on the plans' population at the measurement date. We used the expected benefit payouts from the plans for each year into the future and discounted them back to the present using the Wells Fargo yield curve rate for that duration.

The weighted-average assumptions used to determine the net periodic benefit costs under the two plans were as follows:

		Years Ended December 31,				
	2016	2015	2014			
Discount rate used to determine pension expense						
Pension Plan	4.55%	4.25%	4.75%			
LaBarge Retirement Plan	4.00%	3.70%	4.00%			

The weighted-average assumptions used to determine the benefit obligations under the two plans were as follows:

	December 31,			
	2016	2015	2014	
Discount rate used to determine value of obligations				
Pension Plan	4.18%	4.55%	4.25%	
LaBarge Retirement Plan	3.75%	4.00%	3.70%	
Long-term rate of return - Pension Plan only	7.00%	7.50%	7.50%	

The following benefit payments under both plans, which reflect expected future service, as appropriate, are expected to be paid:

	(In th	ousands)	
	Pension Plan		LaBarge Retirement Plan
2017	\$ 1,063	\$	545
2018	1,174		535
2019	1,215		521
2020	1,297		504
2021	1,369		485
2022 - 2026	7,862		2,079

Our funding policy is to contribute cash to our plans so that the minimum contribution requirements established by government funding and taxing authorities are met. We expect to make contributions of \$0.9 million to the plans in 2017.

#### **Note 13. Indemnifications**

We have made guarantees and indemnities under which we may be required to make payments to a guaranteed or indemnified party, in relation to certain transactions, including revenue transactions in the ordinary course of business. In connection with certain facility leases, we have indemnified our lessors for certain claims arising from the facility or the lease. We indemnify our directors and officers to the maximum extent permitted under the laws of the State of Delaware.

However, we have a directors and officers insurance policy that may reduce our exposure in certain circumstances and may enable us to recover a portion of future amounts that may be payable, if any. The duration of the guarantees and indemnities varies and, in many cases is indefinite but subject to statute of limitations. The majority of guarantees and indemnities do not provide any limitations of the maximum potential future payments we could be obligated to make. Historically, payments related to these guarantees and indemnities have been immaterial. We estimate the fair value of our indemnification obligations as insignificant based on this history and insurance coverage and have, therefore, not recorded any liability for these guarantees and indemnities in the accompanying consolidated balance sheets.

# Note 14. Leases

We lease certain facilities and equipment for periods ranging from one to ten years. The leases generally are renewable and provide for the payment of property taxes, insurance and other costs relative to the property. Rental expense in 2016, 2015, and 2014 was \$4.9 million, \$8.5 million, and \$7.3 million, respectively. Future minimum rental payments under operating leases having initial or remaining non-cancelable terms in excess of one year at December 31, 2016 were as follows:

	(1)	n thousands)
2017	\$	4,270
2018		3,505
2019		2,732
2020		2,492
2021		1,864
Thereafter		1,106
Total	\$	15,969

# **Note 15. Income Taxes**

Our pre-tax income attributable to foreign operations was not material. The provision for income tax expense (benefit) consisted of the following:

	(In thousands) Years Ended December 31,						
		2016	2015		2014		
Current tax expense (benefit)							
Federal	\$	5,953	\$ (1,511)	\$	5,258		
State		2,982	(418)		244		
		8,935	(1,929)		5,502		
Deferred tax expense (benefit)							
Federal		3,876	(28,011)		1,186		
State		41	(1,771)		(315)		
		3,917	(29,782)		871		
Income tax expense (benefit)	\$	12,852	\$ (31,711)	\$	6,373		

The current income tax expense (benefit) excludes net (tax shortfalls) excess tax benefits recorded directly to additional paid-in-capital related to share-based compensation of \$(0.1) million, \$0.6 million, and \$0.1 million for the years ended December 31, 2016, 2015, and 2014, respectively.

Deferred tax (liabilities) assets were comprised of the following:

	(In thousands) December 31,				
	2016		2015		
Deferred tax assets:	_				
Accrued expenses	\$ 760	\$	1,363		
Allowance for doubtful accounts	184		134		
Contract overrun reserves	1,776		4,412		
Deferred compensation	507		491		
Employment-related accruals	2,888		2,463		
Environmental reserves	769		772		
Federal tax credit carryforwards	4,234		7,031		
Inventory reserves	2,313		2,703		
Investment in common stock	_		297		
Pension obligation	4,002		3,299		
State net operating loss carryforwards	63		1,402		
State tax credit carryforwards	6,585		5,937		
Stock-based compensation	1,950		2,165		
Workers' compensation	122		133		
Other	 2,098		1,595		
Total gross deferred tax assets	28,251		34,197		
Valuation allowance	(6,607)		(7,477)		
Total gross deferred tax assets, net of valuation allowance	21,644		26,720		
Deferred tax liabilities:	_		_		
Depreciation	(13,167)		(11,802)		
Goodwill	(3,909)		(3,632)		
Intangibles	(35,071)		(37,891)		
Prepaid insurance	(626)		(514)		
Section 481(a) adjustment	_		(682)		
Unbilled receivables	 (2)		_		
Total gross deferred tax liabilities	(52,775)		(54,521)		
Net deferred tax liabilities	\$ (31,131)	\$	(27,801)		

(In thousands)

We elected to early adopt ASU 2015-17, prospectively, beginning with the annual period ended December 31, 2015, which required that all deferred tax assets and liabilities, along with any related valuation allowance, be classified as noncurrent on the balance sheet. The adoption of this new guidance had no impact on our results of operations or cash flows for 2015.

We have net operating losses in various states of \$1.7 million as of December 31, 2016. The state net operating loss carryforwards include \$1.3 million that is not expected to be realized under ASC Subtopic 740-10 and has been reduced by a valuation allowance. If not realized, the state net operating loss carryforwards will begin to expire in 2032.

We have federal and state tax credit carryforwards of \$4.9 million and \$11.1 million, respectively, as of December 31, 2016. A valuation allowance of \$10.1 million has been provided on state tax credit carryforwards that are not expected to be realized under ASC Subtopic 740-10. If not realized, the federal and state tax credit carryforwards will expire between 2017 and 2030.

We believe it is more likely than not that we will generate sufficient taxable income to realize the benefit of the remaining deferred tax assets.

The principal reasons for the variation between the statutory and effective tax rates were as follows:

		Years Ended December 31,	
	2016	2015	2014
Statutory federal income tax (benefit) rate	35.0%	(35.0)%	35.0%
State income taxes (net of federal benefit)	5.7	(1.2)	0.9
Qualified domestic production activities	(2.0)	0.5	(2.3)
Research and development tax credits	(8.6)	(2.9)	(11.3)
Goodwill impairment	<del>_</del>	8.1	_
Changes in valuation allowance	0.9	0.6	8.5
Non-deductible book expenses	0.2	0.2	0.9
Changes in deferred tax assets	1.5	0.1	(5.0)
Remeasurement of deferred taxes for changes in state tax law	<del>_</del>	_	(1.9)
Changes in tax reserves	<del>_</del>	0.1	(0.7)
Other	1.0	(0.2)	0.2
Effective income tax (benefit) rate	33.7%	(29.7)%	24.3%

The deduction for qualified domestic production activities is treated as a "special deduction" which has no effect on deferred tax assets and liabilities. Instead, the impact of this deduction is reported in our rate reconciliation. No deduction for qualified domestic production has been recognized in 2015 due to a taxable loss. The loss has been carried back to 2014 and 2013, reducing the deduction for qualified domestic production in those years.

We recorded a goodwill impairment charge related to the Structural Systems operating segment in 2015. A portion of this goodwill impairment charge was nondeductible for tax purposes and was a permanent impact to our income tax provision of \$8.7 million.

On December 18, 2015, the President of the United States signed into law the Protecting Americans from Tax Hikes Act ("PATH"). The PATH Act permanently extended the research and development credit. As a result, we recorded a benefit of \$2.2 million and \$2.6 million for the U.S. Federal R&D credit in 2016 and 2015, respectively. In December 2014, the federal research and development tax credit was retroactively extended from the beginning of 2014. We recorded total federal research and development tax credits of \$2.4 million in 2014.

Our total amount of unrecognized tax benefits was \$3.0 million, \$3.0 million, and \$2.8 million at December 31, 2016, 2015, and 2014, respectively. We record interest and penalty charge, if any, related to uncertain tax positions as a component of tax expense and unrecognized tax benefits. The amounts accrued for interest and penalty charge as of December 31, 2016, 2015, and 2014 were not significant. If recognized, \$2.0 million would affect the effective income tax rate. We do not reasonably expect significant increases or decreases to our unrecognized tax benefits in the next twelve months.

A reconciliation of the beginning and ending amount of unrecognized tax benefits was as follows:

	(In thousands) Years Ended December 31,						
		2016		2015		2014	
Balance at January 1,	\$	2,963	\$	2,803	\$	2,297	
Additions for tax positions related to the current year		476		702		668	
Additions for tax positions related to prior years		385		_		31	
Reductions for tax positions related to prior years		(567)		(48)		(22)	
Reductions for lapse of statute of limitations		(221)		(494)		(171)	
Balance at December 31,	\$	3,036	\$	2,963	\$	2,803	

We file U.S. Federal and state income tax returns. Federal income tax returns after 2012, California franchise (income) tax returns after 2011 and other state income tax returns after 2011 are subject to examination. We are no longer subject to examination prior to those periods, although carryforwards generated prior to those periods may still be adjusted upon examination by the Internal Revenue Service ("IRS") or state taxing authority if they either have been or will be used in a subsequent period. During 2016, the IRS commenced an audit of our 2014 and 2015 tax years. Although the outcome of tax examinations cannot be predicted with certainty, we believe we have adequately accrued for tax deficiencies or reductions in tax benefits, if any, that could result from the examination as well as all open audit years.

#### Note 16. Contingencies

On October 8, 2014, the United States District Court for the District of Kansas (the "District Court") granted summary judgment in favor of The Boeing Company ("Boeing") and Ducommun and dismissed the lawsuit entitled *United States of America ex rel Taylor Smith, Jeannine Prewitt and James Ailes v. The Boeing Company and Ducommun Inc.* The lawsuit was a qui tam action brought by three former Boeing employees ("Relators") against Boeing and Ducommun on behalf of the United States of America for violations of the United States False Claims Act. On June 13, 2016, the United States Court of Appeals for the Tenth Circuit affirmed the District Court's decision and on July 8, 2016, denied Relators' petition for rehearing.

Structural Systems has been directed by California environmental agencies to investigate and take corrective action for groundwater contamination at its facilities located in El Mirage and Monrovia, California. Based on currently available information, Ducommun has established a reserve for its estimated liability for such investigation and corrective action of \$1.5 million at December 31, 2016, which is reflected in other long-term liabilities on its consolidated balance sheet.

Structural Systems also faces liability as a potentially responsible party for hazardous waste disposed at landfills located in Casmalia and West Covina, California. Structural Systems and other companies and government entities have entered into consent decrees with respect to these landfills with the United States Environmental Protection Agency and/or California environmental agencies under which certain investigation, remediation and maintenance activities are being performed. Based on currently available information, Ducommun preliminarily estimates that the range of its future liabilities in connection with the landfill located in West Covina, California is between \$0.4 million and \$3.1 million. Ducommun has established a reserve for its estimated liability in connection with the West Covina landfill of \$0.4 million at December 31, 2016, which is reflected in other long-term liabilities on its consolidated balance sheet. Ducommun's ultimate liability in connection with these matters will depend upon a number of factors, including changes in existing laws and regulations, the design and cost of construction, operation and maintenance activities, and the allocation of liability among potentially responsible parties.

In the normal course of business, Ducommun and its subsidiaries are defendants in certain other litigation, claims and inquiries, including matters relating to environmental laws. In addition, Ducommun makes various commitments and incurs contingent liabilities. While it is not feasible to predict the outcome of these matters, Ducommun does not presently expect that any sum it may be required to pay in connection with these matters would have a material adverse effect on its consolidated financial position, results of operations or cash flows.

#### Note 17. Major Customers and Concentrations of Credit Risk

We provide proprietary products and services to the Department of Defense and various United States Government agencies, and most of the aerospace and aircraft manufacturers who receive contracts directly from the U.S. Government as an original equipment manufacturer ("prime manufacturers"). In addition, we also service technology-driven markets in the industrial, medical and other end-use markets. As a result, we have significant net revenues from certain customers. Accounts receivable were diversified over a number of different commercial, military and space programs and were made by both operating segments. Net revenues from our top ten customers, including the Boeing Company ("Boeing"), Raytheon Company ("Raytheon"), Spirit AeroSystems Holdings, Inc. ("Spirit"), and United Technologies Corporation ("United Technologies"), represented the following percentages of total net sales:

		Years Ended December 31,					
	2016	2015	2014				
Boeing	17.3%	16.0%	19.4%				
Raytheon	8.4%	8.7%	9.4%				
Spirit	8.2%	7.4%	6.4%				
United Technologies	6.0%	6.1%	5.5%				
Top ten customers (1)	58.6%	55.7%	59.2%				

(1) Includes the Boeing, Raytheon, Spirit, and United Technologies.

Boeing, Raytheon, Spirit, and United Technologies represented the following percentages of total accounts receivable:

	Decembe	r 31,
	2016	2015
Boeing	7.8%	13.3%
Raytheon	10.9%	11.5%
Spirit	9.0%	7.1%
United Technologies	7.8%	5.0%

In 2016, 2015 and 2014, net revenues from foreign customers based on the location of the customer were \$56.4 million, \$60.2 million and \$66.7 million, respectively. No net revenues from a foreign country were greater than 3.0% of total net revenues in 2016, 2015, and 2014. We have manufacturing facilities in Thailand and Mexico. Our net revenues, profitability and identifiable long-lived assets attributable to foreign revenues activity were not material compared to our net revenues, profitability and identifiable long-lived assets attributable to our domestic operations during 2016, 2015, and 2014. We are not subject to any significant foreign currency risks as all our sales are made in United States dollars.

#### **Note 18. Business Segment Information**

We supply products and services primarily to the aerospace and defense industries. Our subsidiaries are organized into two strategic businesses, Structural Systems and Electronic Systems, each of which is an operating segment as well as a reportable segment.

Financial information by reportable segment was as follows:

			In thousands) Inded December 31,	
	2016		2015	2014
Net Revenues				
Structural Systems	\$ 246,465	\$	273,319	\$ 319,956
Electronic Systems	 304,177		392,692	 422,089
Total Net Revenues	\$ 550,642	\$	666,011	\$ 742,045
Segment Operating (Loss) Income (1)				
Structural Systems (2)	\$ 16,497	\$	(53,010)	\$ 34,949
Electronic Systems (3)	28,983		(4,472)	34,599
	45,480		(57,482)	69,548
Corporate General and Administrative Expenses (1)(4)	(16,912)		(17,827)	(17,781)
Operating (Loss) Income	\$ 28,568	\$	(75,309)	\$ 51,767
Depreciation and Amortization Expenses				
Structural Systems	\$ 8,688	\$	9,417	\$ 10,959
Electronic Systems	14,087		17,267	17,928
Corporate Administration	85		162	137
Total Depreciation and Amortization Expenses	\$ 22,860	\$	26,846	\$ 29,024
Capital Expenditures		-		
Structural Systems	\$ 15,661	\$	11,559	\$ 12,742
Electronic Systems	3,032		4,419	5,782
Corporate Administration	_		10	 30
Total Capital Expenditures	\$ 18,693	\$	15,988	\$ 18,554

- (1) Includes cost not allocated to either the Structural Systems or Electronic Systems operating segments.
- (2) The results for 2015 included \$57.2 million of goodwill impairment charge.
- (3) The results for 2015 included \$32.9 million of an intangible asset impairment charge.
- (4) The results for 2014 included \$1.2 million of workers' compensation insurance expenses included in gross profit and not allocated to the operating segments.

Segment assets include assets directly identifiable with each segment. Corporate assets include assets not specifically identified with a business segment, including cash. The following table summarizes our segment assets for 2016 and 2015:

(In	thousands
Dο	combor 31

	 2016	2015
Total Assets		
Structural Systems	\$ 175,580	\$ 179,134
Electronic Systems	325,780	363,227
Corporate Administration	14,069	14,720
Total Assets	\$ 515,429	\$ 557,081
Goodwill and Intangibles		
Structural Systems	\$ 3,745	\$ 4,866
Electronic Systems	180,382	207,595
Total Goodwill and Intangibles	\$ 184,127	\$ 212,461

In the first quarter of 2016, we entered into and completed the sale of our Pittsburgh, Pennsylvania and Miltec operations, both of which were part of our Electronic Systems operating segment. See Note 1 for additional information.

# Note 19. Supplemental Quarterly Financial Data (Unaudited)

	(In thousands, except per share amounts)																		
			Three Mo 20	nths l	Ended			Three Months Ended 2015											
	Dec 31		Oct 1		Jul 2		Apr 2	Dec 31		Oct 3			Jul 4		Apr 4				
Net Revenues	\$ 142,486	\$	132,571	\$	133,437	\$	142,148	\$	156,576		161,670	\$	174,845	\$	172,920				
Gross Profit	27,786		25,223		26,215		26,969		22,796		20,028		31,207		26,761				
Income (Loss) Before Taxes	5,825		6,248		5,331		20,709		(90,170)		(90,170)		(90,170)		(16,447)		3,061		(3,034)
Income Tax Expense (Benefit)	2,989		1,234		1,470		7,159	(24,997)			(6,932)		1,279		(1,061)				
Net Income (Loss)	\$ 2,836	\$	5,014	\$	3,861	\$	13,550	\$	(65,173)	\$	(9,515)	\$	1,782	\$	(1,973)				
Earnings (Loss) Per Share																			
Basic earnings (loss) per share	\$ 0.25	\$	0.45	\$	0.35	\$	1.22	\$	(5.88)	\$	(0.86)	\$	0.16	\$	(0.18)				
Diluted earnings (loss) per share	\$ 0.25	\$	0.44	\$	0.34	\$	1.21	\$	(5.88)	\$	(0.86)	\$	0.16	\$	(0.18)				

In the first quarter of 2016, we entered into and completed the sale of our Pittsburgh, Pennsylvania and Miltec operations, both of which were part of our Electronic Systems operating segment. We recorded a preliminary pre-tax gain of \$18.8 million. See Note 1 for additional information.

In the fourth quarter of 2015, we recorded a goodwill impairment charge in our Structural Systems operating segment of \$57.2 million. In addition, we recorded an intangible asset impairment charge in our Electronic Systems operating segment of \$32.9 million related to the write off an indefinite-lived trade name intangible asset.

In the third quarter of 2015, we recorded loss on extinguishment of debt of \$11.9 million which was made up of the call premium to retire the existing \$200.0 million senior unsecured notes in July 2015 of \$9.8 million and the write off of the unamortized debt issuance costs associated with the existing \$200.0 million senior unsecured notes of \$2.1 million.

Also in the third quarter of 2015, we recorded a charge in our Structural Systems operating segment related to estimated cost overruns as a result of a change in the contract requirements for the remaining contractual period for a regional jet program of \$10.0 million. This amount was recorded as part of cost of goods sold in our results of operations and increased accrued liabilities by \$7.6 million and other long-term liabilities by \$2.4 million.

In the second quarter of 2015, we recorded loss on extinguishment of debt of \$2.8 million which was made up of the write off of the unamortized debt issuance costs associated with the existing senior secured term loan and existing senior secured revolving credit facility when the existing senior secured term loan was paid off in June 2015 and both were replaced with the Credit Facilities.

# DUCOMMUN INCORPORATED AND SUBSIDIARIES CONSOLIDATED VALUATION AND QUALIFYING ACCOUNTS YEARS ENDED DECEMBER 31, 2016, 2015, AND 2014 (in thousands)

# SCHEDULE II

Description 2016		Balance at Beginning of Period		Charged to Costs and Expenses (1)	 Deductions	Balance at End of Period		
	Allowance for Doubtful Accounts	\$ 359	\$	233	\$ 97	\$	495	
	Valuation Allowance on Deferred Tax Assets	7,477		(870)	_		6,607	
20	15							
	Allowance for Doubtful Accounts (1)	\$ 252	\$	235	\$ 128	\$	359	
	Valuation Allowance on Deferred Tax Assets	6,882		595	_		7,477	
20	14							
	Allowance for Doubtful Accounts	\$ 489	\$	166	\$ 403	\$	252	
	Valuation Allowance on Deferred Tax Assets	4,650		2,232	_		6,882	

<sup>(1)</sup> Included amount that was part of assets held for sale.

#### **EXHIBIT INDEX**

#### **Exhibit**

#### No. <u>Description</u>

- 2.1 Agreement and Plan of Merger, dated as of April 3, 2011, among Ducommun Incorporated, DLBMS, Inc. and LaBarge, Inc. Incorporated by reference to Exhibit 2.1 to Form 8-K filed on April 5, 2011.
- 2.2 Stock Purchase Agreement dated January 22, 2016, by and among Ducommun Incorporated, Ducommun LaBarge Technologies, Inc., as Seller, LaBarge Electronics, Inc., and Intervala, LLC, as Buyer. Incorporated by reference to Exhibit 2.1 to Form 8-K dated January 25, 2016.
- 2.3 Stock Purchase Agreement dated February 24, 2016, by and between Ducommun LaBarge Technologies, Inc., as Seller, and General Atomics, as Buyer. Incorporated by reference to Exhibit 2.1 to Form 8-K dated February 24, 2016.
- 3.1 Restated Certificate of Incorporation filed with the Delaware Secretary of State on May 29, 1990. Incorporated by reference to Exhibit 3.1 to Form 10-K for the year ended December 31, 1990.
- 3.2 Certificate of Amendment of Certificate of Incorporation filed with the Delaware Secretary of State on May 27, 1998. Incorporated by reference to Exhibit 3.2 to Form 10-K for the year ended December 31, 1998.
- 3.3 Bylaws as amended and restated on March 19, 2013. Incorporated by reference to Exhibit 99.1 to Form 8-K dated March 22, 2013.
- 3.4 Amendment to Bylaws dated January 5, 2017. Incorporated by reference to Exhibit 99.2 to Form 8-K dated January 9, 2017.
- 10.1 Credit Agreement, dated as of June 29, 2015, among Ducommun Incorporated, certain of its subsidiaries, Bank of America, N.A., as administrative agent, swingline lender and issuing bank, and other lenders party thereto. Incorporated by reference to Exhibit 10.1 to Form 8-K dated June 29, 2015.
- \*10.2 2007 Stock Incentive Plan. Incorporated by reference to Appendix B of Definitive Proxy Statement on Schedule 14a, filed on March 29, 2010.
- \*10.3 2013 Stock Incentive Plan (Amended and Restated March 18, 2015). Incorporated by reference to Appendix B of Definitive Proxy Statement on Schedule 14a, filed on April 22, 2015.
- \*10.4 Form of Stock Option Agreement for 2016 and earlier. Incorporated by reference to Exhibit 10.8 to Form 10-K for the year ended December 31, 2003.
- \*10.5 Form of Stock Option Agreement for 2017 and after.
- \*10.6 Form of Performance Stock Unit Agreement for 2014 and 2015. Incorporated by reference to Exhibit 10.19 to Form 8-K dated April 28, 2014.
- \*10.7 Form of Performance Stock Unit Agreement for 2016. Incorporated by reference to Exhibit 10.6 to Form 10-Q for the period ended April 2, 2016.
- \*10.8 Form of Restricted Stock Unit Agreement for 2016 and earlier. Incorporated by reference to Exhibit 99.1 to Form 8-K dated May 10, 2010.
- \*10.9 Form of Restricted Stock Unit Agreement for 2017 and after.
- \*10.10 Form of Directors' Restricted Stock Unit Agreement. Incorporated by reference to Exhibit 99.1 to Form 8-K dated May 10, 2010.
- \*10.11 Performance Restricted Stock Unit Agreement dated January 23, 2017 between Ducommun Incorporated and Stephen G. Oswald.

#### **Exhibit**

#### No. <u>Description</u>

\*10.12 Form of Indemnity Agreement entered with all directors and officers of Ducommun. Incorporated by reference to Exhibit 10.8 to Form 10-K for the year ended December 31, 1990. All of the Indemnity Agreements are identical except for the name of the director or officer and the date of the Agreement:

<u>Director/Officer</u>	Date of Agreement
Kathryn M. Andrus	January 30, 2008
Richard A. Baldridge	March 19, 2013
Joseph C. Berenato	November 4, 1991
Gregory S. Churchill	March 19, 2013
Robert C. Ducommun	December 31, 1985
Dean M. Flatt	November 5, 2009
Douglas L. Groves	February 12, 2013
Jay L. Haberland	February 2, 2009
James S. Heiser	May 6, 1987
Stephen G. Oswald	January 23, 2017
Amy M. Paul	January 23, 2017
Robert D. Paulson	March 25, 2003
Anthony J. Reardon	January 8, 2008
Jerry L. Redondo	October 1, 2015
Rosalie F. Rogers	July 24, 2008
Christopher D. Wampler	January 1, 2016

- \*10.13 Ducommun Incorporated 2016 Bonus Plan. Incorporated by reference to Exhibit 99.3 to Form 8-K dated March 1, 2016.
- \*10.14 Ducommun Incorporated 2017 Bonus Plan. Incorporated by reference to Exhibit 99.1 to Form 8-K dated February 27, 2017.
- \*10.15 Directors' Deferred Compensation and Retirement Plan, as amended and restated February 2, 2010. Incorporated by reference to Exhibit 10.15 to Form 10-K for the year ended December 31, 2009.
- \*10.16 Key Executive Severance Agreement between Ducommun Incorporated and Stephen G. Oswald dated January 23, 2017. Incorporated by reference to Exhibit 99.1 to Form 8-K dated January 27, 2017.
- \*10.17 Form of Key Executive Severance Agreement between Ducommun Incorporated and each of the individuals listed below. Incorporated by reference to Exhibit 99.2 to Form 8-K dated January 27, 2017. All of the Key Executive Severance Agreements are identical except for the name of the person and the address for notice:

<u>Person</u>	Date of Agreement
Kathryn M. Andrus	January 23, 2017
Douglas L. Groves	January 23, 2017
James S. Heiser	January 23, 2017
Amy M. Paul	January 23, 2017
Anthony J. Reardon	January 23, 2017
Jerry L. Redondo	January 23, 2017
Rosalie F. Rogers	January 23, 2017
Christopher D. Wampler	January 23, 2017

- \*10.18 Employment Letter Agreement dated January 3, 2017 between Ducommun Incorporated and Stephen G. Oswald. Incorporated by reference to Exhibit 99.1 to Form 8-K dated January 9, 2017.
- \*10.19 Employment Letter Agreement dated December 19, 2016 between Ducommun Incorporated and Amy M. Paul.
- \*10.20 Transition Services Letter Agreement dated January 10, 2017 between Ducommun Incorporated and James S. Heiser. Incorporated by reference to Exhibit 99.1 to Form 8-K dated January 16, 2017.

# Exhibit

101.PRE

	No.	<u>Description</u>
	21	Subsidiaries of the registrant.
	23	Consent of Independent Registered Public Accounting Firm.
	31.1	Certification of Principal Executive Officer.
	31.2	Certification of Principal Financial Officer.
	32	Certification Pursuant to 18 U.S.C. Section 1350, as Adopted Pursuant to Section 906 of the Sarbanes-Oxley Act of 2002.
101.INS XBRL Instance Document		
	101.SCF	H XBRL Taxonomy Extension Schema
	101.CA	L XBRL Taxonomy Extension Calculation Linkbase
	101.DEI	F XBRL Taxonomy Extension Definition Linkbase
	101.LAI	B XBRL Taxonomy Extension Label Linkbase

<sup>\*</sup> Indicates an executive compensation plan or arrangement.

XBRL Taxonomy Extension Presentation Linkbase

# ITEM 16. FORM 10-K SUMMARY

Not applicable.

# **SIGNATURES**

Pursuant to the requirements of Section 13 or 15(d) of the Securities and Exchange Act of 1934, the registrant has duly caused this report to be signed on its behalf by the undersigned, thereunto duly authorized.

DUCOMMUN INCORPORATED

Date: March 6, 2017 By: /s/ Stephen G. Oswald

Stephen G. Oswald

President and Chief Executive Officer

Pursuant to the requirements of the Securities and Exchange Act of 1934, this report has been duly signed below by the following persons on behalf of the registrant and in the capacities indicated on March 6, 2017.

Signature	Title
/s/ Stephen G. Oswald	President and Chief Executive Officer
Stephen G. Oswald	(Principal Executive Officer)
/s/ Douglas L. Groves	Vice President, Chief Financial Officer and Treasurer
Douglas L. Groves	(Principal Financial Officer)
/s/ Christopher D. Wampler	Vice President, Controller and Chief Accounting Officer
Christopher D. Wampler	(Principal Accounting Officer)
/s/ Anthony J. Reardon	Chairman of the Board
Anthony J. Reardon	
/s/ Richard A. Baldridge	Director
Richard A. Baldridge	
/s/ Joseph C. Berenato	Director
Joseph C. Berenato	
/s/ Gregory S. Churchill	Director
Gregory S. Churchill	
/s/ Robert C. Ducommun	Director
Robert C. Ducommun	
/s/ Dean M. Flatt	Director
Dean M. Flatt	
/s/ Jay L. Haberland	Director
Jay L. Haberland	
/s/ Robert D. Paulson	Director
Robert D. Paulson	

# **DUCOMMUN INCORPORATED**

#### STOCK OPTION AGREEMENT

This stock option agreement is made as of [Date] (the "Effective Date"), between Ducommun Incorporated, a Delaware corporation (the "Corporation"), and [Executive] ("Option Holder").

#### RECITALS

This stock option agreement is pursuant to the 2013 Stock Incentive Plan (the "Plan"). This stock option agreement DOES NOT represent an incentive stock option as defined in Section 422A of the Internal Revenue Code. This stock option agreement expires on [Date] (the "Expiration Date").

#### AGREEMENTS

- 1. <u>Grant</u>. The Corporation hereby grants to the Option Holder the right and option to purchase, on the terms and conditions hereinafter set forth, all or any part of an aggregate of [XXX] shares of the Common Stock at the purchase price of \$[XX.XX] per share, being 100% of the fair market value of the Common Stock on the date the option is granted, exercisable from time to time in accordance with the provisions of this Agreement until the close of business on the Expiration Date.
- 2. <u>Definitions</u>. Unless the context clearly indicates otherwise, and subject to the terms and conditions of the Plan as the same may be amended from time to time, the following terms, when used in this stock option agreement, shall have the meanings set forth in this Section 2.

"Common Stock" shall mean the Common Stock, \$.01 par value, of the Corporation or such other class of shares or other securities as may be applicable pursuant to the provisions of Section 7 of this stock option agreement.

"Subsidiary" shall mean a corporation or other form of business entity more than 50% of the voting shares of which is owned or controlled, directly or indirectly, by the Corporation and which is designated by the Committee for participation in the Plan by the key employees thereof.

"Committee" shall mean the Compensation Committee of the Board of Directors of the Corporation, or if there is no such committee acting, the Board of Directors of the Corporation.

- 3. <u>Conditions to Exercise</u>. The Option Holder may not purchase any shares by exercise of this option unless the Option Holder shall have remained in the employ of the Corporation and/or a Subsidiary until at least [Date]. On and after [Date], the Option Holder may purchase, by exercise of this option, an aggregate of not more than one-fourth of the total number of shares subject to this option. On and after [Date], the Option Holder may purchase, by exercise of this option, an additional one-fourth of such total number of shares. On and after [Date], the Option Holder may purchase, by exercise of this option, an additional one-fourth of such total number of shares. On and after [Date], until this option expires, the Option Holder may purchase, by exercise of this option, all or any part of the shares subject to this option.
- 4. <u>Exercise by the Option Holder</u>. This option may be exercised solely by the Option Holder, except as provided in Section 5 below in the event of the Option Holder's death.
- 5. <u>Termination</u>. This option shall terminate if and when the Option Holder shall cease to be an employee of the Corporation or a Subsidiary, except as follows:
  - (a) <u>Death</u>. If the Option Holder dies while employed by the Corporation or a Subsidiary, or while this option was exercisable by him or her in accordance with paragraph (b) or (c) below after his or her retirement, permanent disability or the termination of his or her employment other than for cause, this option may be exercised (for not more than the number of shares as to which the Option Holder might have exercised this Option at the time of such death) by the personal representative of the decedent or, by such person or persons as shall have acquired the Option Holder's rights under this option by will or by the laws of descent and distribution at any time (i) prior to the Expiration Date, in the event the Expiration Date is not more than one year following the date of death, or (ii) within such one year, in the event that the Expiration Date is more than one year following such date of death;
- (b) Retirement or Permanent Disability. If the Option Holder retires or becomes permanently disabled, this option may be exercised (for not more than the number of shares as to which the Option Holder might have exercised this option on the date of his or her retirement or permanent disability) at any time prior to the Expiration Date. As used herein, the term "retirement" shall mean that, on the date on which the Option Holder terminates employment with the Corporation or a Subsidiary, either (x) the Option Holder is sixty-five (65) or more years of age, or (y) the combination of the Option Holder's age plus years of service equals not less than seventy (70). As used herein, the term "permanent disability" shall mean the date on which the Option Holder

has not worked or been able to work due to physical or mental incapacity for a period of one-hundred eighty (180) consecutive days.

- (c) Other Termination. If the employment of the Option Holder with the Corporation or a Subsidiary is terminated for any reason other than by death, permanent disability or retirement, this option may be exercised (for not more than the number of shares as to which the Option Holder might have exercised this option on the date on which his or her employment was terminated) at any time (i) prior to the Expiration Date in the event the Expiration Date is not more than three months following the date of such retirement or termination, or (ii) within such three-month period, in the event that the Expiration Date is more than three months following the date of such termination of employment; provided, however, that if the Option Holder is dismissed for cause, of which the Committee shall be the sole judge, this option shall terminate forthwith. The Committee may determine that, for the purpose of the Plan, the Option Holder while on a leave of absence will be considered as still in the employ of the Corporation, provided that this option shall be exercisable during a leave of absence only as to the number of shares as to which it was exercisable at the commencement of such leave of absence.
- 6. <u>Method of Exercise</u>. A person electing to exercise this option shall deliver to the Secretary of the Corporation a written notice of such election and of the number of shares such person has elected to purchase and shall at the time of exercise tender the full purchase price of the shares such person has elected to purchase. The purchase price for the shares may, at the election of the Option Holder, be paid with previously issued shares of Common Stock of the Company, or the deduction of shares of Common Stock to be issued in connection with the exercise of this Option.

# 7. Adjustments

- (a) If the outstanding shares of Common Stock of the Company are increased, decreased, changed into or exchanged for a different number or kind of shares or securities of the Company through recapitalization (other than the conversion of convertible securities according to their terms), reclassification, stock dividend, stock split or reverse stock split, an appropriate and proportionate adjustment shall be made, or if the Company shall spin-off, spin-out or otherwise distribute assets with respect to the outstanding shares of Common Stock of the Company, an appropriate and proportionate adjustment may be made in the discretion of the Committee, in (i) the maximum number and kind of shares as to which options may be granted under the Plan, (ii) the number and kind of shares subject to outstanding options, and (iii) the exercise price for each share under outstanding options, without any change in the aggregate purchase price or value applicable to the unexercised portion of the outstanding options.
- (b) In the event of the dissolution or liquidation of the Company, or upon any merger, consolidation or reorganization of the Company with any other corporations or entities as a result of which the Company is not the surviving corporation, or upon the sale of all or substantially all of the assets of the Company or the acquisition of more than 80% of the stock of the Company by another corporation or entity, there shall be substituted for each of the shares of Common Stock then subject to the Plan the number and kind of shares of stock, securities or other assets which would have been issuable or payable in respect of or in exchange for such Common Stock then subject to the Plan, as if the optionee had been the owner of such shares as of the transaction date. Any securities so substituted shall be subject to similar successive adjustments.
- 8. <u>No Right to Continued Employment</u>. Nothing in the Plan, in this stock option agreement or in any other instrument executed pursuant thereto shall confer upon the Option Holder any right to continue in the employ of the Corporation or any Subsidiary of the Corporation or shall interfere in any way with the right of the Corporation or any such Subsidiary to at any time terminate the employment of the Option Holder with or without cause.
- 9. <u>Legal Requirements</u>. No shares issuable upon the exercise of this option shall be issued or delivered unless and until, in the opinion of counsel for the Corporation, all applicable requirements of federal and state law and of the Securities and Exchange Commission pertaining to the issuance and sale of such shares and any applicable listing requirements of any national securities exchange on which shares of the same class are then listed, shall have been fully complied with. In connection with any such issuance or transfer, the person acquiring the shares shall, if requested by the Corporation, give assurances satisfactory to counsel to the Corporation in respect of such matters as the Corporation or any Subsidiary of the Corporation may deem desirable to assure compliance with all applicable legal requirements.
- 10. <u>No Rights as a Shareholder</u>. Neither the Option Holder nor any beneficiary or other person claiming under or through the Option Holder shall have any right, title or interest in or to any shares of Common Stock allocated or reserved for the purpose of the Plan or subject to this Agreement except as to such shares of Common Stock, if any, as shall have been issued or transferred to such person.
- 11. <u>Withholding</u>. The Corporation or any Subsidiary of the Corporation may make such provisions as it may deem appropriate for the withholding of any taxes which the Corporation or such Subsidiary determines it is required to withhold in connection with this stock option agreement and the transactions contemplated hereby, and the Corporation or any such Subsidiary may require the Option Holder or other person exercising this Option to pay to the Corporation or such Subsidiary in cash any amount or amounts which may be required to be paid as withheld taxes in connection with any exercise of this Option or any other transaction contemplated hereby as a condition to the exercise of this Option and issuance of shares of the Common Stock,

provided, however, that any amount withheld for taxes in connection with any exercise of this Option may, at the election of the Option Holder, be paid with previously issued shares of Common Stock or the deduction of shares of Common Stock to be issued in connection with the exercise of this Option.

- 12. <u>No Assignments</u>. Neither this stock option agreement, nor this option nor any other rights and privileges granted hereby shall be transferred, assigned, pledged or hypothecated in any way, whether by operation of law of descent and distribution. Upon any attempt to so transfer, assign, pledge, hypothecate or otherwise dispose of this stock option agreement, this option or any other right or privilege granted hereby contrary to the provisions hereof, this stock option agreement, this option and all of such rights and privileges shall immediately become null and void.
- 13. <u>Other Programs</u>. Nothing contained in this stock option agreement shall affect the right of the Option Holder to participate in and receive benefits under and in accordance with the then current provisions of any pension, insurance, profitsharing or other employee benefit plan or program of the Corporation or of any Subsidiary of the Corporation.
- 14. The Plan. The option hereby granted is subject to, and the Corporation and Option Holder agree to be bound by all of the terms and conditions of the Plan as the same may be amended from time to time in accordance with the terms thereof, but no such amendment may adversely affect the Option Holder's rights under this stock option agreement. Option Holder acknowledges receipt of a complete copy of the Plan.
- 15. <u>Consideration</u>. The consideration for the rights and benefits conferred on Option Holder by this option are the services rendered by the Option Holder after and not before the grant of this option.
- 16. <u>Applicable Law</u>. This option has been granted as of the effective date set forth above at Los Angeles, California, and the interpretation, performance and enforcement of this Agreement shall be governed by the laws of the State of California.

By:		
•	Chief Executive Officer	
D		
By:		
	Secretary	
		Option Holder

**DUCOMMUN INCORPORATED** 

#### **DUCOMMUN INCORPORATED**

#### RESTRICTED STOCK UNIT AGREEMENT

This restricted stock unit agreement is made as of [Date] (the "Effective Date"), between Ducommun Incorporated, a Delaware corporation (the "Corporation"), and [Executive] ("Award Holder").

# RECITALS

This restricted stock unit agreement is pursuant to the 2013 Stock Incentive Plan (the "Plan").

# AGREEMENTS

- 1. <u>Grant</u>. The Corporation hereby grants to the Award Holder an award (the "Award") of [XXX] restricted stock units (the "Restricted Stock Units"), subject to certain adjustments as described herein. Each restricted stock unit represents the right to receive one share of Common Stock, subject to the conditions set forth in this restricted stock unit agreement and the Plan.
- 2. <u>Definitions</u>. Unless the context clearly indicates otherwise, and subject to the terms and conditions of the Plan as the same may be amended from time to time, the following terms, when used in this restricted stock unit agreement, shall have the meanings set forth in this Section 2.

"Common Stock" shall mean the Common Stock, \$.01 par value, of the Corporation or such other class of shares or other securities as may be applicable pursuant to the provisions of Section 7 of this restricted stock unit agreement.

"Subsidiary" shall mean a corporation or other form of business entity more than 50% of the voting shares of which is owned or controlled, directly or indirectly, by the Corporation and which is designated by the Committee for participation in the Plan by the key employees thereof.

"Committee" shall mean the Compensation Committee of the Board of Directors of the Corporation, or if there is no such committee acting, the Board of Directors of the Corporation.

- 3. <u>Vesting</u>. Provided that the Award Holder has remained in the employ of the Corporation and/or its Subsidiaries throughout the period from the Effective Date until [Date], one-third of the Restricted Stock Units shall vest on [Date] (the "First Vesting Date"). Provided that the Award Holder has remained in the employ of the Corporation and/or its Subsidiaries throughout the period from the Effective Date until [Date], an additional one-third of the Restricted Stock Units shall vest on January 23, 2019 (the "Second Vesting Date"). Provided that the Award Holder has remained in the employ of the Corporation and/or its Subsidiaries throughout the period from the Effective Date until [Date], an additional one-third of the Restricted Stock Units shall vest on [Date] (the "Third Vesting Date"). The First Vesting Date, the Second Vesting Date and the Third Vesting Date are each the "Vesting Date" for the Restricted Stock Units that vest on such date. Restricted Stock Units that have vested and are no longer subject to a substantial risk of forfeiture are referred to herein as "Vested Units." Restricted Stock Units that are not vested and remain subject to a substantial risk of forfeiture are referred to herein as "Unvested Units."
- 4. <u>Settlement of Vested Units</u>. Upon the vesting of all or a portion of the Award, one share of Common Stock shall be issuable for each Vested Unit (the "RSU Shares"). Thereafter, the Corporation will transfer such RSU Shares to the Award Holder upon the satisfaction of any required tax withholding obligations, securities law registration or other requirements, and applicable stock exchange listing. No fractional shares shall be issued with respect to the Award. The Award Holder shall not acquire or have any rights as a shareholder of the Corporation by virtue of this restricted stock unit agreement (or the Award evidenced hereby) until the certificates representing shares of Common Stock issuable pursuant to this Award are actually issued and delivered to the Award Holder in accordance with the terms of the Plan and this restricted stock unit agreement.
- 5. <u>Termination</u>. If the Award Holder's employment with the Corporation or a Subsidiary terminates at any time for any reason prior to the Vesting Date, except as provided in this Section 5 or as determined by the Committee in its sole and absolute discretion, the Unvested Units will be forfeited and cancelled and surrendered to the Corporation without payment of any consideration, effective on the date of the Award Holder's termination of employment. Upon the termination of the Award Holder's employment with the Corporation or a Subsidiary as a result of death or "permanent disability" (as defined herein) the Restricted Stock Units shall become fully vested on the date of such death or "permanent disability". As used herein, the term "permanent disability" shall mean the date on which the Award Holder has not worked or been able to work due to physical or mental incapacity for a period of one hundred eighty (180) consecutive days.

# 6. Adjustments

(a) If the outstanding shares of Common Stock of the Corporation are increased, decreased, changed into or exchanged for a different number or kind of shares or securities of the Corporation through recapitalization (other than the conversion of convertible securities according to their terms), reclassification, stock dividend, stock split or reverse stock

split, an appropriate and proportionate adjustment shall be made, or if the Corporation shall spin-off, spin-out or otherwise distribute assets with respect to the outstanding shares of Common Stock of the Corporation, an appropriate and proportionate adjustment shall be made, in the number of restricted stock units subject to this Award.

- (b) In the event of the dissolution or liquidation of the Corporation, or upon any merger, consolidation or reorganization of the Corporation with any other corporations or entities as a result of which the Corporation is not the surviving corporation, or upon the sale of all or substantially all of the assets of the Corporation or the acquisition of more than 80% of the stock of the Corporation by another corporation or entity, there shall be substituted for each of the shares of Common Stock then subject to this Award the number and kind of shares of stock, securities or other assets which would have been issuable or payable in respect of or in exchange for such Common Stock then subject to the Award, as if the Award Holder had been the owner of such shares as of the transaction date. Any securities so substituted shall be subject to similar successive adjustments.
- 7. No Right to Continued Employment. Nothing in the Plan, in this restricted stock unit agreement or in any other instrument executed pursuant thereto shall confer upon the Award Holder any right to continue in the employ of the Corporation or any Subsidiary of the Corporation or shall interfere in any way with the right of the Corporation or any such Subsidiary to at any time terminate the employment of the Award Holder with or without cause.
- 8. <u>Legal Requirements</u>. No shares issuable under this Award shall be issued or delivered unless and until, in the opinion of counsel for the Corporation, all applicable requirements of federal and state law and of the Securities and Exchange Commission pertaining to the issuance and sale of such shares and any applicable listing requirements of any national securities exchange on which shares of the same class are then listed, shall have been fully complied with. In connection with any such issuance or transfer, the person acquiring the shares shall, if requested by the Corporation, give assurances satisfactory to counsel to the Corporation in respect of such matters as the Corporation or any Subsidiary of the Corporation may deem desirable to assure compliance with all applicable legal requirements.
- 9. <u>No Rights as a Shareholder</u>. Neither the Award Holder nor any beneficiary or other person claiming under or through the Award Holder shall have any right, title or interest in or to any shares of Common Stock allocated or reserved for the purpose of the Plan or subject to this Agreement except as to such shares of Common Stock, if any, as shall have been issued or transferred to such person.
- 10. <u>Withholding</u>. The Corporation or any Subsidiary of the Corporation may make such provisions as it may deem appropriate for the withholding of any taxes which the Corporation or such Subsidiary determines it is required to withhold in connection with this restricted stock unit agreement and the transactions contemplated hereby, and the Corporation or any such Subsidiary may require the Award Holder to pay to the Corporation or such Subsidiary in cash any amount or amounts which may be required to be paid as withheld taxes in connection with any issuance of Common Stock pursuant to this Award or any other transaction contemplated hereby as a condition to the issuance of shares of the Common Stock, provided, however, that any amount withheld for taxes in connection with this Award may, at the election of the Award Holder, be paid with previously issued shares of Common Stock or the deduction of shares of Common Stock to be issued in connection with this Award.
- 11. <u>No Assignments</u>. Neither this restricted stock unit agreement, nor this Award nor any other rights and privileges granted hereby shall be transferred, assigned, pledged or hypothecated in any way, whether by operation of law of descent and distribution. Upon any attempt to so transfer, assign, pledge, hypothecate or otherwise dispose of this restricted stock unit agreement, this Award or any other right or privilege granted hereby contrary to the provisions hereof, this restricted stock unit agreement, this Award and all of such rights and privileges shall immediately become null and void.
- 12. <u>Other Programs</u>. Nothing contained in this restricted stock unit agreement shall affect the right of the Award Holder to participate in and receive benefits under and in accordance with the then current provisions of any pension, insurance, profitsharing or other employee benefit plan or program of the Corporation or of any Subsidiary of the Corporation.
- 13. The Plan. The Award hereby granted is subject to, and the Corporation and Award Holder agree to be bound by all of the terms and conditions of the Plan as the same may be amended from time to time in accordance with the terms thereof, but no such amendment may adversely affect the Award Holder's rights under this restricted stock unit agreement. Award Holder acknowledges receipt of a complete copy of the Plan.
- 14. <u>Committee Authority</u>. All questions arising under the Plan or under this restricted stock unit agreement shall be decided by the Committee in its total and absolute discretion. It is expressly understood that the Committee is authorized to administer, construe and make all determinations necessary or appropriate to the administration of the Plan and this restricted stock unit agreement, all of which shall be binding upon the Award Holder to the maximum extent permitted by the Plan.
- 15. <u>Consideration</u>. The consideration for the rights and benefits conferred on Award Holder by this Award are the services rendered by the Award Holder after and not before the grant of this Award.
- 16. <u>Applicable Law</u>. This Award has been granted as of the effective date set forth above at Los Angeles, California, and the interpretation, performance and enforcement of this Agreement shall be governed by the laws of the State of California.

# DUCOMMUN INCORPORATED

	Secretary	
Ву:	Sacratary	
	Chief Executive Officer	

# **DUCOMMUN INCORPORATED**

#### PERFORMANCE RESTRICTED STOCK UNIT AGREEMENT

This performance restricted stock unit agreement is made as of January 23, 2017 (the "Effective Date"), between Ducommun Incorporated, a Delaware corporation (the "Corporation"), and Stephen G. Oswald ("Award Holder").

#### RECITALS

This restricted stock unit agreement is pursuant to the 2013 Stock Incentive Plan (the "Plan").

# AGREEMENTS

- 1. <u>Grant</u>. The Corporation hereby grants to the Award Holder an award (the "Award") of 80,000 performance restricted stock units (the "Restricted Stock Units"), subject to certain adjustments as described herein. Each restricted stock unit represents the right to receive one share of Common Stock, subject to the conditions set forth in this restricted stock unit agreement and the Plan.
- 2. <u>Definitions</u>. Unless the context clearly indicates otherwise, and subject to the terms and conditions of the Plan as the same may be amended from time to time, the following terms, when used in this restricted stock unit agreement, shall have the meanings set forth in this Section 2.
  - "Common Stock" shall mean the Common Stock, \$.01 par value, of the Corporation or such other class of shares or other securities as may be applicable pursuant to the provisions of Section 7 of this restricted stock unit agreement.
  - "Subsidiary" shall mean a corporation or other form of business entity more than 50% of the voting shares of which is owned or controlled, directly or indirectly, by the Corporation and which is designated by the Committee for participation in the Plan by the key employees thereof.
  - "Committee" shall mean the Compensation Committee of the Board of Directors of the Corporation, or if there is no such committee acting, the Board of Directors of the Corporation.
    - "Starting Price" shall mean \$28.14.
  - "Future Price" shall mean the average of the closing price of the Common Stock of the Corporation on the New York Stock Exchange for a period of thirty (30) consecutive trading days.
- 3. <u>Vesting</u>. Provided that the Award Holder has remained in the employ of the Corporation and/or its Subsidiaries throughout the period from the Effective Date until the vesting of the Restricted Stock Units:
- (a) One-third of the Restricted Stock Units shall vest when the Future Price exceeds 150% of the Starting Price (the "First Vesting Date"),
- (b) One-third of the Restricted Stock Units shall vest when the Future Price exceeds 200% of the Starting Price (the "Second Vesting Date"), and
- (c) One-third of the Restricted Stock Units shall vest when the Future Price exceeds 250% of the Starting Price (the "Third Vesting Date").
- The First Vesting Date, the Second Vesting Date and the Third Vesting Date are each the "Vesting Date" for the Restricted Stock Units that vest on such date. Restricted Stock Units that have vested and are no longer subject to a substantial risk of forfeiture are referred to herein as "Vested Units." Restricted Stock Units that are not vested and remain subject to a substantial risk of forfeiture are referred to herein as "Unvested Units."
- 4. <u>Settlement of Vested Units</u>. Upon the vesting of all or a portion of the Award, one share of Common Stock shall be issuable for each Vested Unit (the "RSU Shares"). Thereafter, the Corporation will transfer such RSU Shares to the Award Holder upon the satisfaction of any required tax withholding obligations, securities law registration or other requirements, and applicable stock exchange listing. No fractional shares shall be issued with respect to the Award. The Award Holder shall not acquire or have any rights as a shareholder of the Corporation by virtue of this restricted stock unit agreement (or the Award evidenced hereby) until the certificates representing shares of Common Stock issuable pursuant to this Award are actually issued and delivered to the Award Holder in accordance with the terms of the Plan and this restricted stock unit agreement.

5. <u>Termination</u>. If the Award Holder's employment with the Corporation or a Subsidiary terminates at any time for any reason prior to the Vesting Date, except as provided in this Section 5 or as determined by the Committee in its sole and absolute discretion, the Unvested Units will be forfeited and cancelled and surrendered to the Corporation without payment of any consideration, effective on the date of the Award Holder's termination of employment. Upon the termination of the Award Holder's employment with the Corporation or a Subsidiary as a result of death or "permanent disability" (as defined herein) the Restricted Stock Units shall become fully vested on the date of such death or "permanent disability". As used herein, the term "permanent disability" shall mean the date on which the Award Holder has not worked or been able to work due to physical or mental incapacity for a period of one hundred eighty (180) consecutive days.

# 6. Adjustments

- (a) If the outstanding shares of Common Stock of the Corporation are increased, decreased, changed into or exchanged for a different number or kind of shares or securities of the Corporation through recapitalization (other than the conversion of convertible securities according to their terms), reclassification, stock dividend, stock split or reverse stock split, an appropriate and proportionate adjustment shall be made, or if the Corporation shall spin-off, spin-out or otherwise distribute assets with respect to the outstanding shares of Common Stock of the Corporation, an appropriate and proportionate adjustment shall be made, in the number of restricted stock units subject to this Award.
- (b) In the event of the dissolution or liquidation of the Corporation, or upon any merger, consolidation or reorganization of the Corporation with any other corporations or entities as a result of which the Corporation is not the surviving corporation, or upon the sale of all or substantially all of the assets of the Corporation or the acquisition of more than 80% of the stock of the Corporation by another corporation or entity, there shall be substituted for each of the shares of Common Stock then subject to this Award the number and kind of shares of stock, securities or other assets which would have been issuable or payable in respect of or in exchange for such Common Stock then subject to the Award, as if the Award Holder had been the owner of such shares as of the transaction date. Any securities so substituted shall be subject to similar successive adjustments.
- 7. No Right to Continued Employment. Nothing in the Plan, in this restricted stock unit agreement or in any other instrument executed pursuant thereto shall confer upon the Award Holder any right to continue in the employ of the Corporation or any Subsidiary of the Corporation or shall interfere in any way with the right of the Corporation or any such Subsidiary to at any time terminate the employment of the Award Holder with or without cause.
- 8. <u>Legal Requirements</u>. No shares issuable under this Award shall be issued or delivered unless and until, in the opinion of counsel for the Corporation, all applicable requirements of federal and state law and of the Securities and Exchange Commission pertaining to the issuance and sale of such shares and any applicable listing requirements of any national securities exchange on which shares of the same class are then listed, shall have been fully complied with. In connection with any such issuance or transfer, the person acquiring the shares shall, if requested by the Corporation, give assurances satisfactory to counsel to the Corporation in respect of such matters as the Corporation or any Subsidiary of the Corporation may deem desirable to assure compliance with all applicable legal requirements.
- 9. <u>No Rights as a Shareholder</u>. Neither the Award Holder nor any beneficiary or other person claiming under or through the Award Holder shall have any right, title or interest in or to any shares of Common Stock allocated or reserved for the purpose of the Plan or subject to this Agreement except as to such shares of Common Stock, if any, as shall have been issued or transferred to such person.
- 10. <u>Withholding</u>. The Corporation or any Subsidiary of the Corporation may make such provisions as it may deem appropriate for the withholding of any taxes which the Corporation or such Subsidiary determines it is required to withhold in connection with this restricted stock unit agreement and the transactions contemplated hereby, and the Corporation or any such Subsidiary may require the Award Holder to pay to the Corporation or such Subsidiary in cash any amount or amounts which may be required to be paid as withheld taxes in connection with any issuance of Common Stock pursuant to this Award or any other transaction contemplated hereby as a condition to the issuance of shares of the Common Stock, provided, however, that any amount withheld for taxes in connection with this Award may, at the election of the Award Holder, be paid with previously issued shares of Common Stock or the deduction of shares of Common Stock to be issued in connection with this Award.
- 11. <u>No Assignments</u>. Neither this restricted stock unit agreement, nor this Award nor any other rights and privileges granted hereby shall be transferred, assigned, pledged or hypothecated in any way, whether by operation of law of descent and distribution. Upon any attempt to so transfer, assign, pledge, hypothecate or otherwise dispose of this restricted stock unit agreement, this Award or any other right or privilege granted hereby contrary to the provisions hereof, this restricted stock unit agreement, this Award and all of such rights and privileges shall immediately become null and void.
- 12. <u>Other Programs</u>. Nothing contained in this restricted stock unit agreement shall affect the right of the Award Holder to participate in and receive benefits under and in accordance with the then current provisions of any pension, insurance, profitsharing or other employee benefit plan or program of the Corporation or of any Subsidiary of the Corporation.

- 13. The Plan. The Award hereby granted is subject to, and the Corporation and Award Holder agree to be bound by all of the terms and conditions of the Plan as the same may be amended from time to time in accordance with the terms thereof, but no such amendment may adversely affect the Award Holder's rights under this restricted stock unit agreement. Award Holder acknowledges receipt of a complete copy of the Plan.
- 14. <u>Committee Authority</u>. All questions arising under the Plan or under this restricted stock unit agreement shall be decided by the Committee in its total and absolute discretion. It is expressly understood that the Committee is authorized to administer, construe and make all determinations necessary or appropriate to the administration of the Plan and this restricted stock unit agreement, all of which shall be binding upon the Award Holder to the maximum extent permitted by the Plan.
- 15. <u>Consideration</u>. The consideration for the rights and benefits conferred on Award Holder by this Award are the services rendered by the Award Holder after and not before the grant of this Award.
- 16. <u>Applicable Law</u>. This Award has been granted as of the effective date set forth above at Los Angeles, California, and the interpretation, performance and enforcement of this Agreement shall be governed by the laws of the State of California.

DUCOMMUN INCORPORATED
By: <u>/s/ Douglas L. Groves</u> Chief Financial Officer
By: <u>/s/ James S. Heiser</u> Secretary
/s/ Stephen G. Oswald
Award Holder

23301 Wilmington Avenue Carson, CA 90745-6209 310.513.7200 www.ducommun.com



December 19, 2016

#### **VIA OVERNIGHT MAIL**

Ms. Amy Paul [Home Address]

Dear Amy:

I am pleased on behalf of Ducommun Incorporated (the "Company" or "Ducommun") to confirm our offer of employment to you. Your initial title will be Vice President - Legal, and shortly after the first quarter of 2017, your title will be changed to Vice President, General Counsel and Secretary of the Company. This letter documents the terms of your employment.

# 1. Commencement

This offer is contingent on your acceptance of the offer by January 6, 2017 and reporting to work by January 30, 2017.

# 2. Salary

Your base salary will be \$315,000 per year, paid biweekly. Merit and salary reviews are conducted annually.

# 3. Sign-on Bonus

You will be paid a sign-on bonus of \$50,000 within the first month after you commence employment with the Company. The sign-on bonus shall be repaid by you to the Company if you terminate your employment within the first twelve (12) months after commencement other than for reasons described in Section 3 (c)(ii) of the Key Executive Severance Agreement (as discussed in paragraph 11 below).

#### 4. Annual Bonus Plan

You will be eligible to participate in Ducommun's annual bonus plan with a bonus target of 45% of base salary (with a maximum bonus potential of 135% of base salary). Bonuses are subject to the approval and are at the discretion of the Compensation Committee of the Board of Directors (the "Committee"). As a bonus participant, you must be employed by the Company at the time a bonus payment is made in order to be eligible to receive a bonus. Bonuses for 2017 are subject to the terms of the 2017 Bonus Plan, which is expected to be approved by the Committee in February 2017.

# 5. Stock-Based Compensation

You will be eligible to participate in Ducommun's stock incentive plans under which stock options, restricted stock units, and performance stock units (the "Stock Awards") are typically granted annually to senior officers of the Company. All such Stock Awards are subject to the approval of the Committee and will contain such terms as the Committee may determine.

Your Stock Awards for 2017 will be as follows:

- Stock options for 6,000 shares, with an exercise price equal to the closing price on the NYSE of Ducommun stock on the date of grant, which will vest in equal annual increments over a period of four years,
- Restricted stock units for 4,500 shares, which will vest in equal annual increments over three years, and
- Performance stock units for 6,000 shares, which will vest based on performance measures over a performance period (anticipated to be the three year period 2017-2019) established by the Committee.

Your stock options and restricted stock units will be granted as of the date you commence employment. Your performance stock units will be granted at the same time as other senior officers of the Company, which is anticipated to be in late-March 2017.

# 6. Benefits

You will be eligible to participate in the benefit programs provided by Ducommun to its corporate officers generally. These benefit programs include:

- Medical, dental, vision, disability and life insurance,
- 401(k) plan participation and Company matching contribution (currently the matching contribution is 50% of the first 6% of salary deferred, subject to IRS limits), subject to a 90-day waiting period,
- Monthly auto allowance in accordance with Company policy, currently \$1,427 per month, and
- Four (4) weeks paid vacation per year in accordance with Company policy.

# 7. <u>Inventions</u>

You assign all of your rights to any invention to the Company as follows: all inventions which you developed during your working time; all inventions which you developed using Company equipment, supplies, facilities, or trade secret information; and all inventions developed entirely on your own time if those inventions relate, at the time, to the Company's business or to actual or demonstrably anticipated research or development of the Company, or if those inventions resulted from any work

performed by you for the Company. This does not apply to an invention of yours that is protected from being assigned to the Company under California Labor Code Section 2870.

#### 8. Business Conduct

During your employment by the Company, you will not act in any manner contrary to the best interests of the Company, its subsidiary, or affiliated companies, or its employees. During your employment by the Company you will not engage in, or have any financial or other interest in, or render any service in any capacity to any competitor, customer, or supplier of the Company. During your employment by the Company you will not solicit or encourage a customer of the Company to take its business elsewhere. During your employment by the Company and forever thereafter, you will, upon demand (or upon termination of your employment), immediately return all Company property and you will not solicit or encourage any employee of the Company, or any subsidiary or affiliated Company to work elsewhere or disclose or use any "trade secret" or "confidential information". You understand that the term "trade secret" or "confidential information" means all materials, chemicals, formulae, data, drawings and techniques used, tests performed, machines operated and processes used by the Company or its subsidiaries or affiliated Companies, and includes without limitation, all other information concerning the Company, any parent, any subsidiary, any affiliate, any supplier, or any customer (including, but not limited to, information regarding the peculiarities, preferences and manner of doing business) that is not generally known to the public. You also agree that the remedy of law for your breach of this paragraph is inadequate and that the Company, in addition to any other remedy, can seek appropriate injunctive relief from an appropriate California court or arbitrator, at its election.

# 9. Company Policies

You will be subject to and will adhere to all of the Company's policies applicable to the Company's employees generally, including but not limited to, all policies relating to standards of conduct, conflicts of interest, and compliance with the Company's rules and obligations. You represent that you have no agreement with or obligations to anyone or anything that would in any way conflict with any of your obligations contained in this Agreement. Further, you will immediately notify the Company, in writing, of any other employment or work that you accept during your employment by the Company.

# 10. Termination of Agreement and Employment At Will

Your employment by the Company is at will. This means that, subject to the terms of the Key Executive Severance Agreement described in paragraph 11, your employment may be terminated at any time, with or without cause, and with or without notice by you or by the Company. Additionally, subject to the terms of the Key Executive Severance Agreement described in paragraph 11, the Company can change the terms of employment, with or without cause, and with or without notice including, but not limited to, demotion, promotion, transfer, compensation, benefits, duties, and location of work. This at-will relationship can only be changed by an agreement in writing signed by the Chief Executive Officer of the Company and approved in writing as to form by the Chief Human Resource Officer of Ducommun. Any oral statement or conduct by a supervisor or manager of the Company will not alter

your at-will employment status. Upon termination, all of the Company's and your obligations under this Agreement cease, other than your obligation to immediately return all Company property, your obligations under paragraph 7, and your obligations under paragraph 8 concerning solicitation of

Company employees and trade secrets and confidential information (all of which will forever survive the termination, breach or expiration of this Agreement), and the Company's obligations to pay any unpaid earned salary and any unpaid earned vacation pay, and to reimburse any unpaid, properly incurred business expenses.

#### 11. <u>Key Executive Severance Agreement</u>

You will be covered by a Key Executive Severance Agreement between the Company and you. The Company is currently in the process of revising its form of Key Executive Severance Agreement, which the Compensation Committee is expected to approve in February 2017, at which time the Company and you will formally enter into such Key Executive Severance Agreement. The Company's new form of Key Executive Agreement is expected to be substantially similar to its current form of Key Executive Severance Agreement, except that the payment of severance benefits following a change in control will be based on a "double trigger".

# 12. Arbitration

Your employment by the Company is conditioned on and in consideration of your signing a separate Arbitration Agreement (a copy of which is attached to this letter) and returning it to me at the same time as this letter.

# 13. Applicable Law; Savings Clause; Entire Agreement

This Agreement will be governed by the laws of the State of California applicable to employment contracts. If any of the paragraphs of this Agreement are or are held to be invalid under the laws of the State of California, this Agreement will be performed, construed, and, if necessary, enforced to the fullest extent possible to conform to the intentions of the parties as evidenced by this Agreement and by all of its paragraphs, including the invalid paragraph. Furthermore, the Company's failure to enforce any provision of this Agreement will not be construed as a waiver of that or any other provision and will not prevent the Company from later enforcing that or any other provision. This Agreement constitutes the entire agreement between the Company and you with respect to the subject matter hereof, and supersedes all prior oral and written agreements and all contemporaneous oral agreements.

# 14. Conditions

This offer is conditioned on your reporting to work on or before the date set forth in paragraph 1. If this condition is not met, the Company and you shall have no obligations under this Agreement which shall be null and void.

Your signature below will constitute your full acceptance of the terms and conditions set forth in this Agreement. Please return one executed copy of this Agreement to me no later than January 6, 2017.

Sincerely,

# DUCOMMUN INCORPORATED

By: /s/ Rose F. Rogers

Rose F. Rogers Vice President and Chief Human Resource Officer

# **ACCEPTED AND AGREED:**

By: /s/ Amy M. Paul

Amy Paul

Date: January 3, 2017

Missouri

# SUBSIDIARIES OF THE REGISTRANT

Following is a list of the subsidiaries of the Company<sup>(1)</sup>:

Name of Subsidiary	Jurisdiction of Incorporation	
CMP Display Systems, Inc.	California	
Composite Structures, LLC	Delaware	
Ducommun AeroStructures, Inc.	Delaware	
Ducommun AeroStructures Mexico, LLC	Delaware	
Ducommun AeroStructures New York, Inc.	New York	
Ducommun (England) Ltd.	England	
Ducommun LaBarge Technologies, Inc.	Arizona	
Ducommun LaBarge Technologies, Inc.	Delaware	
Ducommun Technologies (Thailand) Ltd.	Thailand	
LaBarge/STC, Inc.	Texas	

(1) As of December 31, 2016.

LaBarge Acquisition Company, Inc.

#### CONSENT OF INDEPENDENT REGISTERED PUBLIC ACCOUNTING FIRM

We hereby consent to the incorporation by reference in the Registration Statements on Form S-3 (No. 333-188630) and Form S-8 (Nos. 333-214408, 333-188460, 333-167731, 333-145008, 333-118288, and 333-72556) of Ducommun Incorporated of our report dated March 6, 2017 relating to the consolidated financial statements, consolidated financial statement schedule and the effectiveness of internal control over financial reporting, which appears in this Form 10-K.

/s/ PricewaterhouseCoopers LLP Los Angeles, California March 6, 2017

#### Certification of Principal Executive Officer Pursuant to Section 302 of the Sarbanes-Oxley Act of 2002

#### I, Stephen G. Oswald, certify that:

- 1. I have reviewed this Annual Report of Ducommun Incorporated (the "registrant") on Form 10-K for the period ended December 31, 2016;
- 2. Based on my knowledge, this report does not contain any untrue statement of a material fact or omit to state a material fact necessary to make the statements made, in light of the circumstances under which such statements were made, not misleading with respect to the period covered by this report;
- 3. Based on my knowledge, the financial statements, and other financial information included in this report, fairly present in all material respects the financial condition, results of operations and cash flows of the registrant as of, and for, the periods presented in this report;
- 4. The registrant's other certifying officer(s) and I are responsible for establishing and maintaining disclosure controls and procedures (as defined in Exchange Act Rules 13a-15(e) and 15d-15(e)) and internal control over financial reporting (as defined in Exchange Act Rules 13a-15(f), and 15d-15(f)) for the registrant and have:
  - Designed such disclosure controls and procedures, or caused such disclosure controls and procedures to be designed under our supervision, to ensure that material information relating to the registrant, including its consolidated subsidiaries, is made known to us by others within those entities, particularly during the period in which this report is being prepared;
  - b. Designed such internal control over financial reporting, or caused such internal control over financial reporting to be designed under our supervision, to provide reasonable assurance regarding the reliability of financial reporting and the preparation of financial statements for external purposes in accordance with generally accepted accounting principles;
  - c. Evaluated the effectiveness of the registrant's disclosure controls and procedures and presented in this report our conclusions about the effectiveness of the disclosure controls and procedures, as of the end of the period covered by this report based on such evaluation; and
  - d. Disclosed in this report any change in the registrant's internal control over financial reporting that occurred during the registrant's most recent fiscal quarter (the registrant's fourth fiscal quarter in the case of an annual report) that has materially affected, or is reasonably likely to materially affect, the registrant's internal control over financial reporting; and
- 5. The registrant's other certifying officer(s) and I have disclosed, based on our most recent evaluation of internal control over financial reporting, to the registrant's auditors and the audit committee of the registrant's board of directors (or persons performing the equivalent functions):
  - All significant deficiencies and material weaknesses in the design or operation of internal control over financial reporting which are reasonably likely to adversely affect the registrant's ability to record, process, summarize and report financial information; and
  - b. Any fraud, whether or not material, that involves management or other employees who have a significant role in the registrant's internal control over financial reporting.

Date: March 6, 2017 /s/ Stephen G. Oswald

Stephen G. Oswald

President and Chief Executive Officer

# Certification of Principal Financial Officer Pursuant to Section 302 of the Sarbanes-Oxley Act of 2002

#### I, Douglas L. Groves, certify that:

- 1. I have reviewed this Annual Report of Ducommun Incorporated (the "registrant") on Form 10-K for the period ended December 31, 2016;
- 2. Based on my knowledge, this report does not contain any untrue statement of a material fact or omit to state a material fact necessary to make the statements made, in light of the circumstances under which such statements were made, not misleading with respect to the period covered by this report;
- 3. Based on my knowledge, the financial statements, and other financial information included in this report, fairly present in all material respects the financial condition, results of operations and cash flows of the registrant as of, and for, the periods presented in this report;
- 4. The registrant's other certifying officer(s) and I are responsible for establishing and maintaining disclosure controls and procedures (as defined in Exchange Act Rules 13a-15(e) and 15d-15(e)) and internal control over financial reporting (as defined in Exchange Act Rules 13a-15(f) and 15d-15(f)), for the registrant and have:
  - a. Designed such disclosure controls and procedures, or caused such disclosure controls and procedures to be designed under our supervision, to ensure that material information relating to the registrant, including its consolidated subsidiaries, is made known to us by others within those entities, particularly during the period in which this report is being prepared;
  - b. Designed such internal control over financial reporting, or caused such internal control over financial reporting to be designed under our supervision, to provide reasonable assurance regarding the reliability of financial reporting and the preparation of financial statements for external purposes in accordance with generally accepted accounting principles;
  - c. Evaluated the effectiveness of the registrant's disclosure controls and procedures and presented in this report our conclusions about the effectiveness of the disclosure controls and procedures, as of the end of the period covered by this report based on such evaluation; and
  - d. Disclosed in this report any change in the registrant's internal control over financial reporting that occurred during the registrant's most recent fiscal quarter (the registrant's fourth fiscal quarter in the case of an annual report) that has materially affected, or is reasonably likely to materially affect, the registrant's internal control over financial reporting; and
- 5. The registrant's other certifying officer(s) and I have disclosed, based on our most recent evaluation of internal control over financial reporting, to the registrant's auditors and the audit committee of the registrant's board of directors (or persons performing the equivalent functions):
  - All significant deficiencies and material weaknesses in the design or operation of internal control over financial reporting which are reasonably likely to adversely affect the registrant's ability to record, process, summarize and report financial information; and
  - b. Any fraud, whether or not material, that involves management or other employees who have a significant role in the registrant's internal control over financial reporting.

Date: March 6, 2017

/s/ Douglas L. Groves

Douglas L. Groves

Vice President, Chief Financial Officer and Treasurer

# Certification Pursuant to 18 U.S.C. Section 1350, as Adopted Pursuant to Section 906 of the Sarbanes-Oxley Act of 2002

In connection with the Annual Report of Ducommun Incorporated (the "Company") on Form 10-K for the period ending December 31, 2016, as filed with the Securities and Exchange Commission on the date hereof (the "Report"), I, Stephen G. Oswald, President and Chief Executive Officer of the Company, certify pursuant to 18 U.S.C. § 1350, as adopted pursuant to § 906 of the Sarbanes-Oxley Act of 2002, that to the best of our knowledge:

- (1) The Report fully complies with the requirements of section 13(a) or 15(d) of the Securities Exchange Act of 1934; and
- (2) The information contained in the Report fairly presents, in all material respects, the financial condition and results of operations of the Company.

By: /s/ Stephen G. Oswald

Stephen G. Oswald

President and Chief Executive Officer

March 6, 2017

In connection with the Annual Report of Ducommun Incorporated (the "Company") on Form 10-K for the period ending December 31, 2016, as filed with the Securities and Exchange Commission on the date hereof (the "Report"), I, Douglas L. Groves, Vice President, Chief Financial Officer and Treasurer of the Company, certify pursuant to 18 U.S.C. § 1350, as adopted pursuant to § 906 of the Sarbanes-Oxley Act of 2002, that to the best of our knowledge:

- (1) The Report fully complies with the requirements of section 13(a) or 15(d) of the Securities Exchange Act of 1934; and
- (2) The information contained in the Report fairly presents, in all material respects, the financial condition and results of operations of the Company.

By: /s/ Douglas L. Groves

Douglas L. Groves

Vice President, Chief Financial Officer and Treasurer

March 6, 2017

The foregoing certification is accompanying the Form 10-K solely pursuant to Section 906 of the Sarbanes-Oxley Act of 2002, and is not being filed as part of the Form 10-K or as a separate disclosure document.